

DISCUSSION PAPER SERIES

IZA DP No. 15236

Dynamic Heterogeneous Distribution Regression Panel Models, with an Application to Labor Income Processes

Iván Fernández-Val Wayne Yuan Gao Yuan Liao Francis Vella

APRIL 2022



DISCUSSION PAPER SERIES

IZA DP No. 15236

Dynamic Heterogeneous Distribution Regression Panel Models, with an Application to Labor Income Processes

Iván Fernández-Val

Boston University

Wayne Yuan Gao

University of Pennsylvania

Yuan Liao

Rutgers University

Francis Vella

Georgetown University and IZA

APRIL 2022

Any opinions expressed in this paper are those of the author(s) and not those of IZA. Research published in this series may include views on policy, but IZA takes no institutional policy positions. The IZA research network is committed to the IZA Guiding Principles of Research Integrity.

The IZA Institute of Labor Economics is an independent economic research institute that conducts research in labor economics and offers evidence-based policy advice on labor market issues. Supported by the Deutsche Post Foundation, IZA runs the world's largest network of economists, whose research aims to provide answers to the global labor market challenges of our time. Our key objective is to build bridges between academic research, policymakers and society.

IZA Discussion Papers often represent preliminary work and are circulated to encourage discussion. Citation of such a paper should account for its provisional character. A revised version may be available directly from the author.

ISSN: 2365-9793

IZA DP No. 15236 APRIL 2022

ABSTRACT

Dynamic Heterogeneous Distribution Regression Panel Models, with an Application to Labor Income Processes*

We consider estimation of a dynamic distribution regression panel data model with heterogeneous coefficients across units. The objects of interest are functionals of these coefficients including linear projections on unit level covariates. We also consider predicted actual and stationary distributions of the outcome variable. We investigate how changes in initial conditions or covariate values affect these objects. Coefficients and their functionals are estimated via fixed effect methods, which are debiased to deal with the incidental parameter problem. We propose a cross-sectional bootstrap method for uniformly valid inference on function-valued objects. This avoids coefficient re-estimation and is shown to be consistent for a large class of data generating processes. We employ PSID annual labor income data to illustrate various important empirical issues we can address. We first predict the impact of a reduction in income on future income via hypothetical tax policies. Second, we examine the impact on the distribution of labor income from increasing the education level of a chosen group of workers. Finally, we demonstrate the existence of heterogeneity in income mobility, which leads to substantial variation in individuals' incidences to be trapped in poverty. We also provide simulation evidence confirming that our procedures work well..

JEL Classification: C10, J30

Keywords: distribution regression, individual heterogeneity, panel

data, uniform inference, labor income dynamics, incidental

parameter problem, poverty traps

Corresponding author:

Francis Vella Economics Department Georgetown University 37th and O Streets, NW Washington, DC 20057 USA

E-mail: fgv@georgetown.edu

^{*} We thank Manuel Arellano, Dmitry Arkhangelsky, Stephane Bonhomme, Kirill Evdokimov, Matt Hong, Koen Jochmans, Hiro Kaido, Roger Koenker, Dennis Kristensen, Robert Moffitt, Pierre Perron, Zhongjun Qu, Enrique Sentana, Allan Timmermann, Xi Wang, and seminar participants at 2021 IESR Microeconometrics Workshop, 2022 Econometric Society North America Winter Meeting, BU, Cemfi, Tsinghua, UPF and York for comments.

1. Introduction

Empirical studies increasingly feature analyses of data comprising repeated observations on the same or similar units. While the most common example is panel data, many of its attractive features are found in other data structures, such as network and spatial data. From an econometric perspective, the availability of panel data naturally accommodates a treatment of time invariant unit-specific heterogeneity (see, for example, Mundlak 1978) and also provides internal instruments in the presence of time varying endogeneity (see, for example, Hausman and Taylor 1981, Arellano and Bond 1991). It also facilitates the estimation of dynamic relationships within unit, or contemporaneous relationships between units. However, a feature of the panel data literature is its limited treatment of parameter heterogeneity. Although the random coefficient panel model allows heterogeneous coefficients between units, and some recent developments that we discuss below incorporate heterogeneous coefficients within units, there are relatively few studies that incorporate heterogeneous coefficients both between and within units.¹

We consider panel models with coefficient heterogeneity between and within units, using a dynamic distribution regression model with heterogeneous coefficients. This model captures within unit heterogeneous relationships between outcome and covariates through function-valued coefficients, and between unit heterogeneity by allowing the coefficients to vary across units in an unrestricted fashion. The objects of interest are functionals of the coefficients including linear projections on individual covariates and predicted distributions. We also consider the impact on these objects from manipulating the values of the initial conditions of the outcome or the covariates. We consider both one-period-ahead and stationary counterfactual distributions to measure the short and long term effects of these changes.

Our proposed estimator employs fixed effect methods, which allow an unrestricted relationship between the unobserved unit-specific heterogeneity, the covariates, and the initial conditions. Estimation and inference consists of four steps. First, we estimate unit-specific coefficients by distribution regression exploiting the time series dimension of the panel. Second, we estimate the functionals of interest using the plug-in method. It is necessary to debias the resulting estimates to account for the incidental parameter problem (Neyman and Scott, 1948). Third, we construct plug-in estimators of quantiles and quantile effects of the counterfactual distributions. Fourth,

¹Exceptions include Chetverikov et al. (2016), Okui and Yanagi (2019), Zhang et al. (2019) and Chen (2021), which are discussed in the literature review.

we perform inference using a cross-sectional bootstrap method which resamples with replacement the estimated coefficients of the units and avoids the computationally expensive first-step estimation. We show how to construct confidence bands and test hypotheses for the quantiles and quantile effects, which are uniformly valid over a prespecified region of quantile indexes.

We derive novel inferential theory of wider interest for estimating functionals. The novelty lies in the unknown degree of heterogeneity that may affect both the rate of convergence and the asymptotic distribution, making them unknown and continuously varying across different assumptions on the heterogeneity. We identify an important problem with traditional analytical plug-in methods in performing inference in models with heterogeneous coefficients. We show these methods are very sensitive to the degree of heterogeneity as measured by the variance of the coefficients unexplained by the covariates. Formally, we establish that analytical methods break down in data generating processes where there is coefficient homogeneity or, more broadly, when the degree of heterogeneity is sufficiently small relative to the sample size. Both the rate of convergence and the asymptotic distribution of the estimated quantities are unknown and may vary depending on the unknown degree of heterogeneity. However, we prove that a simple cross-sectional bootstrap method is uniformly valid for a large class of data generating processes including the case of homogeneous coefficients.

Our methodology is applicable to a wide range of settings and we employ it to examine labor income dynamics. This is an important research area with a large literature, starting with Champernowne (1953), Hart (1976), Shorrocks (1976) and Lillard and Willis (1978), but now also including a long list of papers featuring econometric innovations. We apply our model to the Panel Study of Income Dynamics (PSID) data to perform experiments corresponding to various counterfactual analyses which cannot be conducted via existing methodologies. First, we consider how a reduction in annual income in a given year, implemented via a flat or progressive tax, affects future annual labor income. We find that the predicted effect on the crosssectional distribution of labor income after one period varies substantially after we account for heterogeneity in the level and persistence of income. Interestingly, our model predicts significantly smaller effects than do models that impose homogeneous effects. Second, we consider a hypothetical scenario that assigns 12 years of schooling to those individuals who have not completed high school. We find important short and long run distributional effects as it increases the incomes of those in the lower tails of the one-period ahead and stationary labor income distributions. However, it has little effect on their upper tails. This exercise, which cannot be analyzed using traditional homogeneous autoregressive models, illustrates the importance of individual characteristics in earnings dynamics. We also investigate a number of issues related to heterogeneity that have implications for poverty and income inequality. We uncover substantial cross-sectional heterogeneity in the level and persistence of annual labor income and identify the responsible individual characteristics. We show that this heterogeneity has implications for an individual's tendency to remain below or above specific quantiles of the income distribution.

1.1. Relationship with existing literature. The literature examining labor income processes has typically focused on allocating the total error variances into transitory and permanent components. A summary is provided in Moffitt and Zhang (2018) and two important recent innovations are Arellano et al. (2017) and Hu et al. (2019). The first examined nonlinear persistence in the permanent component and how it varies over the earnings distribution. The second allowed for a flexible representation of the distributions of both components. Our approach is not intended to supersede these methodologies. Rather, we examine earnings dynamics to illustrate how we can complement these earlier studies. However, the approach most similar to ours is Arellano et al. (2017). While that paper also focused on the impact of earnings on consumption, an important feature is the treatment of the persistence in the earnings process. They considered a dynamic earnings process with nonlinear persistence that can vary by location in the earnings distribution. While our approach does not nest the models above, it does incorporate a generalized linear process which not only varies by location in the earnings distribution but also across workers. This cannot be accommodated by existing approaches. Moreover, we allow persistence to be a function of both observed and unobserved individual characteristics. Our analysis of income mobility and persistence relies on a representation of the model as a discrete Markov chain when labor income is treated as discrete. Champernowne (1953) and Shorrocks (1976) previously used Markov chain representations of the labor income process to analyze the same issue. We allow unrestricted heterogeneity across workers by estimating a separate Markov chain for each worker.² Finally, Hirano (2002) and Gu and Koenker (2017) estimated autoregressive labor income processes using flexible semiparametric Bayesian methods.

²Lillard and Willis (1978) considered an alternative method to separate permanent and transitory income and incorporate worker heterogeneity using a parametric linear panel model.

The model we consider differs from the traditional random coefficients model of Swamy (1970), Hsiao and Pesaran (2008), Arellano and Bonhomme (2012), Fernández-Val and Lee (2013) and Su et al. (2016), among others, as we allow for heterogeneous coefficients both between and within units. It is more flexible than existing distribution and quantile regression models with fixed effects that allow the intercepts to vary across units but restrict the slopes to be homogeneous. See, for example, Koenker (2004), Galvao (2011), Galvao and Kato (2016), Kato et al. (2012), Arellano and Weidner (2017), and Chernozhukov et al. (2018a). Chetverikov et al. (2016), Okui and Yanagi (2019), Zhang et al. (2019) and Chen (2021) are the closest papers to ours. Okui and Yanagi (2019) provided methods to estimate distributions of heterogeneous moments such as means, autocovariances and autocorrelations. The model and objects considered there are very different from ours. Zhang et al. (2019) proposed a quantile regression grouped panel data model with heterogeneous coefficients, but where the distribution of the coefficients is restricted to have finite support. Chetverikov et al. (2016) and Chen (2021) develop models similar to ours. They targeted projections of the model coefficients as the objects of interest, but, unlike here, did not consider counterfactual distributions. Chetverikov et al. (2016), Zhang et al. (2019) and Chen (2021) focused on models with strictly exogenous covariates, which rule out dynamic models that include lagged outcomes as covariates. Moreover, their methodology is also based on quantile regression. regression has several appealing features in our setting including: (i) It deals with continuous, discrete and mixed outcomes without modification, and (ii) it yields simple analytical forms for the functionals of interest. In this sense, we extend the use of the distribution regression of Foresi and Peracchi (1995) and Chernozhukov et al. (2013) to panel models with random coefficients.

Bias correction methods based on large-T asymptotic approximations for fixed effects estimators of dynamic and nonlinear panel models were studied in Nickell (1981), Phillips and Moon (1999), Hahn and Newey (2004), Fernández-Val (2009), Hahn and Kuersteiner (2011), Dhaene and Jochmans (2015), and Fernández-Val and Weidner (2016), among others. We refer the readers to Arellano and Hahn (2007) and Fernández-Val and Weidner (2018) for recent reviews. We extend these debiasing methods to functionals of the coefficients such as projections and counterfactual distributions. The cross-sectional bootstrap was previously used for panel data as a resampling scheme that preserves the dependence in the time series dimension, e.g.,

Kapetanios (2008), Kaffo (2014), and Gonçalves and Kaffo (2015). We demonstrate that it also has robustness properties in models with heterogeneous coefficients.

1.2. **Outline.** The rest of the paper is organized as follows. Section 2 presents the model and objects of interest. Section 3 discusses estimation and inference including an issue with standard inference on models with heterogeneous coefficients, which is solved with the use of a cross-sectional bootstrap scheme. We present the empirical application in Section 4. Section 5 establishes asymptotic theory for our estimation and inference methods. Section 6 reports simulation evidences. Proofs and additional results are gathered in the Appendix.

2. The model and objects of interest

2.1. The model. We observe a panel data set $\{(y_{it}, \boldsymbol{x}_{it}) : 1 \leq i \leq N, 1 \leq t \leq T\}$, where i typically indexes observational units and t time periods. The scalar variable y_{it} represents the outcome or response of interest, which can be continuous, discrete or mixed; and \boldsymbol{x}_{it} is a d_x -vector of covariates, which includes a constant, lagged outcome values, and other predetermined covariates denoted by \boldsymbol{v}_{it} , that is

$$\mathbf{x}_{it} = (1, y_{i(t-1)}, ..., y_{i(t-L)}, \mathbf{v}'_{it})'.$$

Let \mathcal{F}_{it} be a filtration over t that includes \boldsymbol{x}_{it} and any time invariant variable for unit i. We model the distribution of y_{it} conditional on \mathcal{F}_{it} as, for any $y \in \mathbb{R}$,

$$\Pr(y_{it} \le y \mid \mathcal{F}_{it}) = \Lambda(-\boldsymbol{x}'_{it}\boldsymbol{\beta}_i(y)), \quad 1 \le t \le T, \quad 1 \le i \le N,$$
(2.1)

where $\Lambda : \mathbb{R} \mapsto [0,1]$ is a known, strictly increasing link function³ (e.g., the standard normal or logistic distribution CDF), and $y \mapsto -x'_{it}\beta_i(y)$ is increasing almost surely (a.s). The model is a distribution regression model for panel data with heterogeneous coefficients. We allow the coefficient vector $\beta_i(y)$ to vary both between i and within i over y. For example, in the empirical application, the intercept is a fixed effect that measures the level of the distribution, whereas the coefficient of lagged labor income measures persistence. Both level and persistence coefficients are heterogeneous between and within workers. The model also embodies a Markov-type condition for each individual as only the first L lags of the outcome and contemporaneous values of the other covariates determine the conditional distribution of y_{it} . It also imposes an index restriction on the effect of \mathbf{x}_{it} . This restriction can be considered mild as

³We could allow Λ to vary across i and y, but we do not pursue those extensions here. One could also allow Λ to be unknown via the use of semiparametric methods.

⁴Lagged values of the covariates can be included in v_{it} .

the coefficient $\beta_i(y)$ varies with i and y, and can be further weakened by replacing \mathbf{x}_{it} by $T(\mathbf{x}_{it})$, where T is a vector of transformations of \mathbf{x}_{it} . Our theory would still apply provided that T is known and has a fixed dimension.

The heterogeneous distribution regression (HDR) model in (2.1) encompasses other commonly used models. For example, the homogeneous location-shift model

$$y_{it} = \boldsymbol{x}'_{it}\boldsymbol{\beta} + \sigma \varepsilon_{it}, \quad \varepsilon_{it} \mid \mathcal{F}_{it} \sim \Lambda,$$

is a special case of HDR with $\beta_i(y) = (\beta - e_1 y)/\sigma$, where e_1 is a unitary d_x -vector with a one in the first position. This model imposes that all components of $\beta_i(y)$ are homogeneous across i and only the intercept can vary across y. Another important case is the homogeneous location-shift model with fixed effects

$$y_{it} = \mathbf{x}'_{it}\boldsymbol{\beta} + \alpha_i + \sigma \varepsilon_{it}, \quad \varepsilon_{it} \mid \mathcal{F}_{it} \sim \Lambda.$$

This is a special case of HDR with $\beta_i(y) = [\beta - e_1(y + \alpha_i)]/\sigma$. It is more flexible than the location-shift model as the intercept is heterogeneous across i, but it imposes strong homogeneity restrictions compared to HDR. The cross-sectional version of the distribution regression model of Foresi and Peracchi (1995) and Chernozhukov et al. (2013) imposes the restriction $\beta_i(y) = \beta(y)$, which allows for heterogeneity within the distribution but not between units. We refer to this as the homogeneous DR model. The panel distribution regression model of Chernozhukov et al. (2018a) imposes $\beta_i(y) = \beta(y) + e_1\alpha_i(y)$, which allows for heterogeneity in the intercept across i, but restricts the slopes to be homogeneous between units.

When y_{it} is continuous, the HDR has the following representation as an implicit nonseparable model by the probability integral transform

$$-\boldsymbol{x}_{it}'\boldsymbol{\beta}_{i}(y_{it}) = \varepsilon_{it}, \ \varepsilon_{it} \mid \mathcal{F}_{it} \sim \Lambda.$$

The rank of the error ε_{it} , $\Lambda(\varepsilon_{it})$, can be interpreted as the unobserved ranking of the observation y_{it} in the conditional distribution. The previous representation reduces to the homogeneous location-shift models described above by imposing suitable restrictions on $\beta_i(y)$.

- 2.2. **Objects of interest.** We are interested in the following types of objects.
- 2.2.1. Projections of $\boldsymbol{\beta}_i(y)$ on Covariates. Let $\boldsymbol{w}_i, \boldsymbol{z}_i \in \mathcal{F}_{i1}$ denote time invariant covariates such that $\dim(\boldsymbol{w}_i) \geq \dim(\boldsymbol{z}_i)$ and $\mathbb{E}(\boldsymbol{w}_i \boldsymbol{z}_i')$ have full column rank. Consider

the instrumental variable projection of $\beta_i(y)$ on z_i :

$$\boldsymbol{\beta}_i(y) = \boldsymbol{\theta}(y)\boldsymbol{z}_i + \boldsymbol{\gamma}_i(y), \quad \mathbb{E}(\boldsymbol{\gamma}_i(y) \mid \boldsymbol{w}_i) = 0,$$
 (2.2)

which covers the standard linear projection by setting $\mathbf{w}_i = \mathbf{z}_i$. This object is useful for exploring which covariates are associated with the heterogeneity in $\boldsymbol{\beta}_i(y)$ across i, where we allow these associations to vary within the distribution as indexed by y. For example, in the empirical application, we explore whether initial income, education, race and year of birth are associated with differences in the level and persistence of labor income at different locations of the income distribution.

2.2.2. Cross-sectional Distributions.

Actual and predicted distributions: By iterating expectations, the cross-sectional distribution of the observed outcome at time t can be written in terms of the model coefficients as

$$F_t(y) := \mathbb{E}_t \mathbb{1}\{y_{it} \le y\} = \mathbb{E}_t \mathbb{E}(\mathbb{1}\{y_{it} \le y\} \mid \mathcal{F}_{it}) = \mathbb{E}_t \Lambda(-\boldsymbol{x}'_{it}\boldsymbol{\beta}_i(y)), \tag{2.3}$$

where the expectation \mathbb{E}_t is taken with respect to the joint cross-sectional distribution of the variables in \mathcal{F}_{it} at time t.

This representation serves several purposes. First, it is the basis for a specification test of the model where an estimator of (2.3) is compared with the cross-sectional empirical distribution of y_{it} . Second, in pure dynamic models where x_{it} only includes lagged values of y_{it} , we can construct one-period-ahead predicted distributions by setting t = T + 1. These distributions are useful for forecasting. Third, we can analyze dynamics of the distribution of y_{it} over time. In the empirical application, for example, we analyze labor income mobility and the persistence of poverty traps. Fourth, we can consider the impact of interventions by comparing the counterfactual distribution after some intervention with the actual distribution.

Counterfactual distributions: From (2.3), we can construct counterfactual distributions by manipulating the covariates x_{it} and/or the coefficients $\beta_i(y)$, that is

$$G_t(y) = \mathbb{E}_t \Lambda(-h_{it}(\boldsymbol{x}_{it})' \boldsymbol{\beta}_i^g(y)), \qquad (2.4)$$

where h_{it} is a possibly data dependent transformation, and

$$\boldsymbol{\beta}_i^g(y) = \boldsymbol{\theta}(y)g(\boldsymbol{z}_i) + \boldsymbol{\gamma}_i(y) = \boldsymbol{\beta}_i(y) + \boldsymbol{\theta}(y)[g(\boldsymbol{z}_i) - \boldsymbol{z}_i],$$

for a known transformation g of the time invariant covariates z_i .

We provide examples of h_{it} and g in the context of the empirical application. Starting with h_{it} , we can study the effect of a proportional reduction of labor income in the previous year using the transformation

$$h_{it}(\mathbf{x}_{it}) = (1, y_{i(t-1)} + \log(1 - \kappa))',$$
 (2.5)

where $y_{i(t-1)}$ is measured in logarithmic scale and κ is the tax rate. This can be interpreted as a proportional or flat tax. Another example where the transformation h_{it} is data dependent is a progressive reduction of labor income in the previous year depending on the ranking in the distribution. This could be implemented as

$$h_{it}(\boldsymbol{x}_{it}) = \left(1, y_{i(t-1)} + \log(1 - \frac{\kappa_{it}}{2})\right)', \quad \kappa_{it} = \mathbb{E}_t(1\{y_{i(t-1)} \le y\})\big|_{y=y_{i(t-1)}}, \quad (2.6)$$

which can be interpreted as a progressive tax where the tax rate is half of the ranking of the worker in the distribution. These tax exercises are interesting as we can evaluate their impact on future labor income operating through the inherent dynamics.

Turning to g, we can consider a hypothetical scenario at time t that increases the number of years of schooling to 12 for those workers with less than 12 years of schooling. If $\mathbf{z}_i = (z_{1i}, \mathbf{z}'_{-1,i})'$, where z_{1i} is the observed years of schooling of worker i and $\mathbf{z}_{-1,i}$ includes the remaining components of \mathbf{z}_i . This counterfactual scenario can be implemented via the transformation

$$g(z_i) = (\max(z_{1i}, 12), z_{-1,i}).$$
 (2.7)

 $G_t(y)$ would then represent the counterfactual distribution at t. Another example is

$$g(\boldsymbol{z}_i) = (z_{1i} + 1, \boldsymbol{z}_{-1,i}),$$

which corresponds to an additional year of schooling for all workers.

2.3. Stationary Distributions: Assume that the process $\{y_{i1}, \ldots, y_{iT}\}$ is ergodic for each i, y_{it} is discrete with support $\mathcal{Y}_i = \{y_i^1 < \cdots < y_i^K\}$, which might be different for each unit, and the only covariate is the first lag of the outcome, i.e. $\boldsymbol{x}_{it} = (1, y_{i(t-1)})'$. The conditional distribution can now be represented by a time-homogeneous K-state Markov chain and the stationary distribution can be characterized from the transition matrix of the Markov chain. The method can be extended to include more lags of the outcome at the cost of more cumbersome notation.

For each i, let P_i be the $K \times K$ transition matrix. The typical element of this matrix can be expressed as the following functional of the model:

$$P_{i,jk} = \Pr(y_{it} = y_i^j \mid y_{i(t-1)} = y_i^k, \mathcal{F}_{it}) = \Lambda\left(-\boldsymbol{x}_i^{k'}\boldsymbol{\beta}_i(y_i^j)\right) - 1(j > 1)\Lambda\left(-\boldsymbol{x}_i^{k'}\boldsymbol{\beta}_i(y_i^{j-1})\right),$$
(2.8)

where $\boldsymbol{x}_i^k = (1, y_i^k)'$. By standard theory for Markov Chains, see, e.g., (Hamilton, 2020, p. 684), the ergodic probabilities $\boldsymbol{\pi}_i = (\pi_{i1}, \dots, \pi_{iK})$ are

$$oldsymbol{\pi}_i = (oldsymbol{A}_i'oldsymbol{A}_i)^{-1}oldsymbol{A}_i'oldsymbol{e}_{K+1}, \quad oldsymbol{A}_i = \left(egin{array}{c} oldsymbol{I}_K - oldsymbol{P}_i \ 1' \end{array}
ight),$$

where I_K is the identity matrix of size K, $\mathbf{1}$ is a K-vector of ones, and e_{K+1} is the (K+1)th column of I_{K+1} . The cross-sectional stationary actual distribution is now

$$F_{\infty}(y) = \mathbb{E}[F_{i,\infty}(y)], \quad F_{i,\infty}(y) = \sum_{k:y_i^k \le y} \pi_{ik},$$

where $F_{i,\infty}$ is a step function with steps at the elements of \mathcal{Y}_i .

Stationary counterfactual distributions can be formed by replacing $\beta_i(y_i^j)$ by $\beta_i^g(y_i^j)$ in (2.8). That is

$$P_{i,jk}^g = \Lambda\left(-\boldsymbol{x}_i^{k'}\boldsymbol{\beta}_i^g(y_i^j)\right) - 1(j>1)\Lambda\left(-\boldsymbol{x}_i^{k'}\boldsymbol{\beta}_i^g(y_i^{j-1})\right).$$

We denote the resulting cross-sectional stationary distribution as G_{∞} . We do not consider transformations h_{it} as they would produce the stationary distribution F_{∞} . Note that changes in $y_{i(t-1)}$ do not affect the stationary distribution by the ergodicity assumption.

2.3.1. Quantile effects. We consider quantiles of the actual and counterfactual cross-sectional distributions, and define quantile effects as the difference between them. Given a univariate distribution F, the quantile (left-inverse) operator is

$$\phi(F,\tau) := \inf\{y \in \mathbb{R} : F(y) \ge \tau\}, \quad \tau \in [0,1].$$

We apply this operator to the cross-sectional distributions defined above to obtain the quantile effects of interest as

$$\mathsf{QE}_t(\tau) := \phi(G_t, \tau) - \phi(F_t, \tau), \quad \mathsf{QE}_\infty(\tau) := \phi(G_\infty, \tau) - \phi(F_\infty, \tau), \quad \tau \in [0, 1].$$

These quantile effects measure the short and long term impacts of the hypothetical policies at different parts of the outcome distribution. They are unconditional or marginal as they are based on comparisons between counterfactual and actual marginal distributions.

3. Estimation and Inference Methods

3.1. Estimators. We employ a three-stage estimation procedure where the first step obtains the model coefficients, the second constructs their functionals, and the third calculates quantile effects. The coefficients are estimated by HDR applied separately to the time series dimension of each unit, with debiasing to address the incidental parameter problem. The functionals of the coefficients are estimated using the plugin method. The estimators of the distributions are debiased. The estimators of the projection coefficients do not need to be debiased as these projections are linear functionals of the model coefficients. The quantile effects are estimated by applying the generalized inverse operator of Chernozhukov et al. (2010).

3.1.1. First stage: Model coefficients. We start by obtaining the DR estimator of $\beta_i(y)$, that is

$$\widetilde{\boldsymbol{\beta}}_{i}(y) = \arg\max_{\beta \in \mathbb{R}^{d_x}} Q_{y,i}(\beta), \quad y \in \mathcal{Y}_{i}, \quad i = 1, ..., N,$$

where

$$Q_{y,i}(\beta) = \sum_{t=1}^{T} 1\{y_{it} \le y\} \Lambda(-\boldsymbol{x}'_{it}\beta) + \sum_{t=1}^{T} 1\{y_{it} > y\} [1 - \Lambda(-\boldsymbol{x}'_{it}\beta)],$$

and \mathcal{Y}_i is the set of observed values of the outcome for unit i, i.e. $\mathcal{Y}_i = \{y_{i1}, \dots, y_{iT}\}$. If Λ is the standard normal or logistic link, these are logit or probit estimators that can be computed using standard software. We then obtain $\widetilde{\boldsymbol{\beta}}_i(y)$ for other values of y noting that $y \mapsto \widetilde{\boldsymbol{\beta}}_i(y)$ is a vector of step functions with steps at the elements of \mathcal{Y}_i .

Two complications arise: $\widetilde{\boldsymbol{\beta}}_i(y)$ is well-defined only if $y \in [\underline{y}_i, \overline{y}_i)$, where $\underline{y}_i = \min_{1 \leq t \leq T} y_{it}$ and $\overline{y}_i = \max_{1 \leq t \leq T} y_{it}$, and, when $\widetilde{\boldsymbol{\beta}}_i(y)$ is well-defined, it has bias of order $O(T^{-1})$. Let $N_0(y)$ be the number of indexes i for which $y < \underline{y}_i$, $N_1(y)$ be the number of indexes i for which $y \geq \overline{y}_i$, and $N_{01}(y) = N - N_0(y) - N_1(y)$, that is the number of indexes i for which $\widetilde{\boldsymbol{\beta}}_i(y)$ exists. Without loss of generality we rearrange the index i such that that $\widetilde{\boldsymbol{\beta}}_i(y)$ exists for all $i = 1, \ldots, N_{01}(y)$. We show below how to adjust the plug-in estimators of the functionals to incorporate the units $i > N_{01}(y)$.

Due to the incidental parameter bias, we should debias $\tilde{\boldsymbol{\beta}}_i(y)$ when T is of moderate size relative to N. Plug-in estimators of nonlinear functionals based on debiased estimators are easier to debias than those based on the initial estimators. We debias $\tilde{\boldsymbol{\beta}}_i(y)$ using analytical methods. That is

$$\widehat{\boldsymbol{\beta}}_{i}(y) = \widetilde{\boldsymbol{\beta}}_{i}(y) - \frac{\widehat{B}_{i,T}(y)}{T}, \quad i = 1, \dots, N_{01}(y), \tag{3.1}$$

where $\widehat{B}_{i,T}(y)$ is a consistent estimator of the bias of $\widetilde{\beta}_i(y)$ of order $O(T^{-1})$. The specific expressions of the bias and its estimator are presented in the Appendix, where we also consider alternative debiasing methods based on Jackknife (Dhaene and Jochmans, 2015). While our theory applies to both analytical and Jackknife methods, we focus on analytical methods because they have less demanding data requirements and perform better in our numerical simulations.

3.1.2. Second stage: Functionals. We provide estimators for all the functionals of interest. Denote the second derivative of the link function by $\ddot{\Lambda}$.

Projections of Coefficients. A plug-in estimator of $\theta(y)$ corresponds to applying two-stage least squares to (2.2) replacing $\beta_i(y)$ by $\widehat{\beta}_i(y)$. This yields,

$$\widehat{\boldsymbol{\theta}}(y) = \sum_{i=1}^{N_{01}(y)} \widehat{\boldsymbol{\beta}}_i(y) \widehat{\boldsymbol{z}}_i(y)' \left(\sum_{i=1}^{N_{01}(y)} \widehat{\boldsymbol{z}}_i(y) \widehat{\boldsymbol{z}}_i(y)' \right)^{-1}, \tag{3.2}$$

where

$$\widehat{oldsymbol{z}}_i(y) := \sum_{j=1}^{N_{01}(y)} z_j oldsymbol{w}_j' \left(\sum_{j=1}^{N_{01}(y)} oldsymbol{w}_j oldsymbol{w}_j'
ight)^{-1} oldsymbol{w}_i.$$

When $w_i = z_i$, the estimator simplifies to the OLS estimator with $\hat{z}_i(y) = z_i$.

Actual and Counterfactual Distributions. The plug-in estimators of the actual and counterfactual distributions are

$$\widehat{F}_{t}(y) = \frac{1}{N} \sum_{i=1}^{N_{01}(y)} \Lambda(-\mathbf{x}'_{it}\widehat{\boldsymbol{\beta}}_{i}(y)) + \frac{N_{1}(y)}{N} - \frac{\widehat{B}(y)}{T},
\widehat{G}_{t}(y) = \frac{1}{N} \sum_{i=1}^{N_{01}(y)} \Lambda(-h(\mathbf{x}_{it})'\widehat{\boldsymbol{\beta}}_{i}^{g}(y)) + \frac{N_{1}(y)}{N} - \frac{\widehat{B}_{G}(y)}{T},$$
(3.3)

where

$$\begin{split} \widehat{\boldsymbol{\beta}}_{i}^{g}(y) &= \widehat{\boldsymbol{\beta}}_{i}(y) + \widehat{\boldsymbol{\theta}}(y)[g(\boldsymbol{z}_{i}) - \boldsymbol{z}_{i}], \\ \widehat{\boldsymbol{B}}(y) &= \frac{1}{2} \frac{1}{N} \sum_{i=1}^{N_{01}(y)} \operatorname{tr} \left(\ddot{\boldsymbol{\Lambda}}(-\boldsymbol{x}_{it}' \widehat{\boldsymbol{\beta}}_{i}(y)) \boldsymbol{x}_{it} \boldsymbol{x}_{it}' \widehat{\boldsymbol{\Sigma}}_{i}(y)^{-1} \right) \\ \widehat{\boldsymbol{B}}_{G}(y) &= \frac{1}{2} \frac{1}{N} \sum_{i=1}^{N_{01}(y)} \operatorname{tr} \left(\ddot{\boldsymbol{\Lambda}}(-h(\boldsymbol{x}_{it})' \widehat{\boldsymbol{\beta}}_{i}^{g}(y)) h(\boldsymbol{x}_{it}) h(\boldsymbol{x}_{it})' \widehat{\boldsymbol{\Sigma}}_{i}(y)^{-1} \right). \end{split}$$

Here $\widehat{B}(y)$ and $\widehat{B}_G(y)$ are estimators of the first-order bias coming from the nonlinearity of F_t and G_t as a functional of $\beta(y)$, and $\widehat{\Sigma}_i(y)^{-1}$ is an estimator of

the asymptotic variance-covariance matrix of $\sqrt{T}(\widetilde{\boldsymbol{\beta}}_i(y) - \boldsymbol{\beta}_i(y))$. For units for which $\widehat{\boldsymbol{\beta}}_i(y)$ is not well-defined we set $\Lambda(-\boldsymbol{x}'_{it}\boldsymbol{\beta}_i(y)) = \Lambda(-h(\boldsymbol{x}_{it})'\boldsymbol{\beta}_i^g(y)) = 1$ if $y < \underline{y}_i$ and $\Lambda(-\boldsymbol{x}'_{it}\boldsymbol{\beta}_i(y)) = \Lambda(-h(\boldsymbol{x}_{it})'\boldsymbol{\beta}_i^g(y)) = 0$ if $y \geq \overline{y}_i$.

Stationary Distributions. We start from a preliminary plug-in estimator of P_i by the empirical transition matrix, which we modify to enforce that all the entries are non-negative and the rows add to one. More precisely, we define the $K \times K$ matrix \widehat{Q}_i with typical element

$$\widehat{Q}_{i,jk} = 1(j = K) + 1(j < K)\Lambda\left(-\boldsymbol{x}_i^{k'}\widehat{\beta}_i(y_i^j)\right). \tag{3.4}$$

For each row of \widehat{Q}_i , we sort (rearrange) the elements in increasing order to form the matrix $\check{\boldsymbol{Q}}_i$ with typical element $\check{Q}_{i,jk}$. We then construct the empirical transition matrix $\widehat{\boldsymbol{P}}_i$ with typical element

$$\hat{P}_{i,jk} = \check{Q}_{i,jk} - 1(j > 1)\check{Q}_{i,(j-1)k}.$$

The empirical ergodic probabilities $\widehat{\boldsymbol{\pi}}_i = (\widehat{\pi}_{i1}, \dots, \widehat{\pi}_{iK})$ are now

$$\widehat{\boldsymbol{\pi}}_i = (\widehat{\boldsymbol{A}}_i'\widehat{\boldsymbol{A}}_i)^{-1}\widehat{\boldsymbol{A}}_i'\boldsymbol{e}_{K+1} - \frac{1}{T}\widehat{B}_{\boldsymbol{\pi}_i}, \quad \widehat{\boldsymbol{A}}_i = \begin{pmatrix} \boldsymbol{I}_K - \widehat{\boldsymbol{P}}_i \\ \boldsymbol{1}' \end{pmatrix},$$

where \widehat{B}_{π_i} is an estimator of the bias coming from the nonlinearity of π_i as a functional of $(\beta_i(y_i^1), \dots, \beta_i(y_i^K))$. We give the expression of \widehat{B}_{π_i} in the Appendix.

The estimator of the stationary distribution is

$$\widehat{F}_{\infty}(y) = \frac{1}{N} \sum_{i=1}^{N} \widehat{F}_{i,\infty}(y), \quad \widehat{F}_{i,\infty}(y) = \sum_{k: y_i^k \le y} \widehat{\pi}_{ik}.$$

Estimators of stationary counterfactual distributions can be formed by replacing $\widehat{\beta}_i(y_i^j)$ by $\widehat{\beta}_i^g(y_i^j)$ and modifying the bias estimator, \widehat{B}_{π_i} , in (3.3). The modified expression of the estimator of the bias is given in the Appendix. The resulting estimator of G_{∞} is denoted by \widehat{G}_{∞} .

3.1.3. Third stage: Quantile effects. The estimators of the short and long term quantile effects are:

$$\widehat{\mathsf{QE}}_t(\tau) = \widetilde{\phi}(\widehat{G}_t, \tau) - \widetilde{\phi}(\widehat{F}_t, \tau), \quad \widehat{\mathsf{QE}}_{\infty}(\tau) = \widetilde{\phi}(\widehat{G}_{\infty}, \tau) - \widetilde{\phi}(\widehat{F}_{\infty}, \tau), \tag{3.5}$$

where $\widetilde{\phi}$ is the generalized inverse or rearrangement operator

$$\widetilde{\phi}(F,\tau) = \int_0^\infty 1\{F(y) \le \tau\} dy - \int_{-\infty}^0 1\{F(y) \ge \tau\} dy.$$

which monotonizes $y \mapsto F(y)$ before applying the inverse operator.

- 3.2. **Inference.** To begin we highlight an important problem with standard analytical plug-in methods where the heterogeneous coefficients are estimated via fixed effect approaches. We show that these methods are not uniformly valid with respect to the degree of heterogeneity as measured by the variance of the coefficients. We propose a cross-sectional bootstrap scheme that has good computational properties and prove its uniform validity over a large class of data generating processes in Section 5.4.1.
- 3.2.1. *Inference problem*. While the inference problem affects all the functionals we consider, we illustrate it via a simple example that abstracts from other complications such as the need of debiasing. Consider the model

$$y_{it} = \beta_i + e_{it}, \quad \mathbb{E}(e_{it} \mid \beta_i) = 0, \quad \mathbb{E}(\beta_i) = \theta,$$

where we allow $Var(\beta_i) \in [0, C]$ to be on a compact support, with zero as an admissible value. This class of data generating processes captures different degrees of heterogeneity that might arise in empirical applications. For simplicity, we assume e_{it} and β_i are both i.i.d. sequences in both i and t and mutually independent. The estimator of θ is

$$\widehat{\theta} = \frac{1}{N} \sum_{i=1}^{N} \widehat{\beta}_i, \quad \widehat{\beta}_i = \frac{1}{T} \sum_{t=1}^{T} y_{it} = \beta_i + \frac{1}{T} \sum_{t=1}^{T} e_{it}.$$

The goal is to make inference about θ based on $\widehat{\theta}$ that remains uniformly valid over $Var(\beta_i) \in [0, C]$.

Let $\overline{\beta} = \sum_{i=1}^{N} \beta_i / N$. The asymptotic distribution of $\widehat{\theta}$ is determined by two components:

$$\widehat{\theta} - \theta = (\widehat{\theta} - \overline{\beta}) + (\overline{\beta} - \theta),$$

where

$$\widehat{\theta} - \overline{\beta} = \frac{1}{NT} \sum_{i=1}^{N} \sum_{t=1}^{T} e_{it}, \quad \overline{\beta} - \theta = \frac{1}{N} \sum_{i=1}^{N} (\beta_i - \mathbb{E}(\beta_i)).$$

While both terms admit central limit theorems, they may have different rates of convergence. The rate of convergence of $\overline{\beta} - \theta$ depends on the degree of heterogeneity, $Var(\beta_i)$, which is unknown. All we know is that it is supported on a compact set [0, C] for some C > 0, with zero as an admissible boundary. This makes the final rate of

convergence and the associated asymptotic distribution unknown. To illustrate this, consider two special extreme cases:

(1) Strong heterogeneity: It has been customary in the literature to assume that $Var(\beta_i)$ is bounded away from zero, such that $\overline{\beta} - \theta = O_P(N^{-1/2})$. Then this term dominates in the expansion, yielding

$$\sqrt{N}(\widehat{\theta} - \theta) \to^d \mathcal{N}(0, \mathsf{Var}(\beta_i)).$$

(2) Weak heterogeneity: If $Var(\beta_i)$ is near the zero boundary, such that when treated as a sequence, it decays faster than $O(T^{-1})$, then $\widehat{\theta} - \overline{\beta}$ becomes the dominating term, yielding

$$\sqrt{NT}(\widehat{\theta} - \theta) \to^d \mathcal{N}(0, \mathsf{Var}(e_{it})).$$

We refer to this case as "weak heterogeneity" as it covers not only when β_i is homogeneous, but also when the degree of heterogeneity is small relative to the sample size as formalized by $Var(\beta_i) = o(T^{-1})$. This case can be relevant in many empirical applications where the degree of heterogeneity is unknown and the time dimension is only moderately large.

It can be also shown that any degree of heterogeneity in between the above two extreme cases would lead to an unknown rate of convergence $\widehat{\theta} - \theta = O_P(\xi_{NT})$ where $\xi_{NT} \in [(NT)^{-1/2}, N^{-1/2}]$.

The unknown rate of convergence has consequences for the properties of standard inferential methods. Note that

$$Var(\widehat{\theta}) = \frac{1}{NT} Var(e_{it}) + \frac{1}{N} Var(\beta_i). \tag{3.6}$$

A common method to estimate this variance is to plug in sample analogs of $Var(e_{it})$ and $Var(\beta_i)$. This procedure, however, does not provide uniformly valid inference. To understand the issue, consider the estimation of $Var(\beta_i)$. If β_i were known, it could have been estimated by

$$\widetilde{\mathsf{Var}}(\beta_i) := \frac{1}{N} \sum_{i=1}^{N} (\beta_i - \overline{\beta})^2. \tag{3.7}$$

Replacing β_i with its consistent estimator $\widehat{\beta}_i$, we obtain

$$\widehat{\mathsf{Var}}(\beta_i) := \frac{1}{N} \sum_{i=1}^{N} (\widehat{\beta}_i - \widehat{\theta})^2.$$

Then $\widehat{\mathsf{Var}}(\beta_i) - \mathsf{Var}(\beta_i)$ has the following decomposition:

$$\underbrace{\frac{1}{N} \sum_{i=1}^{N} [(\widehat{\beta}_{i} - \widehat{\theta})^{2} - (\beta_{i} - \overline{\beta})^{2}]}_{\beta \text{- estimation error}} + \underbrace{\frac{1}{N} \sum_{i=1}^{N} [(\beta_{i} - \overline{\beta})^{2} - \mathsf{Var}(\beta_{i})]}_{\text{LLN- error}}, \tag{3.8}$$

where "LLN- error" refers to the error associated with the law of large numbers.

The main issue is that the β - estimation error cannot be controlled uniformly over $Var(\beta_i) \in [0, C]$. Note that

$$\widehat{\beta}_i - \widehat{\theta} = \beta_i - \overline{\beta} + (\overline{e}_i - \overline{e}), \quad \overline{e}_i = \frac{1}{T} \sum_{t=1}^T e_{it}, \quad \overline{e} = \frac{1}{N} \sum_{i=1}^N \overline{e}_i.$$

This leads to, if T = o(N),

$$\beta$$
- estimation error $=\frac{1}{N}\sum_{i}(\bar{e}_{i}-\bar{e})^{2}+\frac{2}{N}\sum_{i}(\bar{e}_{i}-\bar{e})(\beta_{i}-\overline{\beta}) \approx O_{P}(T^{-1}).$

The β -estimation error is an incidental parameter bias whose order does not adapt to $\mathsf{Var}(\beta_i)$, leading to first order bias of $\widehat{\mathsf{Var}}(\widehat{\theta})$ in the weak heterogeneity case. Thus, the estimation error $|\widehat{\mathsf{Var}}(\widehat{\theta}) - \mathsf{Var}(\widehat{\theta})|$ is lower bounded by an order of $O_P((NT)^{-1})$, which is not negligible when $\sqrt{NT}(\widehat{\theta}-\theta) \to^d \mathcal{N}(0,\mathsf{Var}(e_{it}))$. Consequently, the usual plug-in variance estimator using $\widehat{\mathsf{Var}}(\widehat{\theta})$ would lead to an asymptotically incorrect inference. To see this, note that the confidence interval will be distorted by a quantity of the same order as the length of the interval, that is

$$\mathsf{CI}_{1-p}(\theta) = \widehat{\theta} \pm z_{1-p/2} \sqrt{\widehat{\mathsf{Var}}(\widehat{\theta})} = \widehat{\theta} \pm z_{1-p/2} \sqrt{\mathsf{Var}(\widehat{\theta}) + O_P((NT)^{-1})},$$

where z_p is the *p*-quantile of the standard normal. The two terms inside the square root are of the same order since $Var(\widehat{\theta}) = O((NT)^{-1})$, leading to incorrect coverage even asymptotically,

$$\Pr(\theta \in \mathsf{CI}_{1-p}(\theta)) = 1 - p + O(1).$$

Alternatively, ignoring $\operatorname{\sf Var}(\beta_i)$ by setting $\widehat{\operatorname{\sf Var}}(\beta_i) = 0$ would result in asymptotic under-coverage unless we are in the weak heterogeneity case. We can conclude that the plug-in method is not uniformly valid over $\operatorname{\sf Var}(\beta_i) \in [0,C]$.

A simple solution in this example is to estimate $\mathsf{Var}(\widehat{\theta})$ by

$$\widehat{\mathsf{Var}}(\widehat{\theta}) = \frac{1}{N} \widehat{\mathsf{Var}}(\widehat{\beta}_i),$$

i.e., omit the first term of (3.6) in the plug-in estimator. This is an appropriate estimator since

$$N(\widehat{\mathsf{Var}}(\widehat{\theta}) - \mathsf{Var}(\widehat{\theta})) = \underbrace{\frac{1}{N} \sum_{i} [(\bar{e}_i - \bar{e})^2 - \mathsf{Var}(\bar{e}_i)] + \frac{2}{N} \sum_{i} (\bar{e}_i - \bar{e})(\beta_i - \overline{\beta})}_{\beta\text{- estimation error}} + \text{LLN- error}$$

automatically adapts to the rate of convergence of $\widehat{\theta}$. The key is that the recentering by $\mathsf{Var}(\bar{e}_i) = \mathsf{Var}(e_{it})/T$ reduces the order of the first term of the β - estimation error. Note that the LLN-error is of a higher order regardless of the magnitude of $\mathsf{Var}(\beta_i) \in [0, C]$. For example, the LLN-error= 0 if $\mathsf{Var}(\beta_i) = 0$ because $\beta_i = \overline{\beta}$ almost surely. In the next section, we propose a bootstrap method that is also robust to the degree of heterogeneity and is convenient for simultaneous inference on function-valued parameters.

3.2.2. The cross-sectional bootstrap. We develop a simple cross-sectional bootstrap scheme that is uniformly valid over a large class of data generating processes that include both weak and strong heterogeneity. We introduce the method in the context of the example from the previous section and provide implementation algorithms for the functionals of interest in our model in Appendix A. The formal theoretical results on the validity of cross-sectional bootstrap are given in Section 5.4.1.

The cross-sectional bootstrap is based on resampling with replacement of the estimated coefficients $\widehat{\beta}_i$ instead of the observations y_{it} . We call this a cross-sectional bootstrap because it is equivalent to resampling the entire time series $\{y_{i1}, \ldots, y_{iT}\}$ of each cross-sectional unit. Let $\{\widehat{\beta}_i^* : i = 1, ..., N\}$ be random sample with replacement from $\{\widehat{\beta}_i : i = 1, ..., N\}$. The bootstrap draw of $\widehat{\theta}$ is

$$\widehat{\theta}^* = \frac{1}{N} \sum_{i=1}^{N} \widehat{\beta}_i^*.$$

We approximate the asymptotic distribution of $\widehat{\theta} - \theta$ by the bootstrap distribution of $\widehat{\theta}^* - \widehat{\theta}$. If q_p is the p-quantile of the bootstrap distribution of $|\widehat{\theta}^* - \widehat{\theta}|/s^*$, where s^* is the bootstrap standard deviation of $\widehat{\theta}^*$, then the p-confidence interval for θ is

$$\mathsf{CI}_p(\theta) = \widehat{\theta} \pm q_p s^*.$$

This procedure is very simple, but perhaps surprisingly, leads to the desired uniform coverage. To see this, note that the bootstrap variance of $\widehat{\theta}^*$ is

$$\frac{1}{N^2} \sum_{i=1}^{N} (\widehat{\beta}_i - \widehat{\theta})^2 = \frac{1}{N} \widehat{\mathsf{Var}}(\widehat{\beta}_i),$$

which, as we have shown above, is an estimator of $Var(\widehat{\theta})$ that adapts automatically to the degree of heterogeneity.

Figure 3.1 provides a numerical comparison of analytical and cross-sectional bootstrap estimators of the standard deviation of $\widehat{\theta}$ using a design where $e_{it} \sim \mathcal{N}(0, 1)$, $\beta_i \sim \mathcal{N}(\theta, \mathsf{Var}(\beta_i))$, $\mathsf{Var}(\beta_i) \in \{0, 0.1, \dots, 1\}$, $\theta = 1$, N = 100, and T = 10. It reports the (true) standard deviation of $\widehat{\theta}$, based on $\mathsf{Var}(\widehat{\theta}) = \mathsf{Var}(e_{it})/(NT) + \mathsf{Var}(\beta_i)/N$, as a function of $\mathsf{Var}(\beta_i)$; together with averages over 5,000 simulations of the following estimators:

(1) Standard plug-in: based on

$$\widehat{\mathsf{Var}}(\widehat{\theta}) = \frac{1}{N^2 T^2} \sum_{i=1}^N \sum_{t=1}^T (y_{it} - \widehat{\beta}_i)^2 + \frac{1}{N^2} \sum_{i=1}^N (\widehat{\beta}_i - \widehat{\theta})^2.$$

This estimator is labeled as "over".

- (2) Plug-in that omits the heterogeneity in β_i : based on the first term of the previous expression. This estimator is labeled as "under".
- (3) Cross-sectional bootstrap standard deviation based on 1,000 draws.

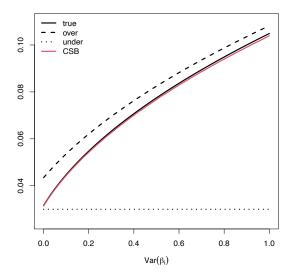


FIGURE 3.1. Comparison of analytical and cross-sectional bootstrap estimators of standard deviation of $\widehat{\theta}$ in this example.

We find that the standard analytical plug-in estimator overestimates the standard error for any degree of heterogeneity, whereas the analytical plug-in estimator that omits the heterogeneity in β_i underestimates the standard error in the presence of any

heterogeneity. The mean of cross-sectional bootstrap estimator is very close to the standard error uniformly for all the degrees of heterogeneity considered, as predicted by the asymptotic theory.

3.2.3. Simultaneous Inference. The bootstrap algorithms for the model functionals presented in Appendix A are designed to construct confidence bands that cover the functionals simultaneously over the region of points of interest. For example, if we are interested in the scalar function $y \mapsto \xi(y)$ over $y \in \mathcal{Y}$, the asymptotic p-confidence band $\mathsf{Cl}_p(\xi(y)) := [\widehat{\xi}_l(y), \widehat{\xi}_u(y)]$ is defined by the data dependent end-point functions $y \mapsto \widehat{\xi}_l(y)$ and $y \mapsto \widehat{\xi}_u(y)$ that satisfy

$$\Pr\left(\widehat{\xi_l}(y) \le \xi(y) \le \widehat{\xi_u}(y), y \in \mathcal{Y}\right) \to p \text{ as } N, T \to \infty.$$

We illustrate in Section 4 how this confidence bands can be used to test multiple hypotheses about the sign and shape of the functionals. Pointwise confidence intervals are special cases by setting the region \mathcal{Y} to include only one point.

4. The Dynamics of Labor Income

4.1. **Data.** We employ data from the Panel Study of Income Dynamics for the years 1967 to 1996 (PSID, 2020). The sample selection is the same as in Hu et al. (2019) which restricts the sample to male heads of household working a minimum of 40 weeks.⁵ We drop the worker-year observations where labor income is above the 99 sample percentile or below the 1 sample percentile, and keep workers observed for a minimum of 15 years. This selection results in an unbalanced panel with 1,629 workers and 33,338 worker-year observations.

The variables used in the analysis include measures of labor income, years of schooling, number of children, marital status, year of birth, survey year and an indicator for the worker being white. The years of schooling variable is constructed from the categorical variable highest grade completed with the following equivalence: 0-5 grades = 5 years, 6-8 grades = 7 years, 9-11 grades = 10 years, 12 grades = 12 years, some college = 14 years, and college degree = 16 years. Following the literature on labor income processes, we construct the outcome, y_{it} , as the residuals of the pooled regression of the logarithm of annual real labor income in 1996 US dollars, deflated by the CPI-U-RS price deflator, on indicators for marital status, number of children, year of birth and survey year. We refer to these residuals as labor income.

⁵This sample is commonly employed in this literature as it represents full time full year workers.

4.2. Model coefficients. We estimate the HDR model (2.1) with $\mathbf{x}_{it} = (1, y_{i,t-1})'$. We denote the model coefficients by $\beta_i(y) = (\alpha_i(y), \rho_i(y))'$ and their bias corrected estimates by $\widehat{\beta}_i(y) = (\widehat{\alpha}_i(y), \widehat{\rho}_i(y))'$, where we refer to $y \mapsto \alpha_i(y)$ as the intercept or level function and $y \mapsto \rho_i(y)$ as the slope or persistence function. These estimates are obtained using (3.1). The left panel of Figure 4.1 (Between Median) plots the kernel density of the estimated slope function $\hat{\rho}_i(y)$ at a fixed value of y corresponding to the sample median of y_{it} pooled across workers and years. We find substantial heterogeneity between workers in this parameter. The density of the persistence coefficient includes both positive and negative values corresponding to positive and negative state dependencies in the labor income process at the median. The right panel of Figure 4.1 (Within Median) plots the pointwise sample median of the function $y \mapsto \widehat{\rho}_i(y)$ over a region \mathcal{Y} that includes all the sample percentiles of the sample values of y_{it} pooled across workers and years. The function is plotted with respect to the probability level of the sample percentile to facilitate interpretation. We find substantial heterogeneity in the slope within the distribution of the median worker. The slope is increasing with the percentile level indicating higher persistence parameter at the upper tail of the distribution. The two figures combined illustrate the existence of substantial heterogeneity in income dynamics both between and within workers.

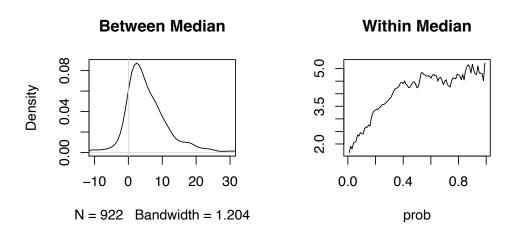


FIGURE 4.1. The left panel plots the cross-sectional density of $\hat{\rho}_i(y)$ when y is fixed to the sample median of y_{it} in the pooled sample; the right panel plots the cross-sectional pointwise median of the function $y \mapsto \hat{\rho}_i(y)$.

4.3. Goodness of Fit. To assess the model's performance, Figure 4.2 compares the empirical distributions of y_{it} in 1981 and 1991 with the corresponding distributions predicted by the HDR model. We find that the model provides a remarkably close fit to the empirical distribution for all the values of y, including the tails.

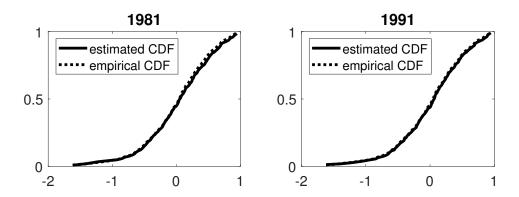


FIGURE 4.2. Empirical and predicted actual distributions, F_t , $t \in \{1981, 1991\}$.

4.4. **Projections of Coefficients.** We obtain projections of the estimated coefficients to explore if specific worker characteristics are associated with the heterogeneity in the level and persistence of labor income between workers. We apply (3.2) with z_i including a constant, the initial labor income, number of years of schooling, a white indicator and year of birth, and $w_i = z_i$.

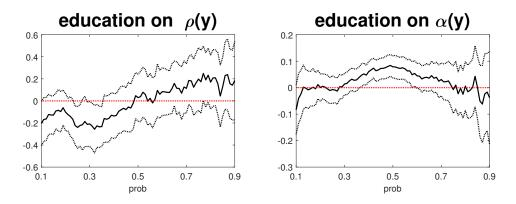


FIGURE 4.3. Projection coefficients of $\beta_i(y) = (\rho_i(y), \alpha_i(y))$ on worker education levels. The confidence bands are obtained by cross-sectional bootstrap using Algorithm A.1 with B = 500.

Figure 4.3 reports the estimates and 90% confidence bands of the projection coefficient function $y \mapsto \theta(y)$ for education over a region \mathcal{Y} that includes all the sample

percentiles of the pooled sample of y_{it} with probability levels $\{0.10, 0.11, \ldots, 0.90\}$, plotted with respect to these probability levels. We find education level is associated with coefficient heterogeneity at some locations of the distribution. For example, the persistence parameter $\rho_i(y)$ is negatively associated with education at the bottom of the distribution, whereas the level parameter $\alpha_i(y)$ is positively associated with education in the middle of the distribution. The effect of education on $\rho_i(y)$ is increasing with y, although this pattern should be interpreted carefully as the function is not very precisely estimated, as reflected by the width of the confidence band.

4.5. The Impact of Tax Policies. An important implication of the HDR representation of labor income is that an individual's location in the income distribution in a specific time period partially depends on his location in previous periods. Moreover, the nature of this dependence varies by worker. This indicates that a shock to current labor income will determine the path of future income. To illustrate the presence and heterogeneity of this dependence we examine the impact on future income resulting from a negative shock to initial income. We implement the shock through two hypothetical tax policies corresponding to a proportional tax of 25 percent and the progressive tax between 0 and 50 percent on labor income in 1985.⁶ We interpret this as a partial equilibrium analysis in that we change the level of initial income but keep all other aspects of the model constant. Specifically, we estimate the counterfactual distribution (2.4) for the transformations h_{it} given in (2.5) with $\kappa = 0.25$ and (2.6). Each transformation yields a counterfactual distribution of labor income in t = 1986. We also estimate the actual distribution and the corresponding quantile effects. We compare the estimates from the proposed HDR model with estimates obtained from the homogenous location-shift, homogenous location-shift with fixed effects and homogenous DR models described in Section 2.1.

The parameters of the location-shifts models are estimated by least squares; the parameters of the homogeneous DR model are estimated by distribution regression with Λ equal to the standard logistic distribution.

Figure 4.4 reports estimates and 90% confidence bands of the quantile effects for the proportional tax in the left panel and for the progressive tax in the right panel, together with the estimates obtained from the alternative models. The confidence bands are computed using Algorithm A.3 with p = .90, B = 500 and $\mathcal{T} = \{.05, .06, ..., .95\}$. The estimates of the proportional tax show that the

 $^{^6}$ We choose 1985 as the base year because it is the year with the largest number of observations in the dataset.

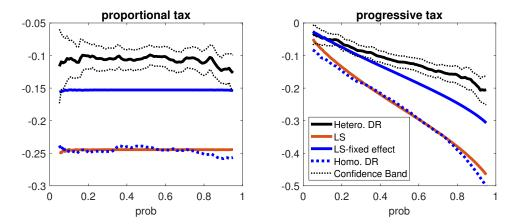


FIGURE 4.4. Quantile effects of counterfactual tax policies. Left panel: proportional tax; right panel: progressive tax. Hetero.DR refers to the proposed approach; LS refers to the homogeneous location-shift model; LS-fixed effect additionally adds fixed effects; Homo.DR refers to the homogeneous DR model. The confidence band for the estimation of the heterogeneous DR model (the proposed approach) is also plotted.

fully homogeneous location-shift and DR models predict that the tax reduces next period income almost in a one-for-one basis throughout the distribution. The model with fixed effects lowers the effect to about 15%, whereas the HDR model further ameliorates it to about 10%. The confidence band shows that there is no evidence of heterogeneous effects across the distribution. The comparison of the estimated effects from the progressive tax from each of the models reveals that allowing for heterogeneity again reduces the impact of the tax. However, the progressive nature of the tax produces heterogeneous effects across the distribution.

For both taxes, the confidence bands of the HDR model do not fully cover the estimates of the other three models. This comparison provides the basis of a specification test. The results in this plot are sufficient to formally reject the restrictions imposed by the alternative models.

4.6. Dynamic Aspects of Relative Poverty. We now analyze labor income mobility and the existence of "relative poverty" traps. We evaluate the probability of remaining in lower locations of the residual distribution noting that we refer to this as relative poverty as we acknowledge that the total income level may not be below the poverty line. We do so via the model from Section 2.3, where the conditional distribution is represented by a discrete Markov chain. We set the states for each worker as the observed values of y_{it} , that is $\mathcal{Y}_i := \{y_{it} : t = 1, ..., T\}$ and K = T.

Following Hu et al. (2019), consider the following probabilities to describe mobility:

$$P_i(p,q,h) := \Pr(y_{i(t+h)} < y_p \mid y_{it} < y_q, \mathcal{F}_{it}), \quad i = 1, ..., N,$$

where y_p and y_q are the p-quantile and q-quantile of the distribution of labor income. These probabilities correspond to the following experiment: If we exogenously set labor income below y_q at time t, then $P_i(p,q,h)$ is the probability labor income is below y_p after h years.⁷ For example, if we define the poverty line as the 10-percentile, then $P_i(0.1,0.1,5)$ is the probability that worker i would remain in poverty after 5 years if he falls below the poverty line due to, for example, a negative income shock.

Our model allows the probabilities $P_i(p, q, h)$ to be heterogeneous across workers. To summarize this heterogeneity, we can examine the average probability:

$$\bar{P}(p,q,h) = \frac{1}{N} \sum_{i=1}^{N} P_i(p,q,h).$$

For instance, $\bar{P}(0.3, 0.1, 1)$ is the probability that a randomly chosen worker is below the 30-percentile if the previous year he was below the 10-percentile. We also examine quantiles of the probabilities such as:

$$Q_{\tau}(p,q,h)$$

which denotes the τ -quantile of $\{P_i(p,q,h):, i=1,...,N\}$ for fixed (p,q,h). For example, $Q_{0.25}(0.3,0.1,1)$ is the first quartile of the probability that a worker is below the 30-percentile if the previous year he was below the 10-percentile.

The upper panel of Figure 4.6 plots $p \mapsto \bar{P}(p,q,h)$ for $p \in [0,0.5]$, $q \in \{0.1,0.25,0.5\}$ and $h \in \{1,2,5\}$. We find heterogeneity with respect to the initial condition that vanishes with time due to the ergodicity of the process. The probability that a randomly selected worker remains below the 10-percentile after one year is more than 50%, whereas this probability decreases by about half if the worker was initially below the median. This difference in probabilities reduces after two years and almost vanishes after five years. The lower panel of Figure 4.6 plots $p \mapsto Q_{\tau}(p,q,h)$ for $p \in [0,0.5]$, q = 0.1, $h \in \{1,2,5\}$ and $\tau \in \{0.1,0.5,0.9\}$. We uncover significant heterogeneity across workers that is hidden in the analysis of the mean worker. Even after 5 periods the deciles of the probability of remaining below the 10-percentile range from 0 to more than 0.9. This illustrates the importance of accounting for heterogeneity in understanding labor income risk.

⁷The probability $P_i(p,q,h)$ is identified if y_{it} is observed below y_p for some t. We restrict the sample to workers that satisfy this condition in the sample period to estimate these probabilities.

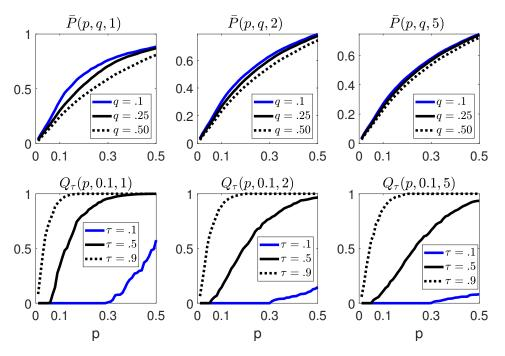


FIGURE 4.5. Means and quantiles of probabilities of income mobility. The upper panels report $\bar{P}(p,q,h)$ and the lower panels report $Q_{\tau}(p,q,h)$.

Let $h_i(p)$ denote the recurrence time of y_p , that is, starting from $\{y_{it} < y_p\}$, the number of years h until the first occurrence of $\{y_{i(t+h)} > y_p\}$. For example, if $y_{0.10}$ is the poverty line, $h_i(0.10)$ is a random variable that measures the number of years that worker i takes to escape from poverty. Then,

$$\Pr(h_i(p) = h) = \Pr(y_{i(t+h)} > y_p, y_{i(t+h-1)} < y_p, ..., y_{i(t+1)} < y_p \mid y_{it} < y_p, \mathcal{F}_{it}),$$

which can be expressed as a functional of the parameters of the HDR model. Another interesting quantity is

$$H_i(p) = \sum_h h \Pr(h_i(p) = h),$$

which gives the expected recurrence time for each individual. In the previous example, $H_i(0.10)$ gives the expected number of years that worker i would take to escape from poverty. Figure 4.6 plots a histogram of the estimated $H_i(0.10)$. More than 60% of the workers would escape from the poverty in two or less years, but about 10% of the workers would stay for more than 20 years. Table 4.6 reports several quantiles of the estimated $H_i(0.1)$ for groups stratified by education and race. We find substantial heterogeneity between workers associated with education and race. Whereas the deciles of the expected recurrence time range from 1 to 7 years for workers with at

least high school, the corresponding value of 176 years indicates there are more than 10% of workers with less than high school that would never escape poverty. The distribution of the expected recurrence time also differs by race. The upper decile of the expected recurrence time is about 20 years higher for nonwhite than for white workers. This heterogeneity in the persistence of poverty has clear implications for the design of poverty alleviation policies. As they employ a different sample to ours and employ a different definition of "relative poverty" we do not directly compare these results to Lillard and Willis (1978). However, in addition to confirming the dependence in labor income documented in their study, we illustrate the remarkable difficulty facing some workers in escaping relative poverty.

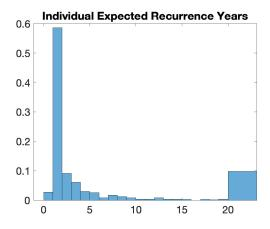


FIGURE 4.6. Histogram of expected recurrence time out-of-poverty in years, $H_i(0.10)$

TABLE 4.1. Quantiles of expected recurrence time out-of-poverty in years, $H_i(0.10)$, by education and racial groups

	Quantiles				
	0.10	0.25	0.50	0.75	0.90
All	1.00	1.00	1.47	3.63	19.45
Edu< 12 years	1.00	1.35	2.92	9.75	175.8
Edu ≥ 12 years	1.00	1.00	1.20	2.39	7.37
White	1.00	1.00	1.27	3.12	13.88
non-White	1.00	1.11	1.81	5.52	33.91

4.7. The Impact of Completing High School. We now evaluate a hypothetical scenario in which workers with less than 12 years of schooling are assigned a high

school degree (12 years of schooling). This also reflects a form of partial equilibrium analysis as the model parameters and the income distribution are based on the preintervention setting and we do not allow for possible general equilibrium effects. In
particular, we assume that the resulting distribution is (2.4) with $h(\mathbf{x}_{it}) = \mathbf{x}_{it}$ and g defined in (2.7). We set the values of $y_{i(t-1)}$ to the observed values in 1985 and
assume that the change occurs at the beginning of 1986. We estimate the actual
and counterfactual distributions in 1986 using (3.3), and the short and long term
quantile effects using (3.5). To estimate the stationary distributions, we set the
states for each worker in the Markov chain to the observed values of y_{it} , that is $\mathcal{Y}_i := \{y_{it} : t = 1, ..., T\} \text{ and } K = T.$

Figure 4.7 reports estimates and 90% confidence bands of QE_t in the left panel and QE_{∞} in the right panel. The confidence bands are computed using Algorithm A.3 with p = .90, B = 500 and $\mathcal{T} = \{.05, .06, ..., .95\}$. We find this intervention has heterogeneous effects across the distribution. The lower tail increases by around 7.5% after one year to almost 15% in the long run, whereas there is very little effect at the upper tail both in the short and long run. The confidence bands show that the results at the lower tail are statistically significant and allow us to formally reject the hypothesis of constant effects across the distribution. The magnitudes of the effects are economically noteworthy given the policy affects a relatively small fraction of the population. The results indicate that the increase in education for those with lower levels of education shifts the bottom tail of the labor income distribution of the entire population. This supports the commonly held policy view that increasing education of the lowly educated will reduce the level of inequality. There is no evidence of movements in the distribution at higher levels of labor income.

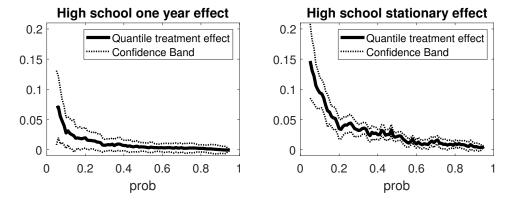


FIGURE 4.7. Quantile effects of counterfactual high school policy.

5. Asymptotic Theory

This section develops asymptotic theory for the estimators of the functionals of interest. We start by introducing some notation. Recall that the loss function for the estimation of the coefficients is: $Q_{y,i}(b) = T^{-1} \sum_{t=1}^{T} q_{y,it}(b)$, where

$$q_{y,it}(b) = 1\{y_{it} \le y\}\Lambda(-x'_{it}b) + 1\{y_{it} > y\}[1 - \Lambda(-x'_{it}b)].$$

Let

$$\psi_{it}(y) = \nabla q_{y,it}(\boldsymbol{\beta}_i(y))
\varpi_{it}^d(y) = \nabla^d q_{y,it}(\boldsymbol{\beta}_i(y)) - \mathbb{E}\nabla^d q_{y,it}(\boldsymbol{\beta}_i(y)), \quad d = 1, 2, 3.
\mathbb{A}_{1i}(y) = [\mathbb{E}\nabla^2 q_{y,it}(\boldsymbol{\beta}_i(y))]^{-1}, \quad \mathbb{A}_{2i}(y) = \mathbb{E}\nabla^3 q_{y,it}(\boldsymbol{\beta}_i(y)),$$

where all terms are defined using the true $\beta_i(y)$. Specifically, when β is a vector, the third order derivative matrix $\nabla^3 q(\beta)$ is a $d_{\beta} \times d_{\beta}^2$ matrix, defined as $(\nabla B_1(\beta), ..., \nabla B_{d_{\beta}}(\beta))$, where $B_j(\beta)$ is the $d_{\beta} \times d_{\beta}$ Jacobian of the j th row of $\nabla^2 q$, here $d_{\beta} := \dim(\beta)$.

5.1. **Sampling.** The following assumptions relate to the properties of the sampling process. Recall that $\mathcal{F}_{i1} \subset ... \subset \mathcal{F}_{iT}$ is the sequence of filtrations over time that include covariates and any time invariant variables for unit i.

Assumption 5.1 (Cross-section dimension). (i) $\mathbb{E}(\gamma_i(y_1)|\boldsymbol{w}_i,\psi_{it}(y_2))=0$ for any y_1,y_2 and i=1,...,N.

- (ii) The filtrations \mathcal{F}_{iT} are independent across i = 1, ..., N.
- (iii) $\{(Y_{it}, \boldsymbol{x}_{it}, \boldsymbol{w}_t) : t \leq T\}$ are identically distributed across i = 1, ..., N.

Assumption 5.2 (Time series dimension). There are universal constants C, c > 0 such that almost surely,

$$\max_{i \leq N} \mathbb{E} \left[\sup_{y \in \mathcal{Y}} \left\| \frac{1}{\sqrt{T}} \sum_{t} \varpi_{it}^{d}(y) \right\|^{8+c} \right] < C,$$

$$\max_{i \leq N} \mathbb{E} \left[\sup_{|y_1 - y_2| \leq \epsilon} \left\| \frac{1}{\sqrt{T}} \sum_{t} \varpi_{it}^{d}(y_1) - \frac{1}{\sqrt{T}} \sum_{t} \varpi_{it}^{d}(y_2) \right\|^{8} \right] < C\epsilon^{2},$$

for d = 1, 2, 3.

Assumption 5.2 imposes conditions regarding serial dependence. We impose two high level conditions regarding the empirical process for weakly dependent data. It requires some primitive conditions, e.g., mixing conditions, so that $\{(Y_{it}, \boldsymbol{x}_{it}) : t \leq T\}$ is serially weakly dependent.

5.2. **Projections of Coefficients.** The main result of this section is to show that $\hat{\theta}(y) - \theta(y)$ converges to a Gaussian process.

We start by defining the covariance kernel of the limiting process of $\widehat{\theta} - \theta$. For a given integer M > 0, let $Y_M = (y_1, ..., y_M)'$ be an arbitrary M-dimensional vector on $\bigotimes_{i=1}^M \mathcal{Y}$. Let $S_{wz} := C_1^{-1} C_2 (C_2' C_1^{-1} C_2)^{-1}$ where $C_1 = \mathbb{E} \boldsymbol{w}_i \boldsymbol{w}_i'$, $C_2 = \mathbb{E} \boldsymbol{w}_i \boldsymbol{z}_i'$, and

$$V_{\psi}(y_{k}, y_{l}) = \mathbb{E}\left\{ \left(S'_{wz} \boldsymbol{w}_{i} \boldsymbol{w}'_{i} S_{wz}\right) \otimes \left[\mathbb{A}_{1i}(y_{k}) \mathbb{E}\left(\frac{1}{T} \sum_{s,t \leq T} \psi_{it}(y_{k}) \psi_{it}(y_{l})' | \boldsymbol{w}_{i}\right) \mathbb{A}_{1i}(y_{l})\right] \right\}.$$

$$V_{\gamma}(y_{k}, y_{l}) = \mathbb{E}\left\{ \left(S'_{wz} \boldsymbol{w}_{i} \boldsymbol{w}'_{i} S_{wz}\right) \otimes \mathbb{E}(\gamma_{i}(y_{k}) \gamma_{i}(y_{l})' | \boldsymbol{w}_{i}\right) \right\}$$

$$\Sigma_{NT}(y_{k}, y_{l}) = \frac{1}{NT} V_{\psi}(y_{k}, y_{l}) + \frac{1}{N} V_{\gamma}(y_{k}, y_{l})$$

$$\Sigma_{NT}(y) = \Sigma_{NT}(y, y). \tag{5.1}$$

The covariance kernel is now given by the limit of the elements of the following $M \times M$ matrix:

$$H_{\eta,NT} = (H_{\eta,NT}(y_k, y_l))_{M \times M}$$

where

$$H_{\eta,NT}(y_k, y_l) = \frac{\eta' \Sigma_{NT}(y_k, y_l) \eta}{[\eta' \Sigma_{NT}(y_k) \eta]^{1/2} [\eta' \Sigma_{NT}(y_l) \eta]^{1/2}}$$

and $\eta \in \mathbb{R}^{\dim(\mathsf{vec}\theta)}$. We make the following assumptions about the covariance kernel:

Assumption 5.3 (Covariance kernel). For any $\eta \in \mathbb{R}^{\dim(\mathsf{vec}\theta)}$ and $\|\eta\| > c > 0$, any integer M > 0, and any M-dimensional vector $Y_M = (y_1, ..., y_M)'$ on $\bigotimes_{i=1}^M \mathcal{Y}$, there is an $M \times M$ matrix H_{η} , such that almost surely,

$$\lim_{N,T\to\infty} H_{\eta,NT} = H_{\eta}. \tag{5.2}$$

In addition, there is $c_{Y_M,\eta} > 0$ such that

$$\lambda_{\min}(H_{\eta}) > c_{Y_M,\eta}. \tag{5.3}$$

Here $c_{Y_M,\eta}$ may depend on Y_M , M and η .

Condition (5.3) is used to establish the finite dimensional distribution (f.i.d.i.) of $\eta' \text{vec}(\widehat{\theta}(\cdot) - \theta(\cdot))$, which is required for a given Y_M , M and η . Therefore, the constant $c_{Y_M,\eta}$ is allowed to depend on these parameters. To show that Assumption 5.3 is reasonable even though the variance of $\gamma_i(y) = \beta_i(y) - \theta(y)z_i$ may vary across y in the second-stage regression, we consider the following model:

$$\gamma_{i}(y) = \xi_{NT}(y)\bar{\gamma}_{i}(y), \quad \forall y \in \mathcal{Y}, \forall i \leq N.
V_{\gamma}(y_{k}, y_{l}) = \xi_{NT}(y_{k})\xi_{NT}(y_{l})V_{\bar{\gamma}}(y_{k}, y_{l}), \quad \inf_{y} \lambda_{\min}(V_{\bar{\gamma}}(y, y)) > c.$$
(5.4)

Here $\xi_{NT}(y)$ is a bounded non-stochastic sequence that may converge to zero, whose rate depends on y; $\bar{\gamma}_i(y)$ is a random vector of "normalized" $\gamma_i(y)$, so $V_{\bar{\gamma}}(y,y)$ can be understood as a normalized covariance matrix. Hence the strength of $\gamma_i(y)$ is determined by the rate of convergence of $\xi_{NT}(y)$. Given this setting, consider the following special cases:

Case 1: $\xi_{NT}(y_k) = o(T^{-1/2})$ and $\xi_{NT}(y_l) \gg T^{-1/2}$. Here the explanatory power of \boldsymbol{w}_i is strong for $\beta_i(y_k)$, but relatively weak for $\beta_i(y_l)$. Then

$$\lim_{N,T\to\infty} H_{\eta,NT}(y_k,y_l) = 0.$$

Note that the opposite case of $\xi_{NT}(y_k) \gg o(T^{-1/2})$ and $\xi_{NT}(y_l) = T^{-1/2}$ is also covered.

Case 2: Both $\xi_{NT}(y_k), \xi_{NT}(y_l) \gg T^{-1/2}$. Here the explanatory power of \boldsymbol{w}_i is strong for both $\beta_i(y_k)$ and $\beta_i(y_l)$. Then

$$\lim_{N,T\to\infty} H_{\eta,NT}(y_k,y_l) = \lim_{N\to\infty} \frac{\eta' V_{\bar{\gamma}}(y_k,y_l) \eta}{[\eta' V_{\bar{\gamma}}(y_k,y_k) \eta]^{1/2} [\eta' V_{\bar{\gamma}}(y_l,y_l) \eta]^{1/2}},$$

where the limit of the right hand side is assumed to exist.

Case 3: Both $\xi_{NT}(y_k), \xi_{NT}(y_l) \ll T^{-1/2}$. Here the explanatory power of \boldsymbol{w}_i is relatively weak for both $\beta_i(y_k)$ and $\beta_i(y_l)$. Then

$$\lim_{N,T\to\infty} H_{\eta,NT}(y_k,y_l) = \lim_{N\to\infty} \frac{\eta' V_{\psi}(y_k,y_l)\eta}{[\eta' V_{\psi}(y_k,y_k)\eta]^{1/2} [\eta' V_{\psi}(y_l,y_l)\eta]^{1/2}},$$

where the limit of the right hand side is assumed to exist.

So each element has a limit given on the right hand side. With sufficient variations (across y_k), one may assume the limit of the matrix $H_{\eta,NT}$ is non-degenerate that satisfies (5.3).

The following condition describes the continuity of some moment functions. For notational simplicity, we write

$$V_{\gamma}(y) := V_{\gamma}(y,y), \quad V_{\psi}(y) := V_{\psi}(y,y).$$

Assumption 5.4 (Continuity). There is a universal constant C > 0 such that for all $y_1, y_2 \in \mathcal{Y}$,

$$||V_{\psi}(y_1) - V_{\psi}(y_2)|| + \max_{i \le N} ||\mathbb{A}_{d,i}(y_1) - \mathbb{A}_{d,i}(y_2)|| < C|y_1 - y_2|, \quad d = 1, 2.$$

In addition, for all $\epsilon > 0$,

$$\frac{1}{N} \sum_{i=1}^{N} \mathbb{E} \left[\sup_{|y_1 - y_2| < \epsilon} \frac{\|\gamma_i(y_1) \mathbf{w}_i' - \gamma_i(y_2) \mathbf{w}_i'\|^4}{M(y_1, y_2)^2} \right] < C\epsilon$$

$$\sup_{|y_1 - y_2| < \epsilon} \frac{\|V_{\gamma}(y_1) - V_{\gamma}(y_2)\|}{M(y_1, y_2)} \le C\epsilon.$$

where $M(y_1, y_2) := \min\{\lambda_{\min}(V_{\gamma}(y_1)), \lambda_{\min}(V_{\gamma}(y_2))\}.$

Assumption 5.5 (Moment bounds). There are universal constants C, c > 0 so that (i) For some a > 0,

$$\mathbb{E}\left[\sup_{y\in\mathcal{Y}}\left(\frac{\|\gamma_i(y)\boldsymbol{w}_i'\|}{\lambda_{\min}^{1/2}(V_{\gamma}(y))}\right)^4\right] < C.$$

- (ii) Let Θ be the parameter space for $\{\beta_1(y),...,\beta_N(y): y \in \mathbb{R}\}$. The following moment bounds hold:
 - (a) $\max_{i \le N} \sup_{y \in \mathcal{Y}} [\|\mathbb{A}_{1i}(y)\| + \|\mathbb{A}_{2i}(y)\|] < C$
 - (b) $\sup_{y} \sup_{b \in \Theta} \max_{i \le N} [\|\nabla^{3} Q_{y,i}(b)\| + \|\nabla^{4} Q_{y,i}(b)\| + \|(\nabla^{2} Q_{y,i}(b))^{-1}\|] = O_{P}(1)$
 - (c) $\max_{i \leq N} \mathbb{E} \|\boldsymbol{w}_i\|^{8+c} < C$.
- (iii) For all $y \in \mathcal{Y}$, and all i = 1, ..., N, we have $\min_{t \leq T} y_{it} < y < \max_{t \leq T} y_{it}$ with probability approaching one.

(iv) Let
$$S_{\psi,i}(y) = \operatorname{Var}\left(\frac{1}{\sqrt{T}}\sum_{t=1}^{T} \psi_{it}(y)|\boldsymbol{w}_{i}\right)$$
. Then almost surely,
$$\min_{i} \inf_{y \in \mathcal{V}} \lambda_{\min}(S_{\psi,i}(y)) > c.$$

In addition, all eigenvalues of C_1 and $C_2'C_2$ are bounded away from zero and infinity, where $C_1 = \mathbb{E} \boldsymbol{w}_i \boldsymbol{w}_i'$ and $C_2 = \mathbb{E} \boldsymbol{w}_i \boldsymbol{z}_i'$, with $\operatorname{rank}(C_2) \geq \dim(\boldsymbol{z}_i)$.

(v) $\frac{1}{T} \sum_{t} \mathbb{E}_{i} \boldsymbol{x}_{it} \boldsymbol{x}'_{it}$ is of full rank for each i, where the expectation \mathbb{E}_{i} is taken with respect to the joint density of $(\boldsymbol{x}_{i1},...,\boldsymbol{x}_{iT})$ conditional on \mathcal{F}_{i1} .

Condition (i) of this assumption requires that the fourth moment of $\gamma_i(y)$ is bounded by its second moment up to a constant, uniformly in y. To see the plausibility of this condition, again consider model (5.4). Then the left hand side of condition (i) becomes

$$\mathbb{E}\left[\sup_{y\in\mathcal{Y}}\left(\frac{\|\gamma_i(y)\boldsymbol{w}_i'\|^2}{\lambda_{\min}(V_{\gamma}(y))}\right)^2\right] = \frac{\frac{1}{N}\sum_{i=1}^N \mathbb{E}(\|\bar{\gamma}_i(y)\boldsymbol{w}_i'\|^4)}{\inf_{y\in\mathcal{Y}}\lambda_{\min}^2(V_{\bar{\gamma}}(y,y))},$$

which is upper bounded by a constant provided $\frac{1}{N} \sum_{i=1}^{N} \mathbb{E}(\|\bar{\gamma}_i(y)\boldsymbol{w}_i'\|^4) < C$. Other conditions of this assumption are standard. Condition (iii) requires that we only focus on $y \in \mathcal{Y}$ that are in the range of the observed outcomes. Finally, conditions (iv) and

(v) of Assumption 5.5 identify the parameters $\theta(y)$ and $\beta_i(y)$. To see this, note that the model implies

$$-\frac{1}{T}\sum_{t=1}^{T}\mathbb{E}_{i}\boldsymbol{x}_{it}\Lambda^{-1}\left(\Pr(y_{it} \leq y|\mathcal{F}_{it})\right) = \left(\frac{1}{T}\sum_{t=1}^{T}\mathbb{E}_{i}\boldsymbol{x}_{it}\boldsymbol{x}_{it}'\right)\boldsymbol{\beta}_{i}(y).$$

Inverting $\frac{1}{T} \sum_{t=1}^{T} \mathbb{E}_{i} \boldsymbol{x}_{it} \boldsymbol{x}'_{it}$ leads to the identification of $\boldsymbol{\beta}_{i}(y)$. In addition, $\operatorname{rank}(C_{2}) \geq \dim(\boldsymbol{z}_{i})$ implies the identification of $\boldsymbol{\theta}(y)$.

In the theorem below, L denotes the number of lags used for the Newey-West truncation for long-run variance, which is needed for analytical bias corrections.

Theorem 5.1. Suppose $N = o(T^2)$ and $NL^2 = o(T^3)$. Assumptions 5.1-5.5 hold. If $\boldsymbol{\beta}_i(y)$ is estimated using Jackknife-debias, then we additionally assume Assumption C.1. For any η such that $||\eta|| > c > 0$,

$$\frac{\eta' \mathsf{vec}(\widehat{\theta}(\cdot) - \theta(\cdot))}{\left[\eta' \Sigma_{NT}(\cdot) \eta\right]^{1/2}} \Rightarrow \mathbb{G}(\cdot)$$

where $\Sigma_{NT}(y) = \frac{1}{NT}V_{\psi}(y) + \frac{1}{N}V_{\gamma}(y)$ and $\mathbb{G}(\cdot)$ is a centered Gaussian process with a covariance function $H(y_k, y_l)$ as the (k, l) element of H_{η} .

5.3. Counterfactual distributions and quantile effects. For a generic estimator $\widehat{F}(y)$ of F(y), which may be one of the cross-sectional distributions that we discussed earlier, one can show that it has the following expansion

$$\widehat{F}(y) - F(y) = \frac{1}{N} \sum_{i=1}^{N} \left[\frac{1}{\sqrt{T}} d_{\psi,i}(y) + d_{\gamma,i}(y) \right] + o_P(\zeta_{NT}(y))$$

where $\zeta_{NT}(y) = (NT)^{-1/2} + N^{-1/2} \text{Var}_t(d_{\gamma,i})^{1/2}$, and the two leading terms $d_{\psi,i}(y)$ and $d_{\gamma,i}(y)$ are asymptotically independent, and respectively capture the sampling variation from the first-stage and second-stage. The quantile effects have similar expansions:

$$\widehat{\mathsf{QE}}(\tau) - \mathsf{QE}(\tau) = \frac{1}{N} \sum_{i=1}^{N} \left[\frac{1}{\sqrt{T}} p_{\psi,i}(\tau) + p_{\gamma,i}(\tau) \right] + o_P(\bar{\zeta}_{NT}(\tau))$$
 (5.5)

where $\bar{\zeta}_{NT}(\tau) = (NT)^{-1/2} + N^{-1/2} \mathsf{Var}_t(p_{\gamma,i}(\tau))^{1/2}$, and $p_{\psi,i}(\tau)$ and $p_{\gamma,i}(\tau)$ are zero-mean uncorrelated terms.

We make the following additional assumptions, which are assumed to hold for all $\tilde{\boldsymbol{x}}_{it} \in \{\boldsymbol{x}_{it}, h_{it}(\boldsymbol{x}_{it})\}$, i.e., either the original variable \boldsymbol{x}_{it} or the counterfactual $h_{it}(\boldsymbol{x}_{it})$. The formal definitions of $(d_{\psi,i}, d_{\gamma,i}, p_{\psi,i}, p_{\gamma,i})$ depend on the specific $F \in$

 $\{F_t, G_t, F_\infty, G_\infty\}$ and $\mathsf{QE} \in \{\mathsf{QE}_t, \mathsf{QE}_\infty\}$, which are given in the Appendix. We emphasize that F_t, G_t respectively denote the actual and counterfactual distributions at time t and F_∞, G_∞ respectively denote the actual and counterfactual stationary distributions.

Let
$$\dot{\Lambda}(s) = \frac{d}{ds}\Lambda(s)$$
 and $\ddot{\Lambda}(s) = \frac{d^2}{ds^2}\Lambda(s)$.

Assumption 5.6 (Moment bounds). (i) $\sup_{s} |\dot{\Lambda}(s)| + \sup_{s} |\ddot{\Lambda}(s)| < C$.

(ii)
$$\mathbb{E}[\psi_{it}(y_k)|\beta_i(y_l), \widetilde{\boldsymbol{x}}_{it}, \boldsymbol{z}_i, \boldsymbol{w}_i, \gamma_i(y_l)] = 0$$
 for any $y_k, y_l \in \mathcal{Y}$.

$$(iii) \mathbb{E}_t \|\widetilde{\boldsymbol{x}}_{it}\|^8 + \mathbb{E} \|\boldsymbol{x}_{it}\|^8 \|g(\boldsymbol{z}_i) - \boldsymbol{z}_i\|^8 < C.$$

(iv)

$$\mathbb{E}_t \sup_y \left[\frac{d_{\gamma,i}(y)}{\mathsf{Var}_t(d_{\gamma,i}(y))^{1/2}} \right]^4 < C, \quad \inf_y \lambda_{\min}(\mathsf{Var}_t(d_{\psi,i}(y))) > c > 0.$$

Assumption 5.7 (Continuity). (i) There are C > 0 and $k \ge 4$, for any $y_1, y_2 \in \mathcal{Y}$,

$$\begin{split} & \mathbb{E}_{t} | \ddot{\Lambda}(-\widetilde{\boldsymbol{x}}_{it}'\beta_{i}(y_{1})) - \ddot{\Lambda}(-\widetilde{\boldsymbol{x}}_{it}'\beta_{i}(y_{2})) |^{k} \| \widetilde{\boldsymbol{x}}_{it} \|^{2k} \leq C |y_{1} - y_{2}|^{k} \\ & \mathbb{E}_{t} | \dot{\Lambda}(-\widetilde{\boldsymbol{x}}_{it}'\beta_{i}(y_{1})) - \dot{\Lambda}(-\widetilde{\boldsymbol{x}}_{it}'\beta_{i}(y_{2})) |^{k} \| \widetilde{\boldsymbol{x}}_{it} \|^{k} \leq C |y_{1} - y_{2}|^{k} \\ & \mathbb{E}_{t} | \ddot{\Lambda}(-\boldsymbol{x}_{it}'\beta_{i}^{g}(y_{1})) - \ddot{\Lambda}(-\boldsymbol{x}_{it}'\beta_{i}^{g}(y_{2})) |^{k} \| \boldsymbol{x}_{it} \|^{2k} \leq C |y_{1} - y_{2}|^{k} \\ & \mathbb{E}_{t} | \dot{\Lambda}(-\boldsymbol{x}_{it}'\beta_{i}^{g}(y_{1})) - \dot{\Lambda}(-\boldsymbol{x}_{it}'\beta_{i}^{g}(y_{2})) |^{k} \| \boldsymbol{x}_{it} \|^{k} \leq C |y_{1} - y_{2}|^{k} \\ & \mathbb{E}_{t} | \dot{\Lambda}(-\boldsymbol{x}_{it}'\beta_{i}^{g}(y_{1})) - \dot{\Lambda}(-\boldsymbol{x}_{it}'\beta_{i}^{g}(y_{2})) | \| \boldsymbol{x}_{it} [g(\boldsymbol{z}_{i}) - \boldsymbol{z}_{i}]' \| \leq C |y_{1} - y_{2}|. \end{split}$$

(ii) There is C > 0, for all $\epsilon > 0$,

$$\begin{split} \sup_{|y_1-y_2|<\epsilon} \frac{|\mathsf{Var}_t(d_{\gamma,i}(y_1)) - \mathsf{Var}_t(d_{\gamma,i}(y_2))|}{M(y_1,y_2)} &\leq C\epsilon \\ \sup_{|\tau_1-\tau_2|<\epsilon} \frac{|\mathsf{Var}_t(p_{\gamma,i}(\tau_1)) - \mathsf{Var}_t(p_{\gamma,i}(\tau_2))|}{M_2(\tau_1,\tau_2)} &\leq C\epsilon \\ \mathbb{E}_t \left[\sup_{|y_1-y_2|<\epsilon} \frac{|d_{\gamma,i}(y_1) - d_{\gamma,i}(y_2)|^4}{M(y_1,y_2)^2} \right] &< C\epsilon. \end{split}$$

 $\label{eq:where M} where \ M(y_1,y_2) = \mathsf{Var}_t(d_{\gamma,i}(y_1))^{1/2} \mathsf{Var}_t(d_{\gamma,i}(y_2))^{1/2} \ \ and \ \ M_2(\tau_1,\tau_2) = \mathsf{Var}_t(p_{\gamma,i}(\tau_1))^{1/2} \mathsf{Var}_t(p_{\gamma,i}(\tau_2))^{1/2}.$

We present the notation of $(d_{\gamma,i}, d_{\psi,i}, p_{\gamma,i}, p_{\psi,i})$ for all objects of interest in the appendix. The theorems below additionally require Assumptions C.2, C.3, which are based on some additional notation for the stationary distribution. We present them in the appendix.

Theorem 5.2. Suppose the assumptions of Theorem 5.1 and Assumptions 5.6-5.7, C.3 hold. Then for $F \in \{F_t, G_t, F_\infty, G_\infty\}$ and $\widehat{F} \in \{\widehat{F}_t, \widehat{G}_t, \widehat{F}_\infty, \widehat{G}_\infty\}$, we have

$$\frac{\widehat{F}(\cdot) - F(\cdot)}{\upsilon_{NT}(\cdot)} \Rightarrow \mathbb{G}(\cdot)$$

where $v_{NT}^2(y) = \frac{1}{NT} \mathsf{Var}_t(d_{\psi,i}(y)) + \frac{1}{N} \mathsf{Var}_t(d_{\gamma,i}(y))$ and $\mathbb{G}(\cdot)$ is a centered Gaussian process with covariance kernel function

$$\lim_{N,T} \frac{v_{NT}^2(y_k, y_l)}{v_{NT}(y_k)v_{NT}(y_l)}, \quad v_{NT}^2(y_k, y_l) := \frac{1}{NT} \mathbb{E}_t d_{\psi,i}(y_k) d_{\psi,i}(y_l) + \frac{1}{N} \mathbb{E}_t d_{\gamma,i}(y_k) d_{\gamma,i}(y_l),$$

assuming that \lim_{NT} exists for each pair (y_k, y_l) .

Theorem 5.3. Suppose the assumptions of Theorem 5.2 and Assumption C.2 hold. Assume also, for all $F \in \{F_t, G_t, F_\infty, G_\infty\}$, F is continuously differentiable, whose density (denoted by \dot{F}) satisfies $\inf_{\tau} \inf_{|y-\phi(F,\tau)|< C} \dot{F}(y) > c$ for some C, c > 0.

Then for $QE \in \{QE_t, QE_{\infty}\}\ and\ \widehat{QE} \in \{\widehat{QE}_t, \widehat{QE}_{\infty}\},\$

$$\frac{\widehat{\mathsf{QE}}(\cdot) - \mathsf{QE}(\cdot)}{J_{NT}(\cdot)} \Rightarrow \mathbb{G}_{\mathsf{QE}}(\cdot),$$

where $J_{NT}^2(y) := J_{NT}^2(y,y)$, with

$$J_{NT}^{2}(y_{k}, y_{l}) := \frac{1}{NT} \mathbb{E}_{t} p_{\psi, i}(y_{k}) p_{\psi, i}(y_{l}) + \frac{1}{N} \mathbb{E}_{t} p_{\gamma, i}(y_{k}) p_{\gamma, i}(y_{l}),$$

and $\mathbb{G}_{\mathsf{QE}}(\cdot)$ is a centered Gaussian process with covariance kernel function

$$\lim_{N,T} \frac{J_{NT}^2(y_k, y_l)}{J_{NT}(y_k)J_{NT}(y_l)},$$

assuming that \lim_{NT} exists for each pair (y_k, y_l) .

5.4. **Discussion of asymptotic behavior.** To discuss the asymptotic behavior of the estimators, we closely examine the spot counterfactual effect $QE = QE_t$, estimated by $\widehat{QE} = \widehat{QE}_t$. We illustrate the complications that arise in our context and the need for a new inference method that is uniformly valid.

The asymptotic properties of other estimators are very similar. In this case, expansion (5.5) holds, with two leading terms $\frac{1}{\sqrt{T}}p_{\psi,i}$ and $p_{\gamma,i}$. The first term arises from the effect of estimating $\beta_i(y)$. The second term is due to the cross-sectional projection, and can be expressed as

$$p_{\gamma,i}(\tau) = \kappa^{II}(\tau) \cdot (a) + \kappa^{II}(\tau) \cdot (b) + \kappa^{0}(\tau) \cdot (c)$$

$$(a) = \mathbf{w}_{i}' S_{wz} \bar{G}(y_{1}) \gamma_{i}(y_{1})$$

$$(b) = \Lambda(-h_{it}(\mathbf{x}_{it})' \boldsymbol{\beta}_{i}^{g}(y_{1})) - \mathbb{E}_{t} \Lambda(-h_{it}(\mathbf{x}_{it})' \boldsymbol{\beta}_{i}^{g}(y_{1}))$$

$$(c) = \Lambda(-\boldsymbol{x}_{it}'\boldsymbol{\beta}_i(y_0)) - \mathbb{E}_t\Lambda(-\boldsymbol{x}_{it}'\boldsymbol{\beta}_i(y_0)),$$

where $y_1 = \phi(G_t, \tau)$ and $y_0 = \phi(F_t, \tau)$, and other related quantities such as $\kappa^{II}(\tau)$, $\kappa^0(\tau)$ and $\bar{G}(y_1)$ are given in the supplementary appendix, and for now we treat them as constants that do not affect the asymptotic behavior. The key feature of our asymptotic analysis is that we allow any or all of the three terms to be either equal to or arbitrarily close to zero, leading to the robustness on the magnitude of $\text{Var}_t(p_{\gamma,i}(\tau))$. Robustness on (a) is equivalent to robustness to the explanatory power in the random coefficient model $\beta_i(y) = \theta(y)w_i + \gamma_i(y)$, while being robust on either (b) or (c) admits cross-sectional homogeneous models as special cases. This may also vary across quantile levels τ . For instance, at some quantiles, the model might be homogeneous in which both (b) and (c) are exactly zero; at other quantiles, the model might be heterogeneous, leaving one or both of them being nonzero. In practice, the heterogeneity is unobservable, and we make no assumptions about it.

The weak convergence of Theorem 5.3 implies that for each fixed τ ,

$$\frac{\widehat{\mathsf{QE}}(\tau) - \mathsf{QE}(\tau)}{J_{NT}(\tau)} \to^d \mathcal{N}(0,1).$$

Consider a local sequence $\xi_{NT}(\tau) \geq 0$ and represent

$$p_{\gamma,i}(\tau) = \xi_{NT}(\tau)\bar{p}_{\gamma,i}(\tau)$$

where $\mathsf{Var}_t(\bar{p}_{\gamma,i}(\tau)) > c > 0$. So $\xi_{NT}^2(\tau)$ is the local rate of $\mathsf{Var}_t(p_{\gamma,i}(\tau))$, and

$$\widehat{\mathsf{QE}}(\tau) - \mathsf{QE}(\tau) = O_P(\frac{1}{\sqrt{NT}} + \frac{\xi_{NT}(\tau)}{\sqrt{N}}).$$

If $\xi_{NT}^2(\tau) > c$ for some constant c > 0, then

$$\sqrt{N} \mathsf{Var}_t(p_{\gamma,i}(\tau))^{-1/2} [\widehat{\mathsf{QE}}(\tau) - \mathsf{QE}(\tau)] \to^d \mathcal{N}(0,I).$$

The effect of the first-stage time series is absorbed by the cross-sectional regression. This leads to the usual \sqrt{N} - rate of convergence for two-step panel regressions. If, however, $\xi_{NT}^2(\tau) = o(T^{-1})$, then

$$\sqrt{NT} \mathsf{Var}_t(p_{\psi,i}(\tau))^{-1/2} [\widehat{\mathsf{QE}}(\tau) - \mathsf{QE}(\tau)] \to^d \mathcal{N}(0,I).$$

This occurs when the observed characteristic \mathbf{w}_i has almost full explanatory power of $\theta_i(\tau)$ and the model is cross-sectionally homogeneous at the quantile level τ . The effect of the first stage time series regression plays the leading role in the final estimator, and the rate of convergence is much faster.

While the above considers two special cases, $\xi_{NT}(y)$ can be any sequence on a compact set [0, C] that includes 0 as an admissive boundary point. This results in possibly varying rates of convergence for $\widehat{\mathsf{QE}}(\tau) - \mathsf{QE}(\tau)$ at various values of τ and data generating processes. This suggests the need for a uniform inferential method.

5.4.1. Uniform inference using cross-sectional bootstrap. The following result proves the validity of cross-sectional bootstrap in our setting, uniformly over a large class of data generating processes with varying degrees of coefficient heterogeneity.

Theorem 5.4. Suppose the assumptions of Theorem 5.1 hold for all probability sequences $\{P_T : T \geq 1\} \subset \mathcal{P}$, where the universal constants do not depend on the specific choice of P_T . Then uniformly for all $\{P_T : T \geq 1\} \subset \mathcal{P}$,

(i) For the confidence level 1-a, we have

$$P_T(\eta' \mathsf{vec}(\boldsymbol{\theta}(y)) \in \mathsf{CI}_a(y), \forall y \in \mathcal{Y}) \to 1 - a,$$

where $\mathsf{CI}_a(y) = \{m : |\widehat{\boldsymbol{\theta}}(y) - m| \leq q_a \widetilde{s}^*(y)\}$, and q_a and \widetilde{s}^* are defined corresponding to $(\boldsymbol{\theta}, \widehat{\boldsymbol{\theta}})$ using the cross-sectional bootstrap algorithm in Appendix A.

(ii) For
$$(F, \widehat{F}) \in \{(F_t, \widehat{F}_t), (G_t, \widehat{G}_t), (F_\infty, \widehat{F}_\infty), (G_\infty, \widehat{G}_\infty)\}$$

$$P_T(F(y) \in \mathsf{CI}_a(y), \forall \tau \in \mathcal{Y}) \to 1 - a.$$

where $\mathsf{CI}_a(y) = \{m : |\widehat{F}(y) - m| \leq q_a \widetilde{s}^*(y)\}$, and q_a and \widetilde{s}^* are defined corresponding to the specific (F, \widehat{F}) using the cross-sectional bootstrap algorithm in Appendix A.

(iii) For
$$(QE, \widehat{QE}) \in \{(QE_t, \widehat{QE}_t), (QE_{\infty}, \widehat{QE}_{\infty})\}$$

$$P_T(\mathsf{QE}(\tau) \in \mathsf{CI}_a(\tau), \forall \tau \in \mathcal{T}) \to 1 - a.$$

where $\mathsf{CI}_a(\tau) = \{m : |\widehat{\mathsf{QE}}(\tau) - m| \leq q_a \widetilde{s}^*(\tau)\}$, and q_a and \widetilde{s}^* are defined corresponding to the specific $(\mathsf{QE}, \widehat{\mathsf{QE}})$ using the cross-sectional bootstrap algorithm in Appendix A.

6. Simulation Evidence

We report finite-sample performances of our methods using simulations for two objects of interest: the projection parameters and the counterfactual treatment effects. Our simulation results illustrate the importance of bias correction and the uniform validity of our inference methods. The online appendix presents further simulation results using a calibrated model based on the PSID dataset.

Consider the following dynamic distribution regression model,

$$\Pr(y_{it} \le y \mid \mathcal{F}_{it}) = \Phi(y_{i(t-1)}\beta_i(y)),$$

$$\beta_i(y) = \theta(y)w_i + \theta(y)\bar{\gamma}_i, \quad \mathbb{E}(\bar{\gamma}_i \mid w_i) = 0.$$

with

$$\theta(y) = 3 \operatorname{sgn}(y-2)(y-2)^2$$
, for $y \in \mathcal{Y}$.

We set $\mathcal{Y} = \{1.7, 1.8, ..., 2.3\}$, where the two endpoints of \mathcal{Y} are chosen to avoid the estimation of extreme quantiles. The marginal probabilities $\Pr(y_{it} < 1.7)$ and $\Pr(y_{it} > 2.3)$ are both approximately 0.1. We generate the simulated data by independently drawing $(e_{it}, w_i, \bar{\gamma}_i)$ from:

$$e_{it} \sim \mathcal{N}(0, 1), \quad w_i \sim \text{Uniform}(1.5, 2.5), \quad \bar{\gamma}_i \sim \text{Uniform}(-0.5, 0.5).$$

Finally, y_{it} is initialized by $y_{i0} \sim \text{Uniform}(0.52, 1.52)$, and iteratively generated via

$$y_{it} = \theta^{-1} \left(\frac{e_{it}}{y_{i(t-1)}(w_i + \bar{\gamma}_i)} \right).$$

The parameters of this DGP are chosen so that $y_{i(t-1)}(w_i + \bar{\gamma}_i) > 0$ for all t almost surely. Therefore, $\Pr(y_{it} \leq y \mid \mathcal{F}_{it}) = \Phi(y_{i(t-1)}\beta_i(y))$ is satisfied.

Figure 6 plots the variance of $\gamma_i(y) = \theta(y)\bar{\gamma}_i$, the noise level of $\beta_i(y)$, across $y \in \mathcal{Y}$. By construction, $\mathsf{Var}(\gamma_i(y))$ degenerates at y = 2, and increases as y deviates from 2, which affects the rate of convergence for estimating $\theta(y)$. The right panel plots the true standard error of the estimator $\widehat{\theta}(y)$, along with three estimators: the proposed bootstrap standard error $se^*(y)$ and two additional plug-in estimators defined below. The plug-in methods are clearly not robust to changes in $\mathsf{Var}(\gamma_i(y))$ across y.

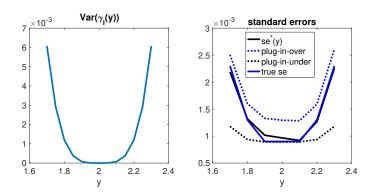


FIGURE 6.1. Left: $\text{Var}(\gamma_i(y))$. Right: estimated and true standard errors of $\widehat{\theta}(y)$ for $y \in M$ in the dynamic DR model. In the right panel, we plot four "standard errors" for $y \in \mathcal{Y}$ under N = T = 300. The true standard error is calculated as the standard deviation of $\widehat{\theta}(y)$ from 1,000 simulations, while the other three are calculated using a fixed simulation of data.

6.1. Coverage Probabilities of $\theta(y)$. We examine the coverage properties of $\theta(y)$ and compare five inferential methods: (i) *Proposed*: the proposed uniform inference procedure using the interquartile range described in Remark A.1. (ii) *No-debias*: this method does not debias, while all other steps are the same as the proposed method. We expect it to perform unsatisfactorily when $T \leq N$. (iii) *Conser-boot*: this method replaces Steps 4-5 of Algorithm A.1: Let q_{τ}^* be the $(1-\tau)$ th bootstrap quantile of

$$\left\{ \sup_{y \in \mathcal{Y}} |\eta' \mathsf{vec}(\widehat{\theta}_b^*(y) - \widehat{\theta}(y))| \right\}_{b=1}^B.$$

Compute the confidence band

$$[\eta' \mathsf{vec}(\widehat{\theta}(y)) - q_{\tau}^*, \eta' \mathsf{vec}(\widehat{\theta}(y)) + q_{\tau}^*].$$

Since the critical value q_{τ}^* is chosen for the worst case $y \in \mathcal{Y}$, we expect this method to be conservative. (iv) *Plug-in-over*: this method plugs in the estimated standard error, while assumes the second stage regression error to be non-degenerate. Specifically, it estimates the two components $V_{\psi}(y)$ and $V_{\gamma}(y)$ in the standard error, and constructs confidence band:

$$[\eta' \mathsf{vec}(\widehat{\theta}(y)) - q_{\tau}(\eta' \widehat{\Sigma}_{NT}(y) \eta)^{1/2}, \eta' \mathsf{vec}(\widehat{\theta}(y)) + q_{\tau}(\eta' \widehat{\Sigma}_{NT}(y) \eta)^{1/2}],$$

where

$$\widehat{\Sigma}_{NT}(y) = \frac{1}{NT}\widehat{V}_{\psi}(y) + \frac{1}{N}\widehat{V}_{\gamma}(y).$$

As noted above, the estimation error of $\widehat{V}_{\gamma}(y)$ is not negligible when $V_{\gamma}(y)$ is near the boundary so this approach should have an over coveraging probability. (iv) *Plug-in-under*: this method also plugs in the estimated standard error, but assumes that w_i fully explains $\beta_i(y)$, which is the standard treatment in the varying coefficient literature. Specifically, it replaces $\widehat{\Sigma}_{NT}(y)$ of the Plug-in-over method with

$$\widetilde{\Sigma}_{NT}(y) = \frac{1}{NT}\widehat{V}_{\psi}(y).$$

We expect the confidence band resulting from $\widetilde{\Sigma}_{NT}(y)$ would under-cover $\theta(y)$. The last two "plug-in" procedures estimate $V_{\psi}(y)$ and $V_{\gamma}(y)$ by:

$$\widehat{V}_{\psi}(y) = \frac{1}{N} \sum_{i=1}^{N} (S'_{wz} \boldsymbol{w}_{i} \boldsymbol{w}'_{i} S_{wz}) \otimes \left[\widehat{\mathbb{A}}_{y,1i} \Xi(y) \widehat{\mathbb{A}}_{y,1i} \right].$$

$$\widehat{V}_{\gamma}(y) = \frac{1}{N} \sum_{i=1}^{N} (S'_{wz} \boldsymbol{w}_{i} \boldsymbol{w}'_{i} S_{wz}) \otimes (\widehat{\gamma}_{i}(y) \widehat{\gamma}_{i}(y)')$$

where computing the estimators $\widehat{\mathbb{A}}_{y,1i}$ and $\widehat{\gamma}_i(y)$ are straightforward. Meanwhile, we apply the Newey-West type estimator $\Xi(y)$ to estimate $\mathbb{E}(\frac{1}{T}\sum_{s,t\leq T}\psi_{it}(y_k)\psi_{it}(y_l)'\mid W)$, which is given by, for the bandwidth L,

$$\Xi(y) := \frac{1}{T} \sum_{t=1}^{T} \widehat{\psi}_{it}(y) \widehat{\psi}_{it}(y)' + \frac{1}{T} \sum_{h=1}^{L} (1 - \frac{h}{L}) \sum_{t>h} [\widehat{\psi}_{it}(y) \widehat{\psi}_{i(t-h)}(y)' + \widehat{\psi}_{i(t-h)}(y) \widehat{\psi}_{it}(y)'].$$

Table 6.1 summarizes the coverage probabilities of $\{\theta(y) : y \in \mathcal{Y}\}$ where $\mathcal{Y} = \{1.7, 1.8, ..., 2.3\}$ out of 1,000 replications. The results are genearly as expected although the conservative bootstrap does not appear conservative.

		Methods						
T	N	Proposed	No-debias	Conser-boot	Plugin-over	Plugin-under		
50	300	0.942	0.576	0.944	0.994	0.894		
	400	0.945	0.440	0.952	0.998	0.899		
100	300	0.946	0.813	0.957	0.995	0.854		
	400	0.947	0.740	0.943	0.996	0.852		
200	300	0.951	0.914	0.954	0.975	0.632		
	400	0.958	0.883	0.947	0.970	0.621		

Table 6.1. Coverage Probabilities of $\{\theta(y): y \in \mathcal{Y}\}\$

6.2. Coverage probabilities for quantile treatment effects. We now investigate the performance of our proposed estimators of counterfactual QEs arising from the change of w_i , and the corresponding inferential methods. Specifically, we investigate how the analytical debiasing and the jack-knife debiasing help reduce the MSEs of the estimators and improve the coverage probabilities of the confidence intervals relative those without debiasing. We consider the QE_t at t = 1 of a counterfactual increase in w_i by the amount of 0.5 for all i and the consequent changes in $\beta_i(y)$, while keeping $y_{i,t-1}$ of each i unchanged. We set N = 200 and T = 50.

Table 6.2. QE_t at t=1

Estimator MSE $\times 10^{-6}$					95% CI Coverage						
quantiles	15%	25%	50%	75%	85%	15%	25%	50%	75%	85%	joint
No-debias	0.47	0.32	0.27	0.39	0.63	0.95	0.94	0.90	0.89	0.93	0.89
Analytical	0.44	0.32	0.24	0.29	0.47	0.92	0.93	0.89	0.95	0.92	0.91
Jackknife	0.45	0.31	0.24	0.28	0.47	0.94	0.94	0.91	0.96	0.94	0.94

The left panel of Table 6.2 reports the MSE of the three versions of our estimators for the QE at the 15%, 25%, 50%, 70% and 85% quantiles. The right panel reports the coverage rates of the 95% confidence intervals, first separately for each of the five quantiles separately, and then uniformly for the five quantiles together ("joint"). The CIs are constructed based on our cross-sectional bootstrap procedures in Algorithm A.3. The results illustrate that both the analytical debiasing and the jackknife debiasing improve the finite-sample performances of our QE estimators and CIs. The estimator MSEs under the analytical debiasing and the jackknife debiasing are uniformly lower than those without debiasing across all five quantiles. There is also a noticeable improvement in the coverage rates of the uniform CIs with debiasing.

7. Conclusion

We develop estimation and inference methods for dynamic distribution regression panel models that incorporate heterogeneity both within and between units. Our model can be employed in a large number of empirical settings. An empirical investigation of labor income processes illustrates some economic insights our approach can provide. We find that accounting for individual heterogeneity is important in studying the potential impact of taxes on future income and evaluating how the income distribution responds to increases in the education levels of subpopulations of the data. Individual heterogeneity is also important in understanding income mobility and poverty persistence.

In the econometric analysis, the unknown degree of heterogeneity affects both the rate of convergence and the asymptotic distribution, making them unknown and *continuously varying* across different assumptions on the heterogeneity. While analytical plug-in methods for inference break down when the degree of heterogeneity varies, we prove that a simple cross-sectional bootstrap method is uniformly valid for a large class of data generating processes including the case of homogeneous coefficients.

We could extend our model in several directions. For instance, we could explicitly include time fixed effects and covariates with homogeneous coefficients in the first stage. This could be useful in empirical applications which directly model an outcome variable with trends rather than the residuals. To reduce the number of estimated parameters, we could model the individual coefficients in HDR using factor structures as in Chernozhukov et al. (2018b). We could also reduce dimensionality by modeling the between and within heterogeneity though a pseudo-factor structure where the value y plays the role of time. For example, in the empirical application we can

model the persistence coefficient as $\rho_i(y) \approx \lambda_i' f_y$, where λ_i is a vector of loadings and f_y a vector of factors. Alternatively, we could use the grouped fixed effects approach of Bonhomme and Manresa (2015). Finally, while our focus here is a panel comprising repeated time series observations on the same unit our approach could be applied to a network setting in which there is contemporaneous dependence across units. We leave these extensions to future work.

APPENDIX A. THE BOOTSTRAP ALGORITHMS

In this section we introduce the bootstrap algorithm for confidence bands.

Algorithm A.1 (Confidence Band for Projections of Coefficients).

Step 0: Pick the confidence level p, number of bootstrap repetitions B, region \mathcal{Y} and a component of the linear projection. This amounts to selecting a vector $\boldsymbol{\eta}$ such that $\boldsymbol{\eta}' \text{vec}(\boldsymbol{\theta}(y))$ over $y \in \mathcal{Y}$ is the function of interest.

Step 1: For any $y \in \mathcal{Y}$, obtain the debiased DR coefficient estimates

$$\widehat{\boldsymbol{\beta}}(y) := \{\widehat{\boldsymbol{\beta}}_i(y) : i = 1, ..., N_{01}(y)\}$$

using (3.1), and the estimates of the linear projection, $\widehat{\boldsymbol{\theta}}(y)$, using (3.2).

Step 2: For any $y \in \mathcal{Y}$, let $\{(\widehat{\boldsymbol{\beta}}_i^*(y), \boldsymbol{w}_i^*, \boldsymbol{z}_i^*) : i = 1, ..., N_{01}(y)\}$ be a random sample with replacement from $\{(\widehat{\boldsymbol{\beta}}_i(y), \boldsymbol{w}_i, \boldsymbol{z}_i) : i = 1, ..., N_{01}(y)\}$. Compute

$$\widehat{\boldsymbol{\theta}}^{*}(y) = \sum_{i=1}^{N_{01}(y)} \widehat{\boldsymbol{\beta}}_{i}^{*}(y) \widehat{\boldsymbol{z}}_{i}^{*}(y)' \left(\sum_{i=1}^{N_{01}(y)} \widehat{\boldsymbol{z}}_{i}^{*}(y) \widehat{\boldsymbol{z}}_{i}^{*}(y)' \right)^{-1}$$

$$\widehat{m{z}}_i^*(y) := \sum_{j=1}^{N_{01}(y)} m{z}_j^* m{w}_j^{*'} \left(\sum_{j=1}^{N_{01}(y)} m{w}_j^* m{w}_j^{*'}
ight)^{-1} m{w}_i^*.$$

Step 3: Repeat Step 2 for B times to obtain $\{\widehat{\boldsymbol{\theta}}_b^*(y)\}_{b=1}^B$ for each $y \in \mathcal{Y}$.

Step 4: Let q_{τ} be the booststrap τ -quantile of

$$\left\{ \sup_{y \in \mathcal{Y}} \left| \frac{\boldsymbol{\eta}' \text{vec}(\widehat{\theta}_b^*(y) - \widehat{\boldsymbol{\theta}}(y))}{s^*(y)} \right| \right\}_{b=1}^{B}$$

where $s^*(y)$ could be either the bootstrap standard deviation or rescaled interquartile range of $\{\boldsymbol{\eta}' \text{vec}(\widehat{\boldsymbol{\theta}}_b^*(y))\}_{b=1}^B$. See remark A.1 below.

Step 5: Compute the asymptotic p-confidence band

$$\mathsf{CI}_{p}(\boldsymbol{\eta}'\mathsf{vec}(\boldsymbol{\theta}(y))) := [\boldsymbol{\eta}'\mathsf{vec}(\widehat{\boldsymbol{\theta}}(y)) - q_{\tau}s^{*}(y), \boldsymbol{\eta}'\mathsf{vec}(\widehat{\boldsymbol{\theta}}(y)) + q_{\tau}s^{*}(y)].$$

Remark A.1 (Standard Errors). We show in the appendix that the bootstrap standard deviation $s^*(y)$ is consistent, $(s^*(y) - \sigma(y))/\sigma(y) = o_P(1)$, uniformly in y, where $\sigma(y) = \sqrt{\eta' \Sigma_{NT}(y) \eta}$. The bootstrap interquartile range rescaled with the standard normal distribution is an alternative: $s^*(y) = (q^*_{.75}(y) - q^*_{.25}(y))/(z_{.75} - z_{.25})$, where q^*_p is the bootstrap p-quantile of $\eta' \text{vec}(\widehat{\boldsymbol{\theta}}^*_b(y) - \widehat{\boldsymbol{\theta}}(y))$ and z_p is the p-quantile of the standard normal. Our theory covers both cases.

For the actual and counterfactual distributions, it is convenient to express the estimator in (3.3) as

$$\widehat{G}_t(y) = \frac{1}{N} \sum_{i=1}^{N} \Psi_i(y; h(\boldsymbol{x}_{it}), \widehat{\boldsymbol{\beta}}_i^g(y))$$

with

$$\begin{split} \Psi_i(y; \boldsymbol{x}, \boldsymbol{b}) &= 1\{i \leq N_{01}(y)\}\Lambda(-\boldsymbol{x}'\boldsymbol{b}) + \frac{N_1(y)}{N} \\ &- 1\{i \leq N_{01}(y)\}\frac{1}{2T}\mathrm{tr}\left(\ddot{\Lambda}(-\boldsymbol{x}'\boldsymbol{b})\boldsymbol{x}\boldsymbol{x}'\widehat{\Sigma}_i(y)^{-1}\right), \end{split}$$

to simplify the notation.

Algorithm A.2 (Confidence Band for Actual and Counterfactual Distribution).

Step 0: Pick the confidence level p, number of bootstrap repetitions B, and region \mathcal{Y} .

Step 1: For each $y \in \mathcal{Y}$, obtain the debised estimate \widehat{G}_t from (3.3).

Step 2: Let $\{(\boldsymbol{x}_{it}^*, \widehat{\boldsymbol{\beta}}_i^*(y), \boldsymbol{w}_i^*, \boldsymbol{z}_i^*) : i = 1, ..., N_{01}(y)\}$ be a random sample with replacement from $\{(\boldsymbol{x}_{it}, \widehat{\boldsymbol{\beta}}_i(y), \boldsymbol{w}_i, \boldsymbol{z}_i) : i = 1, ..., N_{01}(y)\}$. Compute

$$\widehat{G}_t^*(y) = \frac{1}{N} \sum_{i=1}^N \Psi_i(y; h_{it}(\boldsymbol{x}_{it}^*), \widehat{\boldsymbol{\beta}}_i^{g*}(y), \quad \widehat{\boldsymbol{\beta}}_i^{g*}(y) = \widehat{\boldsymbol{\beta}}_i^*(y) + \widehat{\boldsymbol{\theta}}^*(y)[g(\boldsymbol{z}_i^*) - \boldsymbol{z}_i^*],$$

where $\widehat{\boldsymbol{\theta}}^*(y)$ is defined as in Step 2 of Algorithm A.1

Steps 3-5: The same as Steps 3-5 of Algorithm A.1, with $(\widehat{G}^*, \widehat{G})$ in place of $(\boldsymbol{\eta}' \text{vec}(\widehat{\boldsymbol{\theta}}^*), \boldsymbol{\eta}' \text{vec}(\widehat{\boldsymbol{\theta}}))$.

The bootstrap inference for the actual distribution $F_t(y)$ is a special case with $h(\boldsymbol{x}_{it}) = \boldsymbol{x}_{it}$ and $g(\boldsymbol{z}_i) = \boldsymbol{z}_i$. Finally, the algorithm below computes the confidence band for the quantile effects.

Algorithm A.3 (Confidence Bands for Quantile Effect).

- **Step 0:** Pick the confidence level p, number of bootstrap repetitions B, and region of quantile indexes \mathcal{T} .
- Step 1: For any $\tau \in \mathcal{T}$, obtain the estimate $\widehat{\mathsf{QE}}_t(\tau)$ using (3.5).
- **Step 2:** Compute the bootstrap draws of $\widehat{\mathsf{QE}}_t(\tau)$:
 - (1) Obtain \widehat{F}_t^* and \widehat{G}_t^* as in step 2 of Algorithm A.2. For \widehat{F}_t^* , set $h(\boldsymbol{x}_{it}) = \boldsymbol{x}_{it}$ and $g(\boldsymbol{z}_i) = \boldsymbol{z}_i$.
 - (2) For any $\tau \in \mathcal{T}$, calculate

$$\widehat{\mathsf{QE}}_t^*(\tau) = \widetilde{\phi}(\widehat{G}_t^*, \tau) - \widetilde{\phi}(\widehat{F}_t^*, \tau).$$

- **Steps 3-5:** The same as Steps 3-5 of Algorithm A.1, with $(\widehat{\mathsf{QE}}_t^*, \widehat{\mathsf{QE}}_t)$ in place of $(\boldsymbol{\eta}'\mathsf{vec}(\widehat{\theta}^*), \boldsymbol{\eta}'\mathsf{vec}(\widehat{\theta}))$.
- **Remark A.2** (Computation). The most computationally expensive task is the computation of coefficient estimates, which is conducted only in Step 1 of the algorithms.
- **Remark A.3** (Stationary Distributions and Effects). The bootstrap algorithms for stationary distributions and quantile effects are omitted because their steps are similar to the corresponding steps in Algorithms A.2 and A.3.

References

- Arellano, M., Blundell, R. and Bonhomme, S. (2017). Earnings and consumption dynamics: a nonlinear panel data framework. *Econometrica* **85** 693–734.
- Arellano, M. and Bond, S. (1991). Some tests of specification for panel data: Monte carlo evidence and an application to employment equations. *The Review of Economic Studies* **58** 277–297.
- Arellano, M. and Bonhomme, S. (2012). Identifying distributional characteristics in random coefficients panel data models. *The Review of Economic Studies* **79** 987–1020.
- Arellano, M. and Hahn, J. (2007). Understanding bias in nonlinear panel models: Some recent developments. *Econometric Society Monographs* **43** 381.
- Arellano, M. and Weidner, M. (2017). Instrumental variable quantile regressions in large panels with fixed effects. *Unpublished manuscript*.
- BONHOMME, S. and MANRESA, E. (2015). Grouped patterns of heterogeneity in panel data. *Econometrica* 83 1147–1184.

- Champernowne, D. G. (1953). A model of income distribution. *The Economic Journal* **63** 318–351.
- Chen, S. (2021). Quantile regression with group-level treatments. Working Paper.
- Chernozhukov, V., Fernández-Val, I. and Galichon, A. (2010). Quantile and probability curves without crossing. *Econometrica* **78** 1093–1125.
- CHERNOZHUKOV, V., FERNÁNDEZ-VAL, I. and MELLY, B. (2013). Inference on counterfactual distributions. *Econometrica* 81 2205–2268.
- CHERNOZHUKOV, V., FERNANDEZ-VAL, I. and WEIDNER, M. (2018a). Network and panel quantile effects via distribution regression. arXiv preprint:1803.08154.
- Chernozhukov, V., Hansen, C., Liao, Y. and Zhu, Y. (2018b). Inference for heterogeneous effects using low-rank estimation of factor slopes. arXiv preprint arXiv:1812.08089.
- CHETVERIKOV, D., LARSEN, B. and PALMER, C. (2016). Iv quantile regression for group-level treatments, with an application to the distributional effects of trade. *Econometrica* 84 809–833.
- DHAENE, G. and JOCHMANS, K. (2015). Split-panel jackknife estimation of fixed-effect models. *The Review of Economic Studies* **82** 991–1030.
- Fernández-Val, I. (2009). Fixed effects estimation of structural parameters and marginal effects in panel probit models. *Journal of Econometrics* **150** 71–85.
- FERNÁNDEZ-VAL, I. and LEE, J. (2013). Panel data models with nonadditive unobserved heterogeneity: Estimation and inference. *Quantitative Economics* 4 453–481.
- FERNÁNDEZ-VAL, I. and WEIDNER, M. (2016). Individual and time effects in nonlinear panel models with large n, t. *Journal of Econometrics* **192** 291–312.
- FERNÁNDEZ-VAL, I. and WEIDNER, M. (2018). Fixed effects estimation of large-t panel data models. *Annual Review of Economics* **10** 109–138.
- Foresi, S. and Peracchi, F. (1995). The conditional distribution of excess returns: An empirical analysis. *Journal of the American Statistical Association* **90** 451–466.
- Galvao, A. (2011). Quantile regression for dynamic panel data with fixed effects. Journal of Econometrics 164 142–157.
- Galvao, A. and Kato, K. (2016). Smoothed quantile regression for panel data. Journal of Econometrics 193 92–112.
- Gonçalves, S. and Kaffo, M. (2015). Bootstrap inference for linear dynamic panel data models with individual fixed effects. *Journal of Econometrics* **186** 407–426.

- Gu, J. and Koenker, R. (2017). Unobserved heterogeneity in income dynamics: An empirical bayes perspective. *Journal of Business & Economic Statistics* **35** 1–16.
- Hahn, J. and Kuersteiner, G. (2011). Bias reduction for dynamic nonlinear panel models with fixed effects. *Econometric Theory* 27 1152–1191.
- Hahn, J. and Newey, W. (2004). Jackknife and analytical bias reduction for nonlinear panel models. *Econometrica* **72** 1295–1319.
- Hamilton, J. D. (2020). Time series analysis. Princeton university press.
- HART, P. E. (1976). The dynamics of earnings, 1963-1973. *The Economic Journal* **86** 551–565.
- Hausman, J. A. and Taylor, W. E. (1981). Panel data and unobservable individual effects. *Econometrica: Journal of the Econometric society* 1377–1398.
- HIRANO, K. (2002). Semiparametric bayesian inference in autoregressive panel data models. *Econometrica* **70** 781–799.
- HSIAO, C. and PESARAN, M. H. (2008). Random coefficient models. In *The econometrics of panel data*. Springer, 185–213.
- Hu, Y., Moffitt, R. and Sasaki, Y. (2019). Semiparametric estimation of the canonical permanent-transitory model of earnings dynamics. *Quantitative Economics* 10 1495–1536.
- KAFFO, M. (2014). Bootstrap inference for nonlinear dynamic panel data models with individual fixed effects. Tech. rep., mimeo.
- Kapetanios, G. (2008). A bootstrap procedure for panel data sets with many cross-sectional units. *The Econometrics Journal* **11** 377–395.
- Kato, K., Galvao, A. F. and Montes-Rojas, G. V. (2012). Asymptotics for panel quantile regression models with individual effects. *Journal of Econometrics* **170** 76–91.
- Koenker, R. (2004). Quantile regression for longitudinal data. *Journal of Multivariate Analysis* **91** 74–89.
- LILLARD, L. A. and WILLIS, R. J. (1978). Dynamic aspects of earning mobility. *Econometrica* **46** 985–1012.
- MOFFITT, R. and ZHANG, S. (2018). Income volatility and the psid: Past research and new results. In *AEA Papers and Proceedings*, vol. 108.
- Mundlak, Y. (1978). On the pooling of time series and cross section data. Econometrica: journal of the Econometric Society 69–85.

- NEYMAN, J. and Scott, E. (1948). Consistent estimates based on partially consistent observations. *Econometrica* **16** 1–32.
- NICKELL, S. J. (1981). Biases in dynamic models with fixed effects. *Econometrica* **49** 1417–26.
- OKUI, R. and YANAGI, T. (2019). Panel data analysis with heterogeneous dynamics. Journal of Econometrics 212 451–475.
- PHILLIPS, P. C. B. and MOON, H. (1999). Linear regression limit theory for nonstationary panel data. *Econometrica* **67** 1057–1111.
- PSID, I. F. S. R., SURVEY RESEARCH CENTER (2020). Panel study of income dynamics, public use dataset.
- SHORROCKS, A. F. (1976). Income mobility and the markov assumption. *The Economic Journal* 86 566–578.
- Su, L., Shi, Z. and Phillips, P. C. (2016). Identifying latent structures in panel data. *Econometrica* 84 2215–2264.
- SWAMY, P. A. (1970). Efficient inference in a random coefficient regression model. Econometrica: Journal of the Econometric Society 311–323.
- Zhang, Y., Wang, H. J. and Zhu, Z. (2019). Quantile-regression-based clustering for panel data. *Journal of Econometrics* **213** 54–67.

SUPPLEMENT TO "DYNAMIC HETEROGENEOUS DISTRIBUTION REGRESSION PANEL MODELS, WITH AN APPLICATION TO LABOR INCOME PROCESSES"

IVÁN FERNÁNDEZ-VAL, WAYNE YUAN GAO, YUAN LIAO, AND FRANCIS VELLA

ABSTRACT. The supplement contains additional simulations, definitions of the analytical bias estimators, technical assumptions, and all proofs.

Contents

Appe	ndix B.	Additional Simulation Results	2
B.1.	Design 2	2: Calibrated Model	2
B.2.	Dynami	c probit model	3
Appe	ndix C.	Technical Details	4
C.1.	Debiase	d estimators for $\boldsymbol{\beta}_i(y)$	4
C.2.	The cou	interfactual distribution of stationary distribution	6
C.3.	Definition	ons of leading terms in expansions	7
C.4.	Further	technical conditions	8
Appe	ndix D.	Theories for the debiased estimators $\widehat{\beta}_i$	9
D.1.	Asympt	otic expansion for $\widehat{\beta}_i$	10
D.2.	Technic	al lemmas	14
Appe	ndix E.	Proof of Theorem 5.1	16
E.1.	A high-l	evel weak convergence result	16
E.2.	Proof of	Theorem 5.1	19
Appe	ndix F.	Proof of Theorem 5.2	26
F.1.	The fun	ctional $\vartheta^g(y) = \mathbb{E}_t f(\boldsymbol{\beta}_i(y), \boldsymbol{\theta}(y), D_{it})$	27
F.2.	Proof of	Theorem 5.2	32
Appe	ndix G.	Proof of Theorem 5.3: the Counterfactual QE	33
Appe	ndix H.	Proof of Theorem 5.4: Bootstrap Validity	37
H.1.	Boostra	p weak convergence	37
H.2.	Proof of	Theorem 5.4 (i): coverage of $\boldsymbol{\theta}(y)$	41
H.3.	Proof of	Theorem 5.4 (ii): coverage of cross-section distributions	45

Date: This draft: April 13, 2022.

APPENDIX B. ADDITIONAL SIMULATION RESULTS

B.1. **Design 2:** Calibrated Model. Next, we simulate a dynamic distribution regression model from a heterogeneous-coefficient autoregressive model with calibrated parameters using the PSID data.

Specifically, using the empirical data, we first estimate the following model

$$Y_{i,t} = -\beta_{0i} - \beta_{1i}Y_{i,t-1} + \sigma\epsilon_{it}, \tag{B.1}$$

for each in-sample individual i to calibrate β_{0i}, β_{1i} and σ , which we then use to calibrate the second-stage model parameters $(\theta_{00}, \theta_{01}, \theta_{10}, \theta_{11})$ and σ_0, σ_1 by running the regressions

$$\beta_{0,i} = \theta_{00} + w'_{1i}\theta_{01} + \sigma_0 \gamma_{0,i},$$

$$\beta_{1,i} = \theta_{10} + w'_{1i}\theta_{11} + \sigma_1 \gamma_{1,i}.$$
(B.2)

where $Y_{i,t}$ is the outcome variables (residual log income), and w_{1i} is the vector of individual characteristics consisting of the variables edu, race, birth, and initialsalary.

Letting $x_{it} := (1, Y_{i,t-1})'$, $w_i := (1, w'_{1i})'$ and assume $\epsilon_{it} \sim \mathcal{N}(0, 1)$, we may then rewrite (B.1) and (B.2) into the following heterogeneous dynamic distribution regression model

$$P(Y_{i,t} \leq y | x_{it}) = \Phi\left(\widetilde{\beta}_{0,i}(y) + \widetilde{\beta}_{1,i}(y) Y_{i,t-1}\right)$$

where

$$\widetilde{\beta}_{0,i}(y) := \frac{y + \beta_{0,i}}{\sigma} = \widetilde{\theta}_0(y)' w_i + \sigma_0 \gamma_{0,i},$$

$$\widetilde{\beta}_{1,i}(y) := \frac{\beta_{1,i}}{\sigma} = \widetilde{\theta}_1(y)' w_i + \sigma_1 \gamma_{1,i},$$

$$\widetilde{\theta}_0(y) := \left(\frac{y + \theta_{00}}{\sigma}, \frac{\theta_{01}}{\sigma}\right)',$$

$$\widetilde{\theta}_1(y) := \left(\frac{\theta_{10}}{\sigma}, \frac{\theta_{11}}{\sigma}\right)'.$$
(B.3)

	Estimator MSE $\times 10^{-2}$					
Quantiles	15%	25%	50%	75%	85%	
No-debias	0.015	0.015	0.022	0.019	0.015	
Analytical	0.012	0.07	0.016	0.016	0.015	
Jackknife	1.99	1.54	1.48	1.76	2.03	

Table B.1. QTE of Increasing edu by 1

We then simulate $Y_{i,t}$ according to models (B.1) and (B.2) based on the calibrated values of β , σ , σ_0 and σ_1 and calculate the implied distribution regression parameters $\widetilde{\beta}_{0,i}(y)$, $\widetilde{\beta}_{1,i}(y)$, $\widetilde{\theta}_0(y)$ and $\widetilde{\theta}_1(y)$ based on (B.3), and apply the estimation methods we proposed in this paper to estimate the quantile treatment effects of a counterfactual increase of edu_i (education) by 1 year for every individual in the sample.

Table B.1 reports the results about the MSEs of our proposed estimators, one using analytical debiasing ("Analytical") and one using jackknife debiasing ("Jackknife"), in comparison with the estimator without debiasing ("No-debias"). Here we note that, while the estimator with analytical debiasing performs well and generally better than the one with no debiasing, the jackknife debiased estimator suffers from notably larger MSEs. The main reason underlying the problem with jackknife debiasing here is a drastic worsening of the split-sample estimator on half of time periods, which seems to come from a reduction in the variations of the outcome variable. This suggests that the anlaytical debiasing be used when the number of time periods is relatively small.

B.2. Dynamic probit model. We also consider a dynamic probit model

$$P(y_{i,t+1}(y) = 1 | y_{i,t}(y), \beta_i(y)) = \Phi(y_{i,t}(y)\beta_i(y) + 0.1)$$

$$\beta_i(y) = \theta(y)w_{1,i} + 0.3w_{2,i} + \theta(y)\bar{\gamma}_i.$$

The outcome variable depends on $y \in (0, 1)$ through the coefficient $\beta_i(y)$. We independently simulate the relevant variables and the initial $y_{i,0}$ as follows:

$$(w_{1,i}, w_{2,i}, \bar{\gamma}_i) \sim \text{Uniform}(-0.5, 0.5), \quad y_{i,0}(y) \sim \text{Bernoulli}(0.7).$$

As for the coefficient function, we take $\theta(y) = 0.5/T^{2y^2}$ which is strictly decreasing and depends on T. Note that

$$\Sigma_{NT}(y) pprox egin{cases} rac{1}{NT}V_{\psi}(y), & y
ightarrow 1 \ rac{1}{N} 3 {
m Var}(ar{\gamma}_i), & y
ightarrow 0 \end{cases}.$$

4 IVÁN FERNÁNDEZ-VAL, WAYNE YUAN GAO, YUAN LIAO, AND FRANCIS VELLA

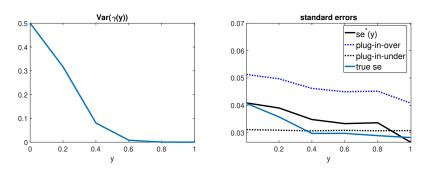
Hence the convergence rate of $\Sigma_{NT}(y)$ varies as y approaches to either boundary of its support. Also note that $|\beta_i(y)| < 0.65$ almost surely so $Y_{it}(y)$ is stationary.

Table B.2 reports the coverage probabilities of the confidence band for $\{\theta(y): y \in M\}$, where $M = \{0, 0.2, ..., 1\}$. The three bootstrap based methods: proposed, nodebias and conservative bootstrap, perform overall satisfactorily, while the two plugin methods are either very conservative or under-coveraging. In addition, Figure B.1 plots the true and estimated standard errors of $\widehat{\theta}(y)$. As expected, the two plugin standard errors are not uniformly good.

		I		3.6.1.1			
		Methods					
T	N	Proposed	No-debias	Conser-boot	Plugin-over	Plugin-under	
·							
200	300	0.947	0.945	0.950	0.996	0.894	
	400	0.961	0.956	0.954	0.995	0.910	
250	300	0.945	0.940	0.943	0.997	0.886	
	400	0.951	0.948	0.949	0.997	0.909	
300	300	0.950	0.951	0.959	0.996	0.894	
	400	0.953	0.947	0.953	0.996	0.886	

TABLE B.2. Coverage Probabilities of $\{\theta(y): y \in M\}$ in dynamic probit model

FIGURE B.1. $Var(\gamma_i(y))$ and estimated and true standard errors of $\widehat{\theta}(y)$ for $y \in M$ in the dynamic probit model. N = 400, T = 300.



APPENDIX C. TECHNICAL DETAILS

C.1. **Debiased estimators for** $\beta_i(y)$. First of all, recall that $N_0(y)$ is the number of indexes i for which $y < \underline{y}_i$, $N_1(y)$ be the number of indexes i for which $y \ge \overline{y}_i$, and $N_{01}(y) = N - N_0(y) - N_1(y)$, that is the number of indexes i for which $\widetilde{\beta}_i(y)$ exists.

In addition, the imposed assumptions ensure that with probability approaching one, the following event holds:

For all $y \in \mathcal{Y}$, and all i = 1, ..., N, we have $\min_{t \leq T} y_{it} < y < \max_{t \leq T} y_{it}$.

Under this event, $N_0(y) = N_1(y) = 0$ and $N_{01}(y) = N$ for all $y \in \mathcal{Y}$. So throughout the technical proofs, we condition on this event, which would not affect the asymptotic results.

C.1.1. Analytical Debias. The initial estimator can be expanded as

$$\widetilde{\boldsymbol{\beta}}_{i}(y) - \boldsymbol{\beta}_{i}(y) = -\mathbb{A}_{1i}(y)\nabla Q_{y,i}(\boldsymbol{\beta}_{i}(y)) - \frac{1}{T}B_{i,1T}(y) - \frac{1}{T}B_{i,2T}(y) + R_{i}(y)$$

where $\mathbb{A}_{1i} = [\nabla^2 \mathbb{E} Q_{y,i}(\boldsymbol{\beta}_i(y))]^{-1}$, $\nabla Q_{y,i}(\boldsymbol{\beta}_i(y)) = -\frac{1}{T} \sum_{t=1}^T \psi_{it}(y)$ and $R_i(y)$ is the higher order term. To describe the first-order biases $B_{i,1T}(y)$ and $B_{i,2T}(y)$, write $A_{1i} = [\nabla^2 Q_{y,i}(\boldsymbol{\beta}_i(y))]^{-1}$, $A_{2i} = \nabla^3 Q_{y,i}(\boldsymbol{\beta}_i(y))$, and $\mathbb{A}_{2i} = \nabla^3 \mathbb{E} Q_{y,i}(\boldsymbol{\beta}_i(y))$. Then

$$\mathbb{A}_{1i}\sqrt{T}\nabla Q_{y,i}(\boldsymbol{\beta}_{i}(y)) = \frac{1}{\sqrt{T}}\sum_{t}\mathbb{A}_{1i}\psi_{it}(y), \quad \sqrt{T}[A_{1i}^{-1} - \mathbb{A}_{1i}^{-1}] = \frac{1}{\sqrt{T}}\sum_{t}\varpi_{it}^{2}(y).$$

Here $\varpi_{it}^2(y)$ is $\dim(\beta_i) \times \dim(\beta_i)$. Let $\varpi_{it,k}^2(y)$ be its k th column and

$$V_{i,k}(y) := \operatorname{Var} \left[\frac{1}{\sqrt{T}} \sum_t \ell_{it} \right] = \begin{pmatrix} M_1(y) & M_{2,k}(y)' \\ M_{2,k}(y) & M_{3k}(y) \end{pmatrix}, \quad \ell_{it} := \begin{pmatrix} \mathbb{A}_{1i} \psi_{it}(y) \\ \varpi_{it,k}^2(y) \end{pmatrix}.$$

Then

$$B_{i,1T}(y) = \frac{1}{2} \mathbb{A}_{1i} \mathbb{A}_{2i} \operatorname{vec}(M_1(y))$$

$$B_{i,2T}(y) = -\mathbb{A}_{1i} \begin{pmatrix} \operatorname{tr}(M_{2,1}(y)) \\ \vdots \\ \operatorname{tr}(M_{2,\dim(\beta_i)}(y)) \end{pmatrix}. \tag{C.1}$$

Hence we can estimate $B_{i,1T}(y)$ and $B_{i,2T}(y)$ by replacing $V_{i,k}(y)$ by its estimator $\widehat{V}_{i,k}(y)$; the latter can be obtained by the Newey-West truncation.

$$\widehat{V}_{i,k}(y) = \frac{1}{T} \sum_{t=1}^{T} \widehat{\ell}_{it} \widehat{\ell}'_{it} + \frac{1}{T} \sum_{h=1}^{L} \sum_{t>h} [\widehat{\ell}_{it} \widehat{\ell}'_{i(t-h)} + \widehat{\ell}_{i(t-h)} \widehat{\ell}'_{it}].$$

Let $\widehat{B}_{i,1T} = \frac{1}{2} \widehat{\mathbb{A}}_{1i} \widehat{\mathbb{A}}_{2i} \text{vec}(\widehat{M}_1(y))$ and $\widehat{B}_{i,2T}$ be defined as $B_{i,2T}(y)$ with \mathbb{A}_{1i} and $M_{2,k}(y)$ replaced with their estimates.

C.1.2. *Jackknife Debias*. Alternative to the analytical debias, we can also employ the sample-splitting Jackknife debias to remove the higher order bias, which was used for instance, by Dhaene and Jochmans (2015); Okui and Yanagi (2019).

Randomly split $\{1,...,T\} = \mathcal{I} \cup \mathcal{I}^c$, so that $|\mathcal{I}| = T/2$. Let $\widetilde{\beta}_{i,\mathcal{I}}(y)$ be the same estimated $\boldsymbol{\beta}_i(y)$, but using data only for $t \in \mathcal{I}$. Similarly, let $\widetilde{\beta}_{i,\mathcal{I}^c}(y)$ be the estimated $\boldsymbol{\beta}_i(y)$, but using data only for $t \in \mathcal{I}^c$. Let

$$\bar{\beta}_i(y) = \frac{1}{2} [\widetilde{\beta}_{i,\mathcal{I}}(y) + \widetilde{\beta}_{i,\mathcal{I}^c}(y)].$$

Then the Jackknife debiased estimator is defined as:

$$\widehat{\boldsymbol{\beta}}_i(y) = 2\widetilde{\boldsymbol{\beta}}_i(y) - \bar{\beta}_i(y).$$

C.2. The counterfactual distribution of stationary distribution.

C.2.1. The model. We recall that the stationary distribution is defined as $F_{\infty}(y) = \mathbb{E}[F_{i,\infty}(y)]$, where $F_{i,\infty}(y) = \sum_{k:y_i^k \leq y} \pi_{ik}$; the ergodic probabilities $\boldsymbol{\pi}_i = (\pi_{i1}, \dots, \pi_{iK})$ are

$$oldsymbol{\pi}_i = (oldsymbol{A}_i'oldsymbol{A}_i)^{-1}oldsymbol{A}_i'oldsymbol{e}_{K+1}, \quad oldsymbol{A}_i = \left(egin{array}{c} oldsymbol{I}_K - oldsymbol{P}_i \ oldsymbol{1}' \end{array}
ight)$$

and e_{K+1} is the (K+1)th column of I_{K+1} . Also, P_i is a $K \times K$ matrix with element

$$P_{i,jk} = \Pr(y_{it} = y_i^j \mid y_{i(t-1)} = y_i^k, \mathcal{F}_{it}) = \Lambda\left(-\boldsymbol{x}_i^{k'}\beta_i(y_i^j)\right) - 1(j > 1)\Lambda\left(-\boldsymbol{x}_i^{k'}\beta_i(y_i^{j-1})\right).$$

Hence we can write

$$F_{\infty}(y) = \mathbb{E}f_i(\boldsymbol{\beta}_i, y)$$

where $\boldsymbol{\beta}_i = \text{vec}(\beta_i(y_i^1), ..., \beta_i(y_i^K))$ and

$$f_i(\boldsymbol{\beta}_i, y) = \sum_{k=1}^K 1\{y_i^k \le y\} e_k' G_i(\boldsymbol{\beta}_i), \quad G_i(\boldsymbol{\beta}_i) = (\boldsymbol{A}_i' \boldsymbol{A}_i)^{-1} \boldsymbol{A}_i' e_{K+1}.$$

The counterfactual stationary distribution is defined as

$$G_{\infty}(y) = \mathbb{E}f_i(\boldsymbol{\beta}_i, \boldsymbol{\theta}_i, y), \quad \boldsymbol{\theta}_i = \text{vec}(\theta(y_i^1), ..., \theta(y_i^K)),$$

where

6

$$f_i(\boldsymbol{\beta}_i, \boldsymbol{\theta}_i, y) = \sum_{k=1}^K 1\{y_i^k \le y\} \boldsymbol{e}_k' (\boldsymbol{A}_i(\boldsymbol{\beta}_i, \boldsymbol{\theta}_i)' \boldsymbol{A}_i(\boldsymbol{\beta}_i, \boldsymbol{\theta}_i))^{-1} \boldsymbol{A}_i(\boldsymbol{\beta}_i, \boldsymbol{\theta}_i)' \boldsymbol{e}_{K+1}$$

and $\boldsymbol{A}_i(\boldsymbol{\beta}_i,\boldsymbol{\theta}_i)$ is defined as \boldsymbol{A}_i but with $\boldsymbol{\beta}_i$ replaced by

$$\beta_i^g = \text{vec}(\beta_i(y_i^k) + \theta(y_i^k)(g(z_i) - z_i) : k = 1, ..., K).$$

C.2.2. The Estimators of stationary distributions. Under the condition that $\Lambda\left(-\boldsymbol{x}_{i}^{k'}\beta_{i}(y_{i}^{j})\right)=1$ for j=K, we have

$$\widehat{F}_{\infty}(y) = \frac{1}{N} \sum_{i=1}^{N} f_i(\widehat{\boldsymbol{\beta}}_i, y) - \frac{1}{T} \frac{1}{N} \sum_{i=1}^{N} \widehat{B}_{\boldsymbol{\pi}_i}$$

where $\widehat{B}_{\boldsymbol{\pi}_i} = \frac{1}{2} \operatorname{tr} \left[\partial_{\beta}^2 f_i(\widehat{\boldsymbol{\beta}}_i, y) \frac{1}{T} \sum_t \widehat{\boldsymbol{Z}}_{it} \widehat{\boldsymbol{Z}}_{it}' \right]$ and

$$\widehat{\boldsymbol{Z}}_{it} = \text{vec}(\widehat{\mathbb{A}}_{1i}(y_i^1)\widehat{\psi}_{it}(y_i^1),...,\widehat{\mathbb{A}}_{1i}(y_i^K)\widehat{\psi}_{it}(y_i^K)).$$

Similarly, we estimate G_{∞} by the following bias-corrected estimator:

$$\widehat{G}_{\infty}(y) = \frac{1}{N} \sum_{i} f_{i}(\widehat{\boldsymbol{\beta}}_{i}, \widehat{\boldsymbol{\theta}}_{i}, y) - \frac{1}{2NT} \sum_{i} \operatorname{tr} \left[\partial_{\beta}^{2} f_{i}(\widehat{\boldsymbol{\beta}}_{i}, \widehat{\boldsymbol{\theta}}_{i}, y) \frac{1}{T} \sum_{i} \widehat{\boldsymbol{Z}}_{it} \widehat{\boldsymbol{Z}}_{it}' \right].$$

C.3. **Definitions of leading terms in expansions.** We shall show that

$$\begin{split} \widehat{F}_{t}(y) - F_{t}(y) &= \frac{1}{N} \sum_{i=1}^{N} \left[\frac{1}{\sqrt{T}} d_{\psi,i}^{0}(y) + d_{\gamma,i}^{0}(y) \right] + o_{P}(\zeta_{NT}(y)) \\ \widehat{G}_{t}(y) - G_{t}(y) &= \frac{1}{N} \sum_{i=1}^{N} \left[\frac{1}{\sqrt{T}} d_{\psi,i}^{II}(y) + d_{\gamma,i}^{II}(y) \right] + o_{P}(\zeta_{NT}(y)) \\ \widehat{F}_{\infty}(y) - F_{\infty}(y) &= \frac{1}{N} \sum_{i=1}^{N} \left[\frac{1}{\sqrt{T}} d_{\psi,i}^{\infty}(y) + d_{\gamma,i}^{\infty}(y) \right] + o_{P}(\zeta_{NT}(y)) \\ \widehat{G}_{\infty}(y) - G_{\infty}(y) &= \frac{1}{N} \sum_{i=1}^{N} \left[\frac{1}{\sqrt{T}} d_{\psi,i}^{\infty,II}(y) + d_{\gamma,i}^{\infty,II}(y) \right] + o_{P}(\zeta_{NT}(y)) \\ \widehat{QE}_{t}(\tau) - QE_{t}(\tau) &= \frac{1}{N} \sum_{i=1}^{N} \left[\frac{1}{\sqrt{T}} p_{\psi,i}^{II}(y) + p_{\gamma,i}^{II}(\tau) \right] + o_{P}(\bar{\zeta}_{NT}(\tau)) \\ \widehat{QE}_{\infty}(\tau) - QE_{\infty}(\tau) &= \frac{1}{N} \sum_{i=1}^{N} \left[\frac{1}{\sqrt{T}} p_{\psi,i}^{\infty,II}(y) + p_{\gamma,i}^{\infty,II}(\tau) \right] + o_{P}(\bar{\zeta}_{NT}(\tau)). \end{split}$$

The involved terms are defined as follows. We introduce some notation. Let

$$\pmb{Z}_{jt,i} = \text{vec}(\mathbb{A}_{1j}(y_i^1) \psi_{jt}(y_i^1),...,\mathbb{A}_{1j}(y_i^K) \psi_{jt}(y_i^K)). \quad \pmb{Z}_{it} := \pmb{Z}_{it,i}.$$

In addition, $q_{\infty,0}(\tau) = \phi(F_{\infty}, \tau)$, and $q_{\infty,II}(\tau) = \phi(G_{\infty}, \tau)$, and $\gamma_{j,i} = \text{vec}(\gamma_j(y_i^1), ..., \gamma_j(y_i^K))$.

$$d_{\psi,i}^{0}(y) := \frac{1}{\sqrt{T}} \sum_{t=1}^{T} \dot{\Lambda}(-\boldsymbol{x}_{it}'\boldsymbol{\beta}_{i}(y))\boldsymbol{x}_{it}'\boldsymbol{\Lambda}_{1i}(y)\psi_{it}(y),$$

$$d_{\psi,i}^{II}(y) = \frac{1}{\sqrt{T}} \sum_{t=1}^{T} [\boldsymbol{w}_{i}'S_{wz}\bar{G}(y) + \dot{\Lambda}(-h_{it}(\boldsymbol{x}_{it})'\boldsymbol{\beta}_{i}^{g}(y))\boldsymbol{x}_{it}']\boldsymbol{\Lambda}_{1i}(y)\psi_{it}(y)$$

IVÁN FERNÁNDEZ-VAL, WAYNE YUAN GAO, YUAN LIAO, AND FRANCIS VELLA

$$\begin{split} d_{\gamma,i}^{0}(y) &= \Lambda(-\mathbf{x}_{it}'\boldsymbol{\beta}_{i}(y)) - \mathbb{E}_{t}\Lambda(-\mathbf{x}_{it}'\boldsymbol{\beta}_{i}(y)) \\ d_{\gamma,i}^{II}(y) &= \mathbf{w}_{i}'S_{wz}\bar{G}(y)\gamma_{i}(y) + \Lambda(-h_{it}(\mathbf{x}_{it})'\boldsymbol{\beta}_{i}^{g}(y)) - \mathbb{E}_{t}\Lambda(-h_{it}(\mathbf{x}_{it})'\boldsymbol{\beta}_{i}^{g}(y)), \\ d_{\psi,i}^{\infty}(y) &:= -\partial_{\beta}f_{i}(\boldsymbol{\beta}_{i},y)'\frac{1}{\sqrt{T}}\sum_{t=1}^{T}\mathbf{Z}_{it}, \\ d_{\gamma,i}^{\infty}(y) &:= f(\boldsymbol{\beta}_{i},y) - \mathbb{E}f(\boldsymbol{\beta}_{i},y) \\ d_{\psi,j}^{\infty,II}(y) &:= -\frac{1}{\sqrt{T}}\sum_{t}\partial_{\beta}f_{j}(y)'\mathbf{Z}_{jt} + \frac{1}{\sqrt{T}}\sum_{t}H_{jt}(y)\mathbf{w}_{j}'S_{wz}, \quad H_{jt}(y) &:= \frac{1}{N}\sum_{i}\partial_{\theta}f_{i}(y)'\mathbf{Z}_{jt,i} \\ d_{\gamma,j}^{\infty,II}(y) &:= \frac{1}{N}\sum_{i}\partial_{\theta}f_{i}(\boldsymbol{\beta}_{i},\boldsymbol{\theta}_{i},y)'\gamma_{j,i}\mathbf{w}_{j}'S_{wz} + \frac{1}{N}\sum_{i}f(\boldsymbol{\beta}_{i},\boldsymbol{\theta}_{i},y) - \mathbb{E}f(\boldsymbol{\beta}_{i},\boldsymbol{\theta}_{i},y), \\ p_{\psi,i}^{II}(\tau) &= \kappa^{II}(\tau)d_{\psi,i}^{II}(\phi(G_{t},\tau)) + \kappa^{0}(\tau)d_{\psi,i}^{0}(\phi(F_{t},\tau)) \\ p_{\psi,i}^{\infty,II}(\tau) &= \kappa^{\infty,II}(\tau)d_{\psi,i}^{\infty,II}(\phi(G_{\infty},\tau)) + \kappa^{\infty}(\tau)d_{\psi,i}^{\infty}(\phi(F_{\infty},\tau)) \\ p_{\gamma,i}^{\infty,II}(\tau) &= \kappa^{\infty,II}(\tau)d_{\gamma,i}^{\infty,II}(\phi(G_{\infty},\tau)) + \kappa^{\infty}(\tau)d_{\gamma,i}^{\infty}(\phi(F_{\infty},\tau)). \\ \text{where } \bar{G}(y) &= -\mathbb{E}_{t}\dot{\Lambda}(-h_{it}(\mathbf{x}_{it})'\boldsymbol{\beta}_{i}^{g}(y))\text{vec}(\mathbf{x}_{it}(g(\mathbf{z}_{i})-\mathbf{z}_{i})'), \text{ and} \\ \kappa^{II}(\tau) &= \frac{-1}{\dot{G}_{t}(\phi(G_{\infty},\tau))}, \quad \kappa^{0}(\tau) &= \frac{1}{\dot{F}_{t}(\phi(F_{\infty},\tau))}. \end{aligned} \tag{C.2}$$

C.4. Further technical conditions. We additional assume the following assumptions.

Assumption C.1 (For Jackknife). (i) For each i, $\{(Y_{it}, \mathbf{x}_{it}) : t = 1, ..., T\}$ is serially strictly stationary.

(ii) Long-run covariance: write

$$\mu_{i,T}(y) := \frac{1}{\sqrt{T}} \sum_{t=1}^{T} (\psi_{it}(y)', \text{vec}(\varpi_{it}^2(y))').$$

Then almost surely, $\lim_{T\to\infty} \mathsf{Cov}(\mu_{i,T}(y))$ exists and

$$\max_{i} \sup_{y} \|\mathsf{Cov}(\mu_{i,T}(y)) - \lim_{T \to \infty} \mathsf{Cov}(\mu_{i,T}(y))\| = O(T^{-1/2}).$$

For the estimation of QE, we additionally require the following.

Assumption C.2 (For QE). There is C > 0, so that

$$\mathsf{Var}_{t}(d_{\gamma,i}^{0}(q_{0}(\tau))) + \mathsf{Var}_{t}(d_{\gamma,i}^{I}(q_{I}(\tau))) \leq C \mathsf{Var}_{t}(\kappa^{0}(\tau)d_{\gamma,i}^{0}(q_{0}(\tau)) + \kappa^{I}(\tau)d_{\gamma,i}^{I}(q_{I}(\tau)))$$

$$\mathsf{Var}_{t}(d_{\gamma,i}^{0}(q_{0}(\tau))) + \mathsf{Var}_{t}(d_{\gamma,i}^{II}(q_{II}(\tau))) \leq C \mathsf{Var}_{t}(\kappa^{0}(\tau)d_{\gamma,i}^{0}(q_{0}(\tau)) + \kappa^{II}(\tau)d_{\gamma,i}^{II}(q_{II}(\tau))).$$

Assumption C.3 (For stationary distributions). (i) For d = 1, 2, $\max_i \mathbb{E} \sup_y \|\partial_{\beta}^d f_i(\boldsymbol{\beta}_i, y)\|^2 < C$. Also

 $\max_i \mathbb{E} \sup_y \|\partial_{\beta}^d f_i(\boldsymbol{\beta}_i, \boldsymbol{\theta}_i, y)\|^2 < C \text{ and } \max_i \mathbb{E} \sup_y \|\partial_{\theta}^d f_i(\boldsymbol{\beta}_i, \boldsymbol{\theta}_i, y)\|^4 < C.$

(ii) For every y_1, y_2 , for d = 1, 2,

$$\mathbb{E} \sup_{|y_1 - y_2| \le \epsilon} \|\partial_{\beta}^d f_i(\boldsymbol{\beta}_i, y_1) - \partial_{\beta}^d f_i(\boldsymbol{\beta}_i, y_2)\|^4 \le C\epsilon^4$$

$$\mathbb{E} \sup_{|y_1 - y_2| \le \epsilon} \|\partial_{\beta}^d f_i(\boldsymbol{\beta}_i, \boldsymbol{\theta}_i, y_1) - \partial_{\beta}^d f_i(\boldsymbol{\beta}_i, \boldsymbol{\theta}_i, y_2)\|^4 \le C\epsilon^4$$

$$\mathbb{E} \sup_{|y_1 - y_2| \le \epsilon} \|\partial_{\theta}^d f_i(\boldsymbol{\beta}_i, \boldsymbol{\theta}_i, y_1) - \partial_{\theta}^d f_i(\boldsymbol{\beta}_i, \boldsymbol{\theta}_i, y_2)\|^4 \le C\epsilon^4$$

In addition, for $f_i \in \{f_i(\boldsymbol{\beta}_i, y), f_i(\boldsymbol{\beta}_i, \boldsymbol{\theta}_i, y)\}.$

$$\begin{split} & \mathbb{E} \sup_{\rho(y_1,y_2) < \delta} \frac{|f_i(y_1) - \mathbb{E} f_i(y_1) - (f_i(y_2) - \mathbb{E} f_i(y_2))|^2}{\sqrt{\mathsf{Var}(f_i(y_1))\mathsf{Var}(f_i(y_2))}} \leq \delta^2 \\ & \sup_{\rho(y_1,y_2) < \delta} \frac{|\mathsf{Var}(f_i(y_1)) - \mathsf{Var}(f_i(y_2))|^2}{\mathsf{Var}(f_i(y_1))\mathsf{Var}(f_i(y_2))} \leq \delta^2 \\ & \mathbb{E} \sup_{\rho(y_1,y_2) < \delta} \frac{\|\partial_{\theta} f_i(\boldsymbol{\beta}_i, \boldsymbol{\theta}_i, y_1) - \partial_{\theta} f_i(\boldsymbol{\beta}_i, \boldsymbol{\theta}_i, y_2)\|^2 \|\boldsymbol{\gamma}_{j,i} \boldsymbol{w}_j'\|^2}{\sqrt{\bar{V}_{\gamma}(y_1)\bar{V}_{\gamma}(y_2)}} \leq \delta^2 \\ & \sup_{\rho(y_1,y_2) < \delta} \frac{|\bar{V}_{\gamma}(y_1) - \bar{V}_{\gamma}(y_2)|^2}{\bar{V}_{\gamma}(y_1)\bar{V}_{\gamma}(y_2)} \leq \delta^2 \end{split}$$

(iii) $\|\partial_{\beta}^2 f_i(b_1, y) - \partial_{\beta}^2 f_i(b_2, y)\| \le C_i(y) \|b_1 - b_2\|$ and $\|\partial_{\beta}^2 f_i(b_1, \boldsymbol{\theta}_i, y) - \partial_{\beta}^2 f_i(b_2, \boldsymbol{\theta}_i, y)\| \le C_i(y) \|b_1 - b_2\|$ where $\sup_y \frac{1}{N} \sum_i C_i(y)^4 = O_P(1)$.

(iv)
$$\mathbb{E}\sup_{y} \|\frac{1}{\sqrt{T}} \sum_{t=1}^{T} \partial_{\beta} f_{i}(\boldsymbol{\beta}_{i}, y)' \boldsymbol{Z}_{it} \|^{2+a} \leq C \text{ for some } a \geq 2.$$
 In addition,

$$\mathbb{E}\sup_{y} \|\frac{1}{\sqrt{T}}\sum_{t=1}^{T} \partial_{\beta} f_{i}(\boldsymbol{\beta}_{i}, \boldsymbol{\theta}_{i}, y)' \boldsymbol{Z}_{it}\|^{2+a} + \mathbb{E}\sup_{y} \|\frac{1}{\sqrt{T}}\sum_{t=1}^{T} H_{it}(y) \boldsymbol{w}_{i}\|^{2+a} \leq C.$$

(v) $\mathbb{E} \sup_{y} \left[\mathbb{Z}_{t}(g_{i}(y)) \right]^{2a} < C$, for all

$$g_i(y) \in \{f(\boldsymbol{\beta}_i, y), \partial_{\boldsymbol{\theta}} f_i(\boldsymbol{\beta}_i, \boldsymbol{\theta}_i, y)' \boldsymbol{\gamma}_{j,i} \boldsymbol{w}_j' S_{wz} + f_i(\boldsymbol{\beta}_i, \boldsymbol{\theta}_i, y)\}$$

(vi)
$$\mathbb{E}[\|\frac{1}{\sqrt{T}}\sum_{t=1}^{T} \mathbf{Z}_{it}\|^{4}|\boldsymbol{\beta}_{i}] < C \text{ and } \frac{1}{N}\sum_{i} \mathbb{E}\|\boldsymbol{w}_{j}'S_{wz}\|^{4}\|\frac{1}{\sqrt{T}}\sum_{t} \mathbf{Z}_{jt,i}\|^{4} < C.$$

(vii) Let V_{k_1,k_2} denote the (k_1,k_2) th block of $\mathsf{Var}(\frac{1}{\sqrt{T}}\sum_t \bar{\mathbf{Z}}_{jt}|\boldsymbol{\beta}, \boldsymbol{w}_j)$, which is a matrix collecting pairwise conditional covariances between elements of \mathbf{Z}_{jt,k_1} and \mathbf{Z}_{jt,k_2} . We have $\max_{k_1,k_2\leq N}\|V_{k_1,k_2}\|\leq C$.

$$(viii) \operatorname{\mathsf{Var}}_t(d^\infty_{\gamma,i}) + \operatorname{\mathsf{Var}}_t(d^{\infty,II}_{\gamma,i}) = O(\operatorname{\mathsf{Var}}(p^{\infty,II}_{\gamma,i})).$$

Appendix D. Theories for the debiased estimators $\hat{\beta}_i$

Using the true value $\beta_i := \boldsymbol{\beta}_i(y)$ (we drop y for notational simplicity), define

$$R_{i,4} = \frac{1}{2} \mathbb{A}_{1i} \mathbb{A}_{2i} \mathbb{E}[(\mathbb{A}_{1i} \nabla Q_i(\beta_i)) \otimes (\mathbb{A}_{1i} \nabla Q_i(\beta_i))] - \frac{1}{2} \mathbb{A}_{1i} \mathbb{A}_{2i}[(\mathbb{A}_{1i} \nabla Q_i(\beta_i)) \otimes (\mathbb{A}_{1i} \nabla Q_i(\beta_i))]$$

10 IVÁN FERNÁNDEZ-VAL, WAYNE YUAN GAO, YUAN LIAO, AND FRANCIS VELLA

$$R_{i,5} = \mathbb{A}_{1i}[(A_{1i}^{-1} - \mathbb{A}_{1i}^{-1})\mathbb{A}_{1i}\nabla Q_{i}(\beta_{i}) - \mathbb{E}((A_{1i}^{-1} - \mathbb{A}_{1i}^{-1})\mathbb{A}_{1i}\nabla Q_{i}(\beta_{i}))]$$

$$B_{i,1T} = \frac{1}{2}\mathbb{A}_{1i}\mathbb{A}_{2i}\mathbb{E}[(\mathbb{A}_{1i}\sqrt{T}\nabla Q_{i}(\beta_{i}))\otimes(\mathbb{A}_{1i}\sqrt{T}\nabla Q_{i}(\beta_{i})]$$

$$B_{i,2T} = -\mathbb{A}_{1i}\mathbb{E}[\sqrt{T}(A_{1i}^{-1} - \mathbb{A}_{1i}^{-1})\mathbb{A}_{1i}\sqrt{T}\nabla Q_{i}(\beta_{i})].$$

Standard first-order Taylor expansion gives

$$\widetilde{\beta}_i - \beta_i = -\nabla^2 Q_i(\beta_i)^{-1} \nabla Q_i(\beta_i) + \Delta_i \tag{D.1}$$

where for some β_i^* between $\widetilde{\beta}_i$ and β_i ,

$$\Delta_i = -\nabla^2 Q_i(\beta_i)^{-1} [\nabla^2 Q_i(\boldsymbol{\beta}_i^*) - \nabla^2 Q_i(\beta_i)] (\widetilde{\beta}_i - \beta_i).$$

Let
$$A_{1i} = [\nabla^2 Q_i(\beta_i)]^{-1}$$
, $A_{2i} = \nabla^3 Q_i(\beta_i)$, $\mathbb{A}_{1i} = [\nabla^2 \mathbb{E} Q_i(\beta_i)]^{-1}$, $\mathbb{A}_{2i} = \nabla^3 \mathbb{E} Q_i(\beta_i)$.

D.1. Asymptotic expansion for $\widehat{\beta}_i$. Recall that the jackknife debiased estimator is

$$\widehat{\beta}_i := \widetilde{\beta}_i - (\overline{\beta}_i - \widetilde{\beta}_i)$$

and the analytical debiased estimator is given by

$$\widehat{\beta}_i = \widetilde{\beta}_i + \frac{1}{T} [\widehat{B}_{i,1T} + \widehat{B}_{i,2T}].$$

Lemma D.1 (Jackknife debias). Additionally assume Assumption C.1. Let $R_{i,d,\mathcal{I}}$ be similarly defined using data in \mathcal{I} , and $\bar{R}_{i,d} = \frac{1}{2}[R_{i,d,\mathcal{I}} + R_{i,d,\mathcal{I}^c}]$. Then the jackknife estimator satisfies: for some $R_{i,9}$, (we drop y for notational simplicity)

$$\widehat{\beta}_i - \beta_i = -\mathbb{A}_{1i} \frac{1}{T} \sum_t \psi_{it}(y) + R_{i,9} + 2R_{i,4} + 2R_{i,5} - \bar{R}_{i,4} - \bar{R}_{i,5}$$

where $\sup_{y \in \mathbb{N}} \frac{1}{N} \sum_{i} ||R_{i9}||^2 = O_P(T^{-3})$ and $\frac{1}{T} \sum_{t} \psi_{it}(y) = \nabla Q_i(\beta_i)$.

Proof. By Lemma D.3, for $\sup_{y} \frac{1}{N} \sum_{i} ||\Delta_{i}||^{2} = O_{P}(T^{-3})$,

$$\widetilde{\beta}_{i} - \beta_{i} = -\mathbb{A}_{1i} \nabla Q_{i}(\beta_{i}) - \frac{1}{T} B_{i,1T} - \frac{1}{T} B_{i,2T} + R_{i,4} + R_{i,5} + \Delta_{i}$$

$$= -\mathbb{A}_{1i} \nabla Q_{i}(\beta_{i}) - \frac{1}{T} B_{i} + R_{i,4} + R_{i,5} + \Delta_{i} + R_{i,7}$$

where

$$B_{i} = \lim_{T \to \infty} B_{i,1T} + \lim_{T \to \infty} B_{i,2T}$$

$$R_{i,7} = \frac{1}{T} (\lim_{T \to \infty} B_{i,1T} + \lim_{T \to \infty} B_{i,2T} - B_{i,1T} - B_{i,2T}).$$

Note that the existence of $\lim_{T\to\infty} B_{i,1T} + \lim_{T\to\infty} B_{i,2T}$ follows from Assumption 5.2 because $B_{i,1T} + B_{i,2T}$ is a function of $Cov(\mu_{i,T}(y)|\boldsymbol{w}_i)$ and \mathbb{A}_{1i} ; \mathbb{A}_{1i} does not depend

on T due to the serial stationarity. We introduce $B_i = \lim_{T\to\infty} B_{i,1T} + \lim_{T\to\infty} B_{i,2T}$ in the above expansion so that the higher-order bias $-\frac{1}{T}B_i$ becomes independent of T; in contrast $B_{i,1T} + B_{i,2T}$ may depend on T due to the weak serial dependence. The fact that B_i is independent of T is required to apply the jackknife debias devise, as we show below. By Assumption 5.2

$$\frac{1}{N} \sum_{i} ||R_{i,7}||^2 \leq O(T^{-3}).$$

Similar expansion holds for $\widetilde{\beta}_{i,\mathcal{I}}$ and $\widetilde{\beta}_{i,\mathcal{I}^c}$, whose sample size is T/2. For instance,

$$\widetilde{\beta}_{i,\mathcal{I}} - \beta_i = -\mathbb{A}_{1i} \nabla Q_{i,\mathcal{I}}(\beta_i) - \frac{1}{T/2} B_i + R_{i,4\mathcal{I}} + R_{i,5\mathcal{I}} + \Delta_{i\mathcal{I}} + R_{i,7\mathcal{I}}.$$

Let $\bar{\Delta}_i = \frac{1}{2} [\Delta_{i,\mathcal{I}} + \Delta_{i,\mathcal{I}^c}]$. Therefore, with $\bar{\beta}_i = \frac{1}{2} [\widetilde{\beta}_{i,\mathcal{I}} + \widetilde{\beta}_{i,\mathcal{I}^c}]$:

$$\bar{\beta}_{i} - \beta_{i} = -\mathbb{A}_{1i} \frac{1}{2} [\nabla Q_{i,\mathcal{I}}(\beta_{i}) + \nabla Q_{i,\mathcal{I}^{c}}(\beta_{i})] - \frac{2}{T} B_{i} + \bar{R}_{i,4} + \bar{R}_{i,5} + \bar{R}_{i,7} + \bar{\Delta}_{i}$$

$$= -\mathbb{A}_{1i} \nabla Q_{i}(\beta_{i}) - \frac{2}{T} B_{i} + \bar{R}_{i,4} + \bar{R}_{i,5} + \bar{R}_{i,7} + \bar{\Delta}_{i} + R_{i,8}$$

where we note that the definition of B_i does not depend on the split sample, and

$$\bar{R}_{i,7} = \frac{1}{2} [R_{i7,\mathcal{I}} + R_{i7,\mathcal{I}^c}] \Rightarrow \frac{1}{N} \sum_{i} ||\bar{R}_{i,7}||^2 = O_P(T^{-3}),$$

$$\frac{1}{N} \sum ||\bar{\Delta}_i||^2 = O_P(T^{-3})$$

$$R_{i,8} = -1\{T \text{ is odd}\}\frac{\mathbb{A}_{1i}}{T-1}[\nabla Q_i(\beta_i) - \nabla Q_{i,\mathcal{I}}(\beta_i)], \quad \text{if } |\mathcal{I}| = (T+1)/2 \text{when } T \text{ is odd.}$$

Then uniformly in y,

$$\frac{1}{N} \sum_{i} \|R_{i,8}\|^{2} \le O_{P}(\frac{1}{T^{2}}) \frac{1}{N} \sum_{i} [\|\nabla Q_{i}(\beta_{i})\|^{2} + \|\nabla Q_{i,\mathcal{I}}(\beta_{i})\|^{2}] = O_{P}(T^{-3}).$$

Hence

$$\bar{\beta}_i - \tilde{\beta}_i = -\frac{1}{T}B_i + \bar{\Delta}_i + \bar{R}_{i,4} + \bar{R}_{i,5} + \bar{R}_{i,7} + R_{i,8} - (\Delta_i + R_{i,4} + R_{i,5} + R_{i,7}).$$

So the jackknife debiased estimator $\widehat{\beta}_i := \widetilde{\beta}_i - (\overline{\beta}_i - \widetilde{\beta}_i)$ admits:

$$\hat{\beta}_i - \beta_i = -\mathbb{A}_{1i}\nabla Q_i(\beta_i) + R_{i,9} + 2R_{i,4} + 2R_{i,5} - \bar{R}_{i,4} - \bar{R}_{i,5}$$

where
$$R_{i,9} = 2\Delta_i - \bar{\Delta}_i - R_{i,8} + 2\bar{R}_{i,7} - \bar{R}_{i,7}$$
 and $\frac{1}{N} \sum_i ||R_{i,9}||^2 = O_P(T^{-3})$.

The following lemma characterizes the analytical debias, without assuming time series stationarity.

Lemma D.2 (Analytical debias). Use the true value $\beta_i := \beta_i(y)$ (we drop y for notational simplicity). The analytical-debiased estimator satisfies: for some $R_{i,9}$,

$$\widehat{\beta}_i - \beta_i = -\mathbb{A}_{1i} \frac{1}{T} \sum_t \psi_{it}(y) + R_{i,4} + R_{i,5} + \widetilde{\Delta}_i$$

where $\sup_{y} \frac{1}{N} \sum_{i} \|\widetilde{\Delta}_{i}\|^{2} = O_{P}(L^{2}T^{-3})$.

Proof. It follows from Lemma D.5 and Lemma D.3,

$$\widetilde{\beta}_{i} - \beta_{i} = -\frac{1}{T} B_{i,1T}(y) - \frac{1}{T} B_{i,2T}(y) - \mathbb{A}_{1i} \frac{1}{T} \sum_{t} \psi_{it}(y) + R_{i,4} + R_{i,5} + \Delta_{i}
= -\frac{1}{T} \widehat{B}_{i,1T}(y) - \frac{1}{T} \widehat{B}_{i,2T}(y) - \mathbb{A}_{1i} \frac{1}{T} \sum_{t} \psi_{it}(y) + R_{i,4} + R_{i,5}
+ \underbrace{\Delta_{i} - (\frac{1}{T} \widehat{B}_{i,1T}(y) - \frac{1}{T} B_{i,1T}(y)) - (\frac{1}{T} \widehat{B}_{i,2T}(y) - \frac{1}{T} B_{i,2T}(y))}_{\widetilde{\Delta}_{i}},$$

where $\sup_{y} \frac{1}{N} \sum_{i} \|\widetilde{\Delta}_{i}\|^{2} = O_{P}(L^{2}/T^{3}).$

Note that Lemma D.3 below does not assume the serial stationarity.

Lemma D.3 (Undebiased estimator). Then for some Δ_i ,

$$\widetilde{\beta}_i - \beta_i = -\frac{1}{T} B_{i,1T}(y) - \frac{1}{T} B_{i,2T}(y) - \mathbb{A}_{1i} \frac{1}{T} \sum_t \psi_{it}(y) + R_{i,4} + R_{i,5} + \Delta_i$$

where $\sup_y \frac{1}{N} \sum_i \|\Delta_i\|^2 = O_P(T^{-3})$ and $\frac{1}{T} \sum_t \psi_{it}(y) = \nabla Q_i(\beta_i)$.

Proof. For notational simplicity, we drop y. The notation for higher order matrix derivatives associated with Taylor expansions are as defined in Rilstone et al. (1996). For a real-valued function $Q(\beta)$, let $\nabla^3 Q(\beta)$ be a $\dim(\beta) \times \dim(\beta)^2$ matrix, whose j th row is given by $[\text{vec}\nabla^2(\partial_j Q(\beta))]'$. For instance, when $\beta = (x, y)'$, then the first row of $\nabla^3 Q(x, y)$ is given by

$$[\partial_x^2 g, \partial_{xy} g, \partial_{yx} g, \partial_y^2 g], \quad g = \partial_x Q(x, y).$$

With this notation, the third-order Taylor expansion leads to

$$\widetilde{\beta}_i - \beta_i = -\nabla^2 Q_i(\beta_i)^{-1} \nabla Q_i(\beta_i) - \frac{1}{2} \nabla^2 Q_i(\beta_i)^{-1} \nabla^3 Q_i(\beta_i) [(\widetilde{\beta}_i - \beta_i) \otimes (\widetilde{\beta}_i - \beta_i)] + R_{i,1}$$

where \otimes denotes Kronecker product and

$$R_{i,1} = -\frac{1}{6} \nabla^2 Q_i(\beta_i)^{-1} \nabla^4 Q_i(\beta_i^*) [(\widetilde{\beta}_i - \beta_i) \otimes (\widetilde{\beta}_i - \beta_i) \otimes (\widetilde{\beta}_i - \beta_i)].$$

Substituting from (D.1),

$$\widetilde{\beta}_{i} - \beta_{i} = -A_{1i} \nabla Q_{i}(\beta_{i}) - \frac{1}{2} A_{1i} A_{2i} [(-A_{1i} \nabla Q_{i}(\beta_{i}) + \Delta_{i}) \otimes (-A_{1i} \nabla Q_{i}(\beta_{i}) + \Delta_{i})] + R_{i,1}
= -A_{1i} \nabla Q_{i}(\beta_{i}) - \frac{1}{2} A_{1i} A_{2i} [(A_{1i} \nabla Q_{i}(\beta_{i})) \otimes (A_{1i} \nabla Q_{i}(\beta_{i})] + R_{i,1} + R_{i,2}
= -A_{1i} \nabla Q_{i}(\beta_{i}) - \frac{1}{2} A_{1i} A_{2i} [(A_{1i} \nabla Q_{i}(\beta_{i})) \otimes (A_{1i} \nabla Q_{i}(\beta_{i})] + R_{i,1} + R_{i,2} + R_{i,3}
= -A_{1i} \nabla Q_{i}(\beta_{i}) - \frac{1}{T} B_{i,1T} + \sum_{d=1}^{4} R_{i,d} + [A_{1i} - A_{1i}] \nabla Q_{i}(\beta_{i})
= -A_{1i} \nabla Q_{i}(\beta_{i}) - \frac{1}{T} B_{i,1T} + \sum_{d=1}^{6} R_{i,d} - \frac{1}{T} B_{i,2T}$$
(D.2)

where

$$R_{i,2} = A_{1i}A_{2i} \{ [(-A_{1i}\nabla Q_i(\beta_i) + \Delta_i) \otimes (-A_{1i}\nabla Q_i(\beta_i) + \Delta_i)] - [(A_{1i}\nabla Q_i(\beta_i)) \otimes (A_{1i}\nabla Q_i(\beta_i)] \}$$

$$R_{i,3} = \frac{1}{2}\mathbb{A}_{1i}\mathbb{A}_{2i} [(\mathbb{A}_{1i}\nabla Q_i(\beta_i)) \otimes (\mathbb{A}_{1i}\nabla Q_i(\beta_i)] - \frac{1}{2}A_{1i}A_{2i} [(A_{1i}\nabla Q_i(\beta_i)) \otimes (A_{1i}\nabla Q_i(\beta_i)].$$

$$R_{i,6} = \mathbb{A}_{1i} [A_{1i}^{-1} - \mathbb{A}_{1i}^{-1}] (A_{1i} - \mathbb{A}_{1i}) \nabla Q_i(\beta_i).$$

By CS and Holder's inequalities, and Lemma D.4, Assumption 5.5,

$$\frac{1}{N} \sum_{i} \|R_{i,1}\|^{2} \leq O_{P}(1) \left(\frac{1}{N} \sum_{i=1}^{N} \|\widetilde{\beta}_{i} - \beta_{i}\|^{8}\right)^{3/4} = O_{P}(T^{-3}). \text{ (by Holder } p = 4/3, q = 4)$$

$$\frac{1}{N} \sum_{i} \|R_{i,2}\|^{2} \leq O_{P}(1) \sqrt{\frac{1}{N} \sum_{i=1}^{N} \|\nabla Q_{y,i}(\beta_{i}(y))\|^{4} \frac{1}{N} \sum_{i=1}^{N} \|\Delta_{i}\|^{4}} + O_{P}(1) \frac{1}{N} \sum_{i=1}^{N} \|\Delta_{i}\|^{4} = O_{P}(T^{-3}).$$

$$\frac{1}{N} \sum_{i} \|R_{i,3}\|^{2} \leq O_{P}(1) \sqrt{\frac{1}{N} \sum_{i} \|A_{1i} - A_{1i}\|^{4}} + \frac{1}{N} \sum_{i} \|A_{2i} - A_{2i}\|^{4} \sqrt{\frac{1}{N} \sum_{i} \|\nabla Q_{y,i}(\beta_{i}(y))\|^{8}}$$

$$= O_{P}(T^{-3}).$$

$$\frac{1}{N} \sum_{i} \|R_{i,6}\|^{2} \leq O_{P}(1) \sqrt{\frac{1}{N} \sum_{i} \|A_{1i} - A_{1i}\|^{4}} \sqrt{\frac{1}{N} \sum_{i} \|A_{1i}^{-1} - A_{1i}^{-1}\|^{2}} \sqrt{\frac{1}{N} \sum_{i} \|\nabla Q_{y,i}(\beta_{i}(y))\|^{4}}$$

$$= O_{P}(T^{-3}).$$

$$\frac{1}{N} \sum_{i} \|R_{i,7}\|^{2} \leq O(T^{-3}), \text{ (Assumption 5.2)}.$$

Hence for $\Delta_i := R_{i,1} + R_{i,2} + R_{i,3} + R_{i,6} + R_{i,7}$, we have

$$\widetilde{\beta}_i - \beta_i = -\mathbb{A}_{1i}\nabla Q_i(\beta_i) - \frac{1}{T}B_{i,1T} - \frac{1}{T}B_{i,2T} + R_{i,4} + R_{i,5} + \Delta_i$$

and $\sup_{u} \frac{1}{N} \sum_{i} ||\Delta_{i}||^{2} = O_{P}(T^{-3}).$

D.2. **Technical lemmas.** Lemmas in this subsection do not assume the serial stationarity.

Lemma D.4. Uniformly in $y \in \mathcal{Y}$.

(i)
$$\frac{1}{N} \sum_{i=1}^{N} \|\widetilde{\beta}_i - \beta_i\|^8 = O_P(T^{-4}).$$

(ii) $\frac{1}{N} \sum_{i=1}^{N} \|\Delta_i\|^4 = O_P(T^{-4}).$

(ii)
$$\frac{1}{N} \sum_{i=1}^{N} \|\Delta_i\|^4 = O_P(T^{-4}).$$

(iii)
$$\frac{1}{N} \sum_{i} ||A_{1i} - A_{1i}||^4 = O_P(T^{-2})$$
 and $\frac{1}{N} \sum_{i} ||A_{2i} - A_{2i}||^4 = O_P(T^{-2})$.

Proof. For notational simplicity, we drop y in these quantities. We have

$$\widetilde{\beta}_i - \beta_i = -\nabla^2 Q_i(b_i)^{-1} \nabla Q_i(\beta_i)$$

where b_i is between $\widetilde{\beta}_i$ and β_i . Hence

$$\sup_{y} \frac{1}{N} \sum_{i=1}^{N} \|\widetilde{\beta}_{i} - \beta_{i}\|^{8} \leq O_{P}(1) \sup_{y} \frac{1}{N} \sum_{i=1}^{N} \|\nabla Q_{i}(\beta_{i})\|^{8}$$

$$\leq O_{P}(T^{-4}) \max_{i} \mathbb{E} \sup_{y} \|\frac{1}{\sqrt{T}} \sum_{t} \psi_{it}(y)\|^{8} = O_{P}(T^{-4})$$

where the first inequality is from: $\sup_{y} \sup_{b} \|\nabla^{2}Q_{i}(b)^{-1}\| = O_{P}(1)$ (Assumption 5.5).

(ii) Since $\nabla^2 Q_i(\beta)$ is differentiable with a uniformly bounded gradient,

$$\frac{1}{N} \sum_{i=1}^{N} \|\Delta_i\|^4 \le \frac{C}{N} \sum_{i=1}^{N} \|\widetilde{\beta}_i - \beta_i\|^8 = O_P(T^{-4}).$$

(iii) Since $\sup_{y} \max_{i} ||A_{1i}|| < C$ almost surely and $\sup_{y} \max_{i} ||A_{1i}|| < C$,

$$\frac{1}{N} \sum_{i} \|A_{1i} - \mathbb{A}_{1i}\|^{4} \leq O_{P}(\frac{1}{T^{2}}) \max_{i} \mathbb{E} \sup_{y} \|\frac{1}{\sqrt{T}} \sum_{t} \varpi_{it}^{2}(y)\|^{4} = O_{P}(\frac{1}{T^{2}}).$$

$$\frac{1}{N} \sum_{i} \|A_{2i} - \mathbb{A}_{2i}\|^{4} \leq O_{P}(\frac{1}{T^{2}}) \max_{i} \mathbb{E} \sup_{y} \|\frac{1}{\sqrt{T}} \sum_{t} \varpi_{it}^{3}(y)\|^{4} = O_{P}(\frac{1}{T^{2}}).$$

Lemma D.5. Suppose $V_{i,k}(y)$ is independent of W. In addition, suppose there is $a_{y,it}^d$ so that for $d = 1, 2, \sup_{y \in NT} \sum_{i, t} ||a_{y, i, t}^d||^4 = O_P(1)$ and for all $b_1, b_2, b_3 = 0$

$$\|\nabla^d q_{y,it}(b_1) - \nabla^d q_{y,it}(b_2)\| \le \|a_{y,it}^d\|\|b_1 - b_2\|.$$

Also suppose as $N, T, L \to \infty$,

$$\mathbb{E}\sup_{y}\left\|\frac{1}{T}\sum_{t=1}^{T}\ell_{it}\ell'_{it} + \frac{1}{T}\sum_{h=1}^{L}\sum_{t>h}[\ell_{it}\ell'_{i(t-h)} + \ell_{i(t-h)}\ell'_{it}] - \mathsf{Var}(\frac{1}{\sqrt{T}}\sum_{t}\ell_{t})\right\|^{2} = O_{P}(T^{-1}).$$

Then uniformly in $y \in \mathcal{Y}$,

(i)
$$\frac{1}{N} \sum_{i} \|\widehat{B}_{i,1T} - B_{i,1T}\|^2 = O_P(T^{-1}).$$

(ii)
$$\frac{1}{N} \sum_{i} \|\widehat{B}_{i,2T} - B_{i,2T}\|^2 = O_P(L^2/T).$$

Proof. (i) By Assumption 5.5, $\|\mathbb{A}_{1i}\|$, $\|\mathbb{A}_{2i}\|$ and $\widehat{\mathbb{A}}_{2i}\|$ are all bounded uniformly in i and y. Then by Lemma D.4 $\frac{1}{N}\sum_{i}\|\widehat{B}_{i,1T} - B_{i,1T}\|^2 \le a_1 + a_2 + a_3$ where

$$a_{1} = \frac{1}{N} \sum_{i} \|\widehat{\mathbb{A}}_{1i} - \mathbb{A}_{1i}\|^{2} \|\widehat{\mathbb{A}}_{2i} \text{vec}(\widehat{M}_{1}(y))\|^{2} \leq \sqrt{\frac{C}{N}} \sum_{i} \|\widehat{\mathbb{A}}_{1i} - \mathbb{A}_{1i}\|^{4} \sqrt{\frac{C}{N}} \sum_{i} \|\widehat{M}_{1}(y)\|^{4}$$

$$\leq O_{P}(T^{-1})$$

$$a_{2} = \frac{1}{N} \sum_{i} \|\mathbb{A}_{1i}(\widehat{\mathbb{A}}_{2i} - \mathbb{A}_{2i}) \text{vec}(\widehat{M}_{1}(y))\|^{2} \leq \sqrt{\frac{C}{N}} \sum_{i} \|\widehat{\mathbb{A}}_{2i} - \mathbb{A}_{2i}\|^{4} \sqrt{\frac{C}{N}} \sum_{i} \|\widehat{M}_{1}(y)\|^{4}$$

$$\leq O_{P}(T^{-1})$$

$$a_{3} = \frac{1}{N} \sum_{i} \|\mathbb{A}_{1i} \mathbb{A}_{2i} \text{vec}(\widehat{M}_{1}(y) - M_{1}(y))\|^{2} \leq \frac{C}{N} \sum_{i} \|\widehat{\Sigma}_{i}(y) - \text{Var}(\frac{1}{\sqrt{T}} \sum_{t} \mathbb{A}_{1i} \psi_{it}(y))\|^{2}$$
and $\widehat{\Sigma}_{i}(y) = \frac{1}{T} \sum_{t} \widehat{\mathbb{A}}_{1i} \widehat{\psi}_{it}(y) \widehat{\psi}_{it}(y)' \widehat{\mathbb{A}}_{1i}$. Note that

$$\begin{split} &\frac{C}{N} \sum_{i} \|\widehat{\Sigma}_{i}(y) - \mathsf{Var}(\frac{1}{\sqrt{T}} \sum_{t} \mathbb{A}_{1i} \psi_{it}(y) | W) \|^{2} \leq O_{P}(T^{-1}) + \sqrt{\frac{C}{NT}} \sum_{it} \|\widehat{\psi}_{it}(y) - \psi_{it}(y) \|^{4} \\ &\leq &O_{P}(T^{-1}) + \sqrt{\frac{C}{NT}} \sum_{it} \|a_{1,it}^{1}\|^{4} \|\widetilde{\boldsymbol{\beta}}_{i}(y) - \boldsymbol{\beta}_{i}(y) \|^{4} \\ &\leq &O_{P}(T^{-1}) + (\frac{C}{NT} \sum_{it} \|a_{1,it}^{1}\|^{8})^{1/4} (\frac{1}{N} \sum_{i} \|\widetilde{\boldsymbol{\beta}}_{i}(y) - \boldsymbol{\beta}_{i}(y) \|^{8})^{1/4} = O_{P}(T^{-1}). \end{split}$$

(ii)
$$\frac{1}{N} \sum_{i} \|\widehat{B}_{2,1T} - B_{2,1T}\|^2 \le a_1 + a_2$$
 where

$$a_{1} = \frac{1}{N} \sum_{i} \|\widehat{\mathbb{A}}_{1i} - \mathbb{A}_{1i}\|^{2} \|\widehat{M}_{2}(y)\|^{2} \leq \sqrt{\frac{C}{N}} \sum_{i} \|\widehat{\mathbb{A}}_{1i} - \mathbb{A}_{1i}\|^{4} \sqrt{\frac{C}{N}} \sum_{i} \|\widehat{M}_{2}(y)\|^{4}$$

$$\leq O_{P}(T^{-1})$$

$$a_{2} = \frac{1}{N} \sum_{i} \left\| \mathbb{A}_{1i} \begin{pmatrix} \operatorname{tr}(M_{2,1}(y) - \widehat{M}_{2,1}(y)) \\ \vdots \\ \operatorname{tr}(M_{2,\dim(\beta_{i})}(y) - \widehat{M}_{2,1}(y)) \end{pmatrix} \right\|^{2} \leq \max_{k} \frac{C}{N} \sum_{i} \left\| M_{2,k}(y) - \widehat{M}_{2,k}(y) \right\|^{2}$$

$$\leq \max_{k} \frac{C}{N} \sum_{i} \left\| \frac{1}{T} \sum_{t=1}^{T} \ell_{it} \ell'_{it} + \frac{1}{T} \sum_{h=1}^{L} \sum_{t>h} [\ell_{it} \ell'_{i(t-h)} + \ell_{i(t-h)} \ell'_{it}] - \operatorname{Var}(\frac{1}{\sqrt{T}} \sum_{t} \ell_{t}) \right\|^{2}$$

$$+ \max_{k} \frac{C}{N} \sum_{i} \left\| J_{it}(y) J_{it}(y)' - \widehat{J}_{it}(y) \widehat{J}_{it}(y)' \right\|^{2}$$

$$+ \max_{k} \frac{C}{N} \sum_{i} \left\| \frac{1}{T} \sum_{h=1}^{L} \sum_{t>h} [J_{it} J'_{i(t-h)} - \widehat{J}_{it} \widehat{J}'_{i(t-h)}] \right\|^{2} = O_{P}(L^{2}/T).$$

where $J_{it}(y) := \mathbb{A}_{1i}\psi_{it}(y)\varpi_{it,k}^2(y)$ and $\widehat{J}_{it}(y)$ is its estimator by replacing \mathbb{A}_{1i} , $\psi_{it}(y)$ and $\varpi_{it}^2(y)$ with their estimates.

Appendix E. Proof of Theorem 5.1

E.1. A high-level weak convergence result. Suppose a functional estimator has the following expansion:

$$\widehat{\vartheta}(y) - \vartheta(y) = \frac{1}{N} \sum_{i=1}^{N} \left[\frac{1}{\sqrt{T}} d_{\psi,i}(y) + d_{\gamma,i}(y) \right] + o_P(\zeta_{NT}(y))$$
 (E.1)

where $\zeta_{NT}(y) = (NT)^{-1/2} + N^{-1/2} ||\bar{V}_{\gamma}(y)||$, and define

$$\begin{split} \bar{V}_{\psi}(y_{k},y_{l}) &= \mathbb{E}d_{\psi,i}(y_{k})d_{\psi,i}(y_{l}), \quad \bar{V}_{\gamma}(y_{k},y_{l}) = \mathbb{E}d_{\gamma,i}(y_{k})d_{\gamma,i}(y_{l}) \\ \sigma_{T}^{2}(y_{k},y_{l}) &= \frac{1}{T}\bar{V}_{\psi}(y_{k},y_{l}) + \bar{V}_{\gamma}(y_{k},y_{l}) \\ \sigma_{T}^{2}(y) &= \sigma_{T}^{2}(y,y), \quad s_{NT}^{2}(y) = \frac{1}{N}\sigma_{T}^{2}(y) \\ \bar{V}_{\psi}(y) &= \bar{V}_{\psi}(y,y), \quad \bar{V}_{\gamma}(y) = \bar{V}_{\gamma}(y,y) \\ H &= \lim_{T} (\frac{\sigma_{T}^{2}(y_{k},y_{l})}{\sigma_{T}(y_{l})\sigma_{T}(y_{l})})_{M \times M} \end{split}$$

We make the following assumption.

Assumption E.1. (i) $\mathbb{E}d_{\psi,i}(y) = \mathbb{E}d_{\gamma,i}(y) = 0$, $\mathbb{E}d_{\psi,i}(y_k)d_{\gamma,i}(y_l) = 0$ for all y, y_k, y_l .

- (ii) We have $0 < c < \inf_y \bar{V}_{\psi}(y) < C$. In addition, $\bar{V}_{\gamma}(y) \in [0, C]$, with zero as a feasible value for $\bar{V}_{\gamma}(y)$.
 - (ii) $\mathbb{E}\sup_{y} |d_{\psi,i}(y)|^{2+a} + \mathbb{E}\sup_{y} |\frac{d_{\gamma,i}(y)^2}{V_{\gamma}(y)}|^a < C \text{ for some } a \ge 2.$
 - (iii) For any $\delta > 0$,

$$\mathbb{E} \sup_{\rho(y_1, y_2) < \delta} |d_{\psi,i}(y_1) - d_{\psi,i}(y_2)|^2 + \mathbb{E} \sup_{\rho(y_1, y_2) < \delta} \frac{|d_{\gamma,i}(y_1) - d_{\gamma,i}(y_2)|^2}{\sqrt{\bar{V}_{\gamma}(y_1)\bar{V}_{\gamma}(y_2)}} \leq \delta^2$$

$$\sup_{\rho(y_1, y_2) < \delta} |\bar{V}_{\psi}(y_1) - \bar{V}_{\psi}(y_2)|^2 + \sup_{\rho(y_1, y_2) < \delta} \frac{|\bar{V}_{\gamma}(y_1) - \bar{V}_{\gamma}(y_2)|^2}{\bar{V}_{\gamma}(y_1)\bar{V}_{\gamma}(y_2)} \leq \delta^2.$$

Proposition E.1. Suppose $\{d_{\psi,i}(y), d_{\gamma,i}(y) : y \in \mathcal{T}\}$ are i.i.d. across i. Assumption E.1 holds. In addition, for each M, and any $(y_1, ..., y_M)$, suppose the $M \times M$ matrix H as defined above exists, and $\lambda_{\min}(H) > c > 0$.

Then

$$\frac{\widehat{\vartheta}(\cdot) - \vartheta(\cdot)}{s_{NT}(\cdot)} \Rightarrow \mathbb{G}(\cdot)$$

where $\mathbb{G}(\cdot)$ is a centered Gaussian process with covariance kernel

$$H(y_k, y_l) = \lim_{T} \frac{\sigma_T^2(y_k, y_l)}{\sigma_T(y_k)\sigma_T(y_l)}.$$

Proof. We have $\widehat{\vartheta}(y) - \vartheta(y) = \sum_{i=1}^{N} \alpha_i(y) + o_P(\zeta_{NT}(y))$ where

$$\alpha_i(y) = \frac{1}{N} \frac{1}{\sqrt{T}} d_{\psi,i}(y) + \frac{1}{N} d_{\gamma,i}(y).$$

Below we prove the weak convergence of $\sum_{i} \alpha_{i}(.)/s_{NT}(.)$.

(i) show the fidi of $\sum_i \alpha_i(.)/s_{NT}(.)$. For any finite integer M>0, and any $y_1,...,y_M$. Let $A_i=(\alpha_i(y_1)/s_{NT}(y_1),...,\alpha_i(y_M)/s_{NT}(y_M))'$. We shall show

$$\frac{g'\sum_{i}A_{i}}{\sqrt{g'Hq}} \to^{d} \mathcal{N}(0,1),$$

for any $g \neq 0$ as an M-dimensional fixed vector. Here

$$H_T = \mathsf{Var}(\sum_i A_i) = (\frac{\sigma_T^2(y_k, y_l)}{\sigma_T(y_k)\sigma_T(y_l)})_{M \times M}, \quad H = \lim_T H_T,$$

Then the fidi follows from the Cramer-Wold theorem.

We proceed by verifying the Lindeberg condition. First, we bound $\sum_{i} \mathbb{E}((g'A_i)^4)$.

$$\sum_{i} \mathbb{E}\left((g'A_{i})^{4}\right) \leq M\|g\|^{4} \sum_{i} \mathbb{E}\left(\sum_{m=1}^{M} \frac{\alpha_{i}(y_{m})^{4}}{s_{NT}^{4}(y_{m})}\right) \\
\leq M\|g\|^{4} \frac{1}{N^{4}} \sum_{i} \mathbb{E}\left(\sum_{m=1}^{M} \frac{\|d_{\psi,i}(y_{m})\|^{4}}{s_{NT}^{4}(y_{m})} \frac{1}{T^{2}} + \frac{\|d_{\gamma,i}(y_{m})\|^{4}}{s_{NT}^{4}(y_{m})}\right) \\
\leq C\|g\|^{4} \frac{1}{N} \sum_{m=1}^{M} \mathbb{E}\left[\frac{d_{\psi,i}(y_{m})^{4}}{\bar{V}_{\psi}(y_{m})^{2}} + \frac{d_{\gamma,i}(y_{m})^{4}}{\bar{V}_{\gamma}(y_{m})^{2}}\right] = O(\frac{\|g\|^{4}}{N}). \quad (E.2)$$

In addition, $\lambda_{\min}(H_T) > \lambda_{\min}(H) - o(1) > c$ for large T. Therefore, for all $\epsilon > 0$, we use the inequality that $\mathbb{E}|Y|1\{|X|>a\} \leq \mathbb{E}|YX^2|/a^2$,

$$\frac{1}{g'H_Tg} \sum_i \mathbb{E}\left((g'A_i)^2 1\{|g'A_i| > \epsilon \sqrt{g'H_Tg}\}\right)$$

$$\leq \frac{1}{(g'H_Tg)^2 \epsilon^2} \sum_i \mathbb{E}\left((g'A_i)^4\right) \leq O(N^{-1}).$$

The Lindeberg's central limit theorem then gives $Y_{NT} := g' \sum_i A_i / \sqrt{g' H_T g} \to^d \mathcal{N}(0, 1)$. Therefore,

$$\frac{g'\sum_{i}A_{i}}{\sqrt{g'Hg}} = Y_{NT} + Y_{NT}\left(\sqrt{\frac{g'H_{T}g}{g'Hg}} - 1\right) = Y_{NT} + o_{P}(1) \to^{d} \mathcal{N}(0,1).$$

(ii) Let $\ell^{\infty}(\mathcal{Y})$ be the set of all uniformly bounded real functions on \mathcal{Y} . We show $\sum_{i} \alpha_{i}(.)/s_{NT}(.)$ is asymptotically tight in $\ell^{\infty}(\mathcal{Y})$, by verifying the three conditions of Theorem 2.11.11 in van der Vaart and Wellner (1996). Let

$$b_{i}(y) = \frac{\frac{1}{\sqrt{T}}d_{\psi,i}(y)}{\sigma_{T}(y)}, \quad c_{i}(y) = \frac{d_{\gamma,i}(y)}{\sigma_{T}(y)}.$$

$$\bar{b}_{i}(y) = \frac{\frac{1}{\sqrt{T}}d_{\psi,i}(y)}{\left[\frac{1}{T}\bar{V}_{\psi}(y)\right]^{1/2}}, \quad \bar{c}_{i}(y) = \frac{d_{\gamma,i}(y)}{\bar{V}_{\gamma}(y)^{1/2}}.$$
(E.3)

Let $F_i(y) = \frac{a_i}{s_{NT}} = \frac{1}{\sqrt{N}}(b_i(y) + c_i(y))$. Define $\rho(y_1, y_2) = C|y_1 - y_2|^{1/4}$ for some C > 0. Condition (1). For every $\eta > 0$, and an arbitrarily small a > 0,

$$\sum_{i} \mathbb{E} \sup_{y} |F_{i}(y)| 1\{\sup_{y} |F_{i}(y)| > \eta\}
\leq \eta^{-1} \frac{1}{N} \sum_{i} \mathbb{E} \sup_{y} |b_{i}(y) + c_{i}(y)|^{2} 1\{\sup_{y} |b_{i}(y) + c_{i}(y)| > \sqrt{N}\eta\}
\leq \frac{C}{\eta^{a+1} N^{a/2}} \frac{1}{N} \sum_{i} \mathbb{E} \sup_{y} |\bar{b}_{i}(y)|^{2+a} + \frac{1}{\eta^{a+1} N^{a/2}} \frac{1}{N} \sum_{i} \mathbb{E} \sup_{y} |\bar{c}_{i}(y)|^{2+a} = o(1).$$

Condition (2): For every $y_1, y_2 \in \mathcal{Y}$,

$$\begin{split} & \sum_{i} \mathbb{E}|F_{i}(y_{1}) - F_{i}(y_{2})|^{2} \leq C \frac{1}{N} \sum_{i} \mathbb{E}|b_{i}(y_{1}) - b_{i}(y_{2})|^{2} + C \frac{1}{N} \sum_{i} \mathbb{E}|c_{i}(y_{1}) - c_{i}(y_{2})|^{2} \\ \leq & C \mathbb{E}[d_{\psi,i}(y_{1}) - d_{\psi,i}(y_{2})]^{2} + C|\bar{V}_{\psi}(y_{1}) - \bar{V}_{\psi}(y_{2})|^{2} + C \frac{|\bar{V}_{\gamma}(y_{1}) - \bar{V}_{\gamma}(y_{2})|^{2}}{\bar{V}_{\gamma}(y_{1})\bar{V}_{\gamma}(y_{2})} \\ & + \frac{\mathbb{E}|d_{\gamma,i}(y_{1}) - d_{\gamma,i}(y_{2})|^{2}}{\sqrt{\bar{V}_{\gamma}(y_{1})\bar{V}_{\gamma}(y_{2})}} \leq C|y_{1} - y_{2}|^{1/2} \leq \rho(y_{1}, y_{2})^{2}. \end{split}$$

Condition (3): By Assumption 5.4, for every $\delta > 0$,

$$\begin{split} \sup_{\eta>0} \sum_{i} \eta^{2} P \left(\sup_{\rho(y_{1},y_{2})<\delta} |F_{i}(y_{1}) - F_{i}(y_{2})| > \eta \right) \\ \leq \sum_{i} \mathbb{E} \left(\sup_{\rho(y_{1},y_{2})<\delta} |F_{i}(y_{1}) - F_{i}(y_{2})|^{2} \right) \\ \leq \frac{1}{N} \sum_{i} \mathbb{E} \left(\sup_{\rho(y_{1},y_{2})<\delta} |b_{i}(y_{1}) - b_{i}(y_{2})|^{2} \right) + \frac{1}{N} \sum_{i} \mathbb{E} \left(\sup_{\rho(y_{1},y_{2})<\delta} |c_{i}(y_{1}) - c_{i}(y_{2})|^{2} \right) \\ \leq C \mathbb{E} \sup_{\rho(y_{1},y_{2})<\delta} |d_{\psi,i}(y_{1}) - d_{\psi,i}(y_{2})|^{2} \\ + C \left[\sup_{\rho(y_{1},y_{2})<\delta} |\bar{V}_{\psi}(y_{1}) - \bar{V}_{\psi}(y_{2})|^{2} + \sup_{\rho(y_{1},y_{2})<\delta} \frac{|\bar{V}_{\gamma}(y_{1}) - \bar{V}_{\gamma}(y_{2})|^{2}}{\bar{V}_{\gamma}(y_{1})\bar{V}_{\gamma}(y_{2})} \right] \mathbb{E} \left[\sup_{y} d_{\psi,i}(y)^{2} + \sup_{y} \frac{d_{\gamma,i}(y)^{2}}{\bar{V}_{\gamma}(y)} \right] \end{split}$$

$$+\mathbb{E} \sup_{\rho(y_1, y_2) < \delta} \frac{|d_{\gamma, i}(y_1) - d_{\gamma, i}(y_2)|^2}{\sqrt{\bar{V}_{\gamma}(y_1)\bar{V}_{\gamma}(y_2)}} \le \delta^2.$$
 (E.4)

Thus all conditions are satisfied; $\frac{\sum_{i} \alpha_{i}}{s_{NT}}$ is asymptotically tight.

Together, the process $\sum_{i} \alpha_{i}(.)/s_{NT}(.)$ weakly converges to a centered Gaussian process, with covariance kernel

$$H(y_k, y_l) = \lim_{T} \frac{\sigma_T^2(y_k, y_l)}{\sigma_T(y_k)\sigma_T(y_l)}.$$

(iii) Next, we show that $o_P(1) \sup_y \zeta_{NT}(y) s_{NT}^{-1}(y) = o(1)$. We have

$$o(\frac{1}{\sqrt{NT}})\frac{1}{\inf_{y} s_{NT}(y)} = \frac{1}{\inf_{y} \bar{V}_{\psi}(y)}o(1) = o(1)$$

$$o(\frac{1}{\sqrt{N}})\sup_{y} \|\bar{V}_{\gamma}(y)\|^{1/2} s_{NT}^{-1}(y) \le o(1)\sup_{y} (\frac{\bar{V}_{\gamma}(y)}{\bar{V}_{\gamma}(y)})^{1/2} = o(1).$$

Hence uniformly in y,

$$\frac{\widehat{\vartheta}(y) - \vartheta(y)}{s_{NT}(y)} = \frac{\sum_{i} \alpha_{i}(y)}{s_{NT}(y)} + o_{P}(1) \Rightarrow \mathbb{G}$$

This implies the weak convergence.

E.2. Proof of Theorem 5.1.

Proof. Recall that \boldsymbol{w}_i is the exogenous variable and

$$\widehat{\boldsymbol{\theta}}(y) = \frac{1}{N} \sum_{i=1}^{N} \widehat{\boldsymbol{\beta}}_{i}(y) \boldsymbol{w}_{i}' S_{wz,N}, \quad S_{wz,N} := (\frac{1}{N} W'W)^{-1} W' Z (Z' P_{W} Z)^{-1}.$$

Let $S_{wz} := C_1^{-1}C_2(C_2'C_1^{-1}C_2)^{-1}$ where $C_1 = \sum_i \mathbb{E} \boldsymbol{w}_i \boldsymbol{w}_i'$ and $C_2 = \mathbb{E} \boldsymbol{w}_i \boldsymbol{z}_i'$. Then $||S_{wz,N} - S_{wz}|| = O_P(N^{-1/2})$. Also by Lemma H.2, $||\frac{1}{N} \sum_{i=1}^N \gamma_i(y) \boldsymbol{w}_i'|| = o_P(1) ||\bar{V}_{\gamma}(y)||^{1/2}$ uniformly in y. It implies that

$$\frac{1}{N} \sum_{i=1}^{N} \gamma_i(y) \boldsymbol{w}_i' S_{wz,N} = \frac{1}{N} \sum_{i=1}^{N} \gamma_i(y) \boldsymbol{w}_i' S_{wz} + o_P(\frac{1}{\sqrt{N}}) \|\bar{V}_{\gamma}(y)\|^{1/2}.$$
 (E.5)

Write

$$\zeta_{NT}(y) := \frac{1}{\sqrt{NT}} + \frac{1}{\sqrt{N}} \|\bar{V}_{\gamma}(y)\|^{1/2}.$$
(E.6)

By Lemmas D.3, E.1, with assumption $N = o(T^2)$, uniformly in $y \in \mathcal{Y}$,

$$\widehat{\boldsymbol{\theta}}(y) - \boldsymbol{\theta}(y) = \frac{1}{N} \sum_{i=1}^{N} [\widehat{\boldsymbol{\beta}}_{i}(y) - \boldsymbol{\beta}_{i}(y)] \boldsymbol{w}_{i}' S_{wz,N} + \frac{1}{N} \sum_{i=1}^{N} \gamma_{i}(y) \boldsymbol{w}_{i}' S_{wz,N}$$

$$= \frac{1}{NT} \sum_{i=1}^{N} \sum_{t=1}^{T} \mathbb{A}_{1i}(y) \psi_{it}(y) \boldsymbol{w}_{i}' S_{wz,N} + \frac{1}{N} \sum_{i=1}^{N} \gamma_{i}(y) \boldsymbol{w}_{i}' S_{wz,N} + \frac{1}{N} \sum_{i=1}^{N} R_{i,9} \boldsymbol{w}_{i}' S_{wz,N} + \frac{1}{N} \sum_{i=1}^{N} [2R_{i,4} + 2R_{i,5} - \bar{R}_{i,4} - \bar{R}_{i,5}] \boldsymbol{w}_{i}' S_{wz,N} =^{(a)} \frac{1}{NT} \sum_{i=1}^{N} \sum_{t=1}^{T} \mathbb{A}_{1i}(y) \psi_{it}(y) \boldsymbol{w}_{i}' S_{wz} + \frac{1}{N} \sum_{i=1}^{N} \gamma_{i}(y) \boldsymbol{w}_{i}' S_{wz} + O_{P}(T^{-3/2} + T^{-1}N^{-1/2} + T^{-1/2}N^{-1}) + o_{P}(\frac{1}{\sqrt{N}}) \|\bar{V}_{\gamma}(y)\|^{1/2} = \frac{1}{NT} \sum_{i=1}^{N} \sum_{t=1}^{T} \mathbb{A}_{1i}(y) \psi_{it}(y) \boldsymbol{w}_{i}' S_{wz} + \frac{1}{N} \sum_{i=1}^{N} \gamma_{i}(y) \boldsymbol{w}_{i}' S_{wz} + o_{P}(\zeta_{NT}(y)),$$
(E.7)

where (a) follows from (E.5) and Lemma H.2. So for $\eta \neq 0$, uniformly in y, $\eta' \text{vec}(\widehat{\boldsymbol{\theta}}(y) - \boldsymbol{\theta}(y)) = \frac{1}{N} \sum_{i} \eta' \text{vec}(\frac{1}{\sqrt{T}} a_{\psi,i}(y) + a_{\gamma,i}(y) + o_P(\zeta_{NT}(y))$ where

$$\begin{aligned} a_{\psi,i}(y) &= \frac{1}{\sqrt{T}} \sum_{t=1}^{T} \mathbb{A}_{1i}(y) \psi_{it}(y) \boldsymbol{w}_{i}' S_{wz} \\ a_{\gamma,i}(y) &= \gamma_{i}(y) \boldsymbol{w}_{i}' S_{wz} \\ V_{\psi}(y_{k}, y_{l}) &= \frac{1}{N} \sum_{i=1}^{N} \mathbb{E} \left(\text{vec}(a_{\psi,i}(y_{k})) \text{vec}(a_{\psi,i}(y_{l}))' \right) \\ &= \mathbb{E} \left[\left(S_{wz}' \boldsymbol{w}_{i} \boldsymbol{w}_{i}' S_{wz} \right) \otimes \left(\mathbb{A}_{1i}(y_{k}) \mathbb{E} \left(\frac{1}{T} \sum_{s,t \leq T} \psi_{it}(y_{k}) \psi_{it}(y_{l})' | \boldsymbol{w}_{i} \right) \mathbb{A}_{1i}(y_{l}) \right) \right]. \\ V_{\gamma}(y_{k}, y_{l}) &= \frac{1}{N} \sum_{i=1}^{N} \mathbb{E} \left(\text{vec}(a_{\gamma,i}(y_{k})) \text{vec}(a_{\gamma,i}(y_{l}))' \right) \\ &= \mathbb{E} \left[\left(S_{wz}' \boldsymbol{w}_{i} \boldsymbol{w}_{i}' S_{wz} \right) \otimes \mathbb{E} (\gamma_{i}(y_{k}) \gamma_{i}(y_{l})' | \boldsymbol{w}_{i} \right) \right] \\ V_{\psi}(y) &= V_{\psi}(y, y), \quad V_{\gamma}(y) = V_{\gamma}(y, y). \end{aligned}$$

Note that $\operatorname{vec}(a_{\psi,i}(y)) = (S'_{wz}\boldsymbol{w}_i) \otimes \frac{1}{\sqrt{T}} \sum_{t=1}^T \mathbb{A}_{1i}(y)\psi_{it}(y)$, and $\operatorname{vec}(a_{\gamma,i}(y_k)) = (S'_{wz}\boldsymbol{w}_i) \otimes \gamma_i(y)$. Hence $\widehat{\theta} - \theta$ can be written as (H.1) with notation

$$\begin{array}{rcl} d_{\psi,i}(y) &=& \eta' \mathrm{vec}(a_{\psi,i}(y)), & d_{\gamma,i}(y) = \eta' \mathrm{vec}(a_{\gamma,i}(y)) \\ \bar{V}_{\psi}(y_k,y_l) &=& \eta' V_{\psi}(y_k,y_l) \eta, & \bar{V}_{\gamma}(y_k,y_l) = \eta' V_{\gamma}(y_k,y_l) \eta. \end{array}$$

We apply Proposition E.1 by verifying Assumption E.1.

Condition (i). This follows from the assumption that $\mathbb{E}(\gamma_i(y_l)|\psi_{it}(y_k), \boldsymbol{w}_i) = 0$ for all y_k, y_l .

Condition (ii). First, note that $\bar{V}_{\gamma}(y) \geq ||\eta||^2 \lambda_{\min}(V_{\gamma}(y))$ and

$$|d_{\psi,i}(y)| \leq C \|\boldsymbol{w}_i\| \|\frac{1}{\sqrt{T}} \sum_{t=1}^T \psi_{it}(y)\|, \quad |d_{\gamma,i}(y)| \leq C \|\gamma_i(y)\boldsymbol{w}_i'\|$$

$$\bar{V}_{\gamma}(y) \geq \|\eta\|^2 \lambda_{\min}(V_{\gamma}(y)).$$

$$\mathbb{E} \sup_{y} |d_{\psi,i}(y)|^{2+a} \leq C \sqrt{\mathbb{E} \|\boldsymbol{w}_i\|^{4+2a} \mathbb{E} \sup_{y} \|\frac{1}{\sqrt{T}} \sum_{t=1}^T \psi_{it}(y)\|^{4+2a}} < C$$

$$\mathbb{E} \sup_{y} |\frac{d_{\gamma,i}(y)^2}{\bar{V}_{\gamma}(y)}|^a \leq C \mathbb{E} \sup_{y} \left[\frac{\|\gamma_i(y)\boldsymbol{w}_i'\|^2}{\lambda_{\min}(V_{\gamma}(y))}\right]^a < C.$$

Condition (iii). We have

$$\mathbb{E} \sup_{\rho(y_{1},y_{2})<\delta} |d_{\psi,i}(y_{1}) - d_{\psi,i}(y_{2})|^{2} \leq C \sup_{\rho(y_{1},y_{2})<\delta} ||A_{1i}(y_{1}) - A_{1i}(y_{2})||^{2} \mathbb{E} \sup_{y} ||\frac{1}{\sqrt{T}} \sum_{t} \psi_{it} \boldsymbol{w}_{i}'||^{2} \\
+ C \mathbb{E} \sup_{\rho(y_{1},y_{2})<\delta} ||\frac{1}{\sqrt{T}} \sum_{t} \psi_{it}(y_{1}) - \frac{1}{\sqrt{T}} \sum_{t} \psi_{it}(y_{2})||^{2} ||\boldsymbol{w}_{i}||^{2} \leq \delta^{2}.$$

$$\mathbb{E} \sup_{\rho(y_{1},y_{2})<\delta} \frac{|d_{\gamma,i}(y_{1}) - d_{\gamma,i}(y_{2})|^{2}}{\sqrt{\bar{V}_{\gamma}(y_{1})\bar{V}_{\gamma}(y_{2})}} \leq C \mathbb{E} \sup_{\rho(y_{1},y_{2})<\delta} \frac{||\gamma_{i}(y_{1})\boldsymbol{w}_{i} - \gamma_{i}(y_{2})\boldsymbol{w}_{i}||^{2}}{\sqrt{\lambda_{\min}(V_{\gamma}(y_{1}))\lambda_{\min}(V_{\gamma}(y_{2}))}} < \delta^{2} \\
\sup_{\rho(y_{1},y_{2})<\delta} |\bar{V}_{\psi}(y_{1}) - \bar{V}_{\psi}(y_{2})|^{2} \leq C \sup_{\rho(y_{1},y_{2})<\delta} ||V_{\psi}(y_{1}) - V_{\psi}(y_{2})||^{2} \leq \delta^{2} \\
\sup_{\rho(y_{1},y_{2})<\delta} \frac{|\bar{V}_{\gamma}(y_{1}) - \bar{V}_{\gamma}(y_{2})|^{2}}{\bar{V}_{\gamma}(y_{1})\bar{V}_{\gamma}(y_{2})} \leq C \sup_{\rho(y_{1},y_{2})<\delta} \frac{||V_{\gamma}(y_{1}) - V_{\gamma}(y_{2})||^{2}}{\lambda_{\min}(V_{\gamma}(y_{1}))\lambda_{\min}(V_{\gamma}(y_{2}))} \leq \delta^{2}$$

Hence Assumption E.1 holds. Thus the weak convergence of $\frac{\eta' \text{vec}(\widehat{\boldsymbol{\theta}}(y) - \boldsymbol{\theta}(y))}{s_{NT}(y)}$ follows from Proposition E.1.

Lemma E.1. Uniformly in $y \in \mathcal{Y}$

(i)
$$\frac{1}{N} \sum_{i} R_{i,4} \boldsymbol{w}'_{i} = O_{P}(\frac{1}{T\sqrt{N}}), \ \frac{1}{N} \sum_{i} \bar{R}_{i,4} \boldsymbol{w}'_{i} = O_{P}(\frac{1}{T\sqrt{N}})$$

(ii) $\frac{1}{N} \sum_{i} R_{i,5} \boldsymbol{w}'_{i} = O_{P}(\frac{1}{T\sqrt{N}}), \ and \ \frac{1}{N} \sum_{i} \bar{R}_{i,5} \boldsymbol{w}'_{i} = O_{P}(\frac{1}{T\sqrt{N}}).$

Proof. (i) **Term** $\frac{1}{N} \sum_{i} R_{i,4} \boldsymbol{w}'_{i}$. Recall that $\frac{1}{N} \sum_{i} R_{i,4} \boldsymbol{w}'_{i} = \frac{1}{N} \sum_{i} [\mathbb{E}(M_{i}(y)) - M_{i}(y)] \boldsymbol{w}'_{i}$. where by $(AB) \otimes (AB) = (A \otimes A)(B \otimes B)$,

$$M_{i}(y) = \frac{1}{2} \mathbb{A}_{1i} \mathbb{A}_{2i} (\mathbb{A}_{1i} \nabla Q_{i}(\beta_{i})) \otimes (\mathbb{A}_{1i} \nabla Q_{i}(\beta_{i}))$$
$$= \frac{1}{2} \mathbb{A}_{1i} \mathbb{A}_{2i} (\mathbb{A}_{1i} \otimes \mathbb{A}_{1i}) (\nabla Q_{i}(\beta_{i}) \otimes \nabla Q_{i}(\beta_{i}))$$

While this is a random matrix, as the dimension is fixed, we consider a one-dimensional case without loss of generality. In this case, $M_i(y)$ is a scalar variable, which depends

on y through β_i . Let $b_i(y) = \frac{1}{2} \mathbb{A}_{1i} \mathbb{A}_{2i} (\mathbb{A}_{1i} \otimes \mathbb{A}_{1i})$ and

$$a_i(y) = T\nabla Q_i(\beta_i) \otimes \nabla Q_i(\beta_i) - T\mathbb{E}[\nabla Q_i(\beta_i) \otimes \nabla Q_i(\beta_i)].$$

Also, let $F_i(y) = -\frac{1}{\sqrt{N}}a_i(y)b_i(y)\boldsymbol{w}_i'$. Then $\frac{T\sqrt{N}}{N}\sum_i R_{i,4}\boldsymbol{w}_i' = \sum_i F_i(y)$ and $\mathbb{E}F_i(y) = 0$. Let $\ell^{\infty}(\mathcal{Y})$ be the set of all uniformly bounded read functions on \mathcal{Y} . It suffices to show that $\sum_i F_i(y)$ is asymptotically tight in $\ell^{\infty}(\mathcal{Y})$, by verifying conditions of Theorem 2.11.11 in van der Vaart and Wellner (1996).

Define a semi-metric $\rho(y_1, y_2) = \bar{C}|y_1 - y_2|^{1/4}$ for all $y \in \mathcal{Y}$ and some large $\bar{C} > 0$. To verify Condition (1) of the cited theorem, note for every $\eta > 0$, and fix some 0 < a < 2, we use the inequality $x^b 1\{x > \eta\} \le x^{b+a} \eta^{-a}$ for x > 0 to have:

$$\sum_{i} \mathbb{E} \sup_{y} |F_{i}(y)| 1\{\sup_{y} |F_{i}(y)| > \eta\}$$

$$\leq \eta^{-1} \frac{1}{N} \sum_{i} \mathbb{E} \sup_{y} |a_{i}(y)b_{i}(y)\boldsymbol{w}_{i}|^{2} 1\{\sup_{y} |a_{i}(y)b_{i}(y)\boldsymbol{w}_{i}| > \sqrt{N}\eta\}$$

$$\leq \frac{1}{\eta^{a+1}N^{a/2}} \frac{1}{N} \sum_{i} \mathbb{E} \sup_{y} |a_{i}(y)b_{i}(y)\boldsymbol{w}_{i}|^{2+a}$$

$$\leq \frac{C}{\eta^{a+1}N^{a/2}} \frac{1}{N} \sum_{i} [\mathbb{E} \sup_{y} |a_{i}(y)|^{m}]^{b} ||\boldsymbol{w}_{i}||^{4}$$

for some constants b > 0 and m = 4(2+a)/(2-a) using Holder's inequality.

By assumption 5.2 for some c > 0, $\mathbb{E}[\sup_y(\frac{1}{\sqrt{T}}\sum_t \psi_{it}^j(y))^{8+c}|W| < C$. Note that without loss of generality, we can write

$$a_i(y) = \frac{1}{\sqrt{T}} \sum_{t} \psi_{it}^1(y) \frac{1}{\sqrt{T}} \sum_{t} \psi_{it}^2(y) - \mathbb{E}\left[\frac{1}{\sqrt{T}} \sum_{t} \psi_{it}^1(y) \frac{1}{\sqrt{T}} \sum_{t} \psi_{it}^2(y)\right]$$

for some functions $\mathbb{E}\psi_{it}^1(y) = \mathbb{E}\psi_{it}^2(y) = 0$. This implies $\frac{1}{N} \sum_i \mathbb{E} \sup_y |a_i(y)|^m < C$. This verifies Condition (1).

Condition (2): For every $y_1, y_2 \in \mathcal{Y}$,

$$\begin{split} & \sum_{i} \mathbb{E}|F_{i}(y_{1}) - F_{i}(y_{2})|^{2} \leq \frac{1}{N} \sum_{i} (\mathbb{E}|a_{i}(y_{1})b_{i}(y_{1}) - a_{i}(y_{2})b_{i}(y_{2})|^{4})^{1/2} (\mathbb{E}||\boldsymbol{w}_{i}||^{4})^{1/2} \\ & \leq C \frac{1}{N} \sum_{i} b_{i}(y_{1})^{2} \frac{1}{N} \sum_{i} (\mathbb{E}|a_{i}(y_{1}) - a_{i}(y_{2})|^{4})^{1/2} + C \frac{1}{N} \sum_{i} |b_{i}(y_{1}) - b_{i}(y_{2})|^{2} \frac{1}{N} \sum_{i} (\mathbb{E}a_{i}(y_{2})^{4})^{1/2} \\ & \leq C \frac{1}{N} \sum_{i} (\mathbb{E}|a_{i}(y_{1}) - a_{i}(y_{2})|^{4})^{1/2} + C \frac{1}{N} \sum_{i} |b_{i}(y_{1}) - b_{i}(y_{2})|^{2} \\ & \leq C|y_{1} - y_{2}|^{1/2} \leq C \rho(y_{1}, y_{2})^{2}. \end{split}$$

In the third line above, $\frac{1}{N}\sum_{i}|b_{i}(y_{1})-b_{i}(y_{2})|^{2} < C|y_{1}-y_{2}|^{2}$ since $\mathbb{A}_{1i}(y)$ and $\mathbb{A}_{2i}(y)$ are Lipschitz continuous with universe constants.

To show $\frac{1}{N}\sum_i (\mathbb{E}|a_i(y_1) - a_i(y_2)|^4)^{1/2} < C|y_1 - y_2|^{1/2}$, note that the left hand side is bounded by $I_1 + I_2$ where for $A^{\otimes 2} := A \otimes A$,

$$I_{1} = \left[\frac{1}{N}\sum_{i} |\mathbb{E}(\frac{1}{\sqrt{T}}\sum_{t}\psi_{it}(y_{1}))^{\otimes 2} - \mathbb{E}(\frac{1}{\sqrt{T}}\sum_{t}\psi_{it}(y_{2}))^{\otimes 2}|^{4}\right]^{1/2} \leq C|y_{1} - y_{2}|^{2}$$

$$I_{2} = \left[\frac{1}{N}\sum_{i} \mathbb{E}|(\frac{1}{\sqrt{T}}\sum_{t}\psi_{it}(y_{1}))^{\otimes 2} - (\frac{1}{\sqrt{T}}\sum_{t}\psi_{it}(y_{2}))^{\otimes 2}|^{4}\right]^{1/2}.$$

The bound for I_1 is due to the Lipschitz continuity with a universe constant (Assumption 5.4). To bound I_2 , we fix any two elements of $\psi_{it}(y)$: $\psi_{it}(y_1)^1$ and $\psi_{it}(y_1)^2$, and let $f_j(y) = \frac{1}{\sqrt{T}} \sum_t \psi_{it}(y)^j$ for j = 1, 2. Then

$$\left[\frac{1}{N}\sum_{i}\mathbb{E}|f_{1}(y_{1})f_{2}(y_{1}) - f_{1}(y_{2})f_{2}(y_{2})|^{4}\right]^{1/2} \\
\leq C\left(\max_{j=1,2}\frac{1}{N}\sum_{i}\mathbb{E}|f_{1}(y_{1}) - f_{1}(y_{2})|^{8}\right)^{1/4}\left(\max_{j=1,2}\sup_{y}\frac{1}{N}\sum_{i}\mathbb{E}|f_{j}(y)|^{8}\right)^{1/4} \\
\leq C|y_{1} - y_{2}|^{1/2}.$$

The last inequality is due to Assumption 5.2. This verifies Condition (2). Condition (3): For every $\delta > 0$,

$$\sup_{\eta>0} \sum_{i} \eta^{2} P\left(\sup_{\rho(y_{1},y_{2})<\delta} |F_{i}(y_{1}) - F_{i}(y_{2})| > \eta\right)
\leq \sum_{i} \mathbb{E}\left(\sup_{\rho(y_{1},y_{2})<\delta} |F_{i}(y_{1}) - F_{i}(y_{2})|^{2}\right)
\leq \frac{1}{N} \sum_{i} \mathbb{E}\left(\sup_{\rho(y_{1},y_{2})<\delta} |a_{i}(y_{1})b_{i}(y_{1}) - a_{i}(y_{2})b_{i}(y_{2})|^{2} \|\boldsymbol{w}_{i}\|^{2}\right)
\leq C \frac{1}{N} \sum_{i} (\mathbb{E}\sup_{|y_{1}-y_{2}|<(\delta/\bar{C})^{4}} |a_{i}(y_{1}) - a_{i}(y_{2})|^{4})^{1/2} + C \frac{1}{N} \sum_{i} \sup_{|y_{1}-y_{2}|<(\delta/\bar{C})^{4}} |b_{i}(y_{1}) - b_{i}(y_{2})|^{2}
< \delta^{2}$$

by choosing a sufficiently large \bar{C} in the definition of ρ . In the above, to bound $\frac{1}{N} \sum_{i} (\mathbb{E} \sup_{|y_1-y_2|<(\delta/\bar{C})^4} |a_i(y_1)-a_i(y_2)|^4)^{1/2}$, note that a similar argument as verifying Condition (2) yields, by Assumption 5.2,

$$\frac{1}{N} \sum_{i} \left(\mathbb{E} \sup_{|y_1 - y_2| < (\delta/\bar{C})^4} |f_1(y_1) f_2(y_1) - f_1(y_2) f_2(y_2)|^4 \right)^{1/2} \\
\leq C \frac{1}{N} \sum_{i} \left(\mathbb{E} \sup_{|y_1 - y_2| < (\delta/\bar{C})^4} |f_1(y_1) - f_1(y_2)|^8 \right)^{1/4}$$

$$\leq C(\delta/\bar{C})^2 < \delta^2$$
.

Hence all sufficient conditions of Theorem 2.11.11 in van der Vaart and Wellner (1996) are verified. Thus $\sum_i F_i(y) = O_P(1)$ uniformly in y.

(ii) **Term** $\frac{1}{N} \sum_{i} R_{i,5} \boldsymbol{w}'_{i}$. Recall that

$$\frac{1}{N} \sum_{i} R_{i,5} \mathbf{w}'_{i} = \frac{1}{T\sqrt{N}} \sum_{i} F_{i}(y)$$

$$F_{i}(y) = \frac{1}{\sqrt{N}} \mathbb{A}_{1i} M_{i}(y) \mathbf{w}'_{i}$$

$$M_{i}(y) = T(A_{1i}^{-1} - \mathbb{A}_{1i}^{-1}) \mathbb{A}_{1i} \nabla Q_{i}(\beta_{i}) - T \mathbb{E}((A_{1i}^{-1} - \mathbb{A}_{1i}^{-1}) \mathbb{A}_{1i} \nabla Q_{i}(\beta_{i}))$$

We note $\mathbb{E}F_i(y) = 0$. It remains to show $\sum_i F_i(y)$ to be asymptotically tight by verifying the conditions of Theorem 2.11.11 in van der Vaart and Wellner (1996).

Condition (1): for every $\eta > 0$, fix 0 < a < 2, by the same argument as for $\frac{1}{N} \sum_{i} R_{i,4} \boldsymbol{w}'_{i}$,

$$\sum_{i} \mathbb{E} \sup_{y} |F_{i}(y)| 1\{\sup_{y} |F_{i}(y)| > \eta\} \le \frac{C}{\eta^{a+1} N^{a/2}} \frac{1}{N} \sum_{i} \mathbb{E} \sup_{y} |M_{i}(y)|^{2+a} \|\boldsymbol{w}_{i}\|^{2+a}$$

$$\le \frac{C}{\eta^{a+1} N^{a/2}} \frac{1}{N} \sum_{i} [\mathbb{E} \sup_{y} |\sqrt{T} (\mathbb{A}_{1i}^{-1} - A_{1i}^{-1})|^{4+2a}]^{1/2} |[\mathbb{E} \sup_{y} |\sqrt{T} \nabla Q_{i}(\beta_{i})|^{8+4a}]^{1/4} + o(1)$$

$$= o(1).$$

Condition (2). Define $a_i(y) = \sqrt{T} \mathbb{A}_{1i} [A_{1i}^{-1} - \mathbb{A}_{1i}^{-1}] \mathbb{A}_{1i}$ and $b_i(y) = \sqrt{T} \nabla Q_i(\beta_i)$. Then $F_i(y) = \frac{1}{\sqrt{N}} [a_i(y)b_i(y) - \mathbb{E}a_i(y)b_i(y)] \boldsymbol{w}_i'$, for $\mathbb{E} = \mathbb{E}(|\boldsymbol{w}_i|)$,

$$\sum_{i} \mathbb{E}|F_{i}(y_{1}) - F_{i}(y_{2})|^{2} \leq C \frac{1}{N} \sum_{i} \mathbb{E}|a_{i}(y_{1})b_{i}(y_{1}) - a_{i}(y_{2})b_{i}(y_{2})|^{2} \|\boldsymbol{w}_{i}\|^{2}$$

$$+ C \frac{1}{N} \sum_{i} \mathbb{E}\|\mathbb{E}a_{i}(y_{1})b_{i}(y_{1}) - \mathbb{E}a_{i}(y_{2})b_{i}(y_{2})\|^{2} \|\boldsymbol{w}_{i}\|^{2}$$

$$\leq C \frac{1}{N} \sum_{i} [\mathbb{E}\|a_{i}(y_{1}) - a_{i}(y_{2})\|^{4}]^{1/2} + C \frac{1}{N} \sum_{i} [\mathbb{E}\|b_{i}(y_{1}) - b_{i}(y_{2})\|^{4}]^{1/2}.$$

where we used assumption $\operatorname{Var}(a_i(y)|\boldsymbol{w}_i) < \infty$. The second term is bounded by $C|y_1 - y_2|^{1/2} = C\rho(y_1, y_2)^2$. We now work on the first term. Let $c_i(y) = \sqrt{T}[A_{1i}^{-1}(y) - A_{1i}^{-1}(y)]$.

$$a_{i}(y_{1}) - a_{i}(y_{2}) = \mathbb{A}_{1i}(y_{1})c_{i}(y_{1})\mathbb{A}_{1i}(y_{1}) - \mathbb{A}_{1i}(y_{2})c_{i}(y_{2})\mathbb{A}_{1i}(y_{2})$$

$$= [\mathbb{A}_{1i}(y_{1}) - \mathbb{A}_{1i}(y_{2})]c_{i}(y_{1})\mathbb{A}_{1i}(y_{1}) + \mathbb{A}_{1i}(y_{2})[c_{i}(y_{1}) - c_{i}(y_{2})]\mathbb{A}_{1i}(y_{1})$$

$$+ \mathbb{A}_{1i}(y_{2})c_{i}(y_{2})[\mathbb{A}_{1i}(y_{1}) - \mathbb{A}_{1i}(y_{2})].$$

Hence

$$\left[\frac{1}{N}\sum_{i}\mathbb{E}\|a_{i}(y_{1}) - a_{i}(y_{2})\|^{4}\right]^{1/2} \leq C \max_{i}\|\mathbb{A}_{1i}(y_{1}) - \mathbb{A}_{1i}(y_{2})\|^{2}\left[\frac{1}{N}\sum_{i}\mathbb{E}\|c_{i}(y_{1})\|^{8}\right]^{1/4} \\
 + \left[\frac{1}{N}\sum_{i}\mathbb{E}\|c_{i}(y_{1}) - c_{i}(y_{2})\|^{4}\right]^{1/2} \\
 \leq C|y_{1} - y_{2}|^{2} + \left[\frac{1}{N}\sum_{i}\mathbb{E}\|c_{i}(y_{1}) - c_{i}(y_{2})\|^{4}\right]^{1/2} \\
 \leq C|y_{1} - y_{2}|^{1/2},$$

where the bound for terms involving $\mathbb{A}_{1i}(y_1) - \mathbb{A}_{1i}(y_2)$ simply applies the fact that \mathbb{A}_{1i} is continuously differentiable with respect to y, with bounded gradients uniformly in (y, i) (almost surely).

Condition (3): For every $\delta > 0$, for sufficiently large \bar{C} ,

$$\begin{split} \sup_{\eta>0} \sum_{i} \eta^{2} P \left(\sup_{\rho(y_{1},y_{2})<\delta} |F_{i}(y_{1}) - F_{i}(y_{2})| > \eta \right) \\ &\leq \frac{1}{N} \sum_{i} \mathbb{E} \left(\sup_{\rho(y_{1},y_{2})<\delta} |a_{i}(y_{1})b_{i}(y_{1}) - a_{i}(y_{2})b_{i}(y_{2}) - \mathbb{E}[a_{i}(y_{1})b_{i}(y_{1}) - a_{i}(y_{2})b_{i}(y_{2})]|^{2} \|\boldsymbol{w}_{i}\|^{2} \right) \\ &\leq C \frac{1}{N} \sum_{i} (\mathbb{E} \sup_{|y_{1}-y_{2}|<(\delta/\bar{C})^{4}} |a_{i}(y_{1}) - a_{i}(y_{2})|^{4})^{1/2} + C \frac{1}{N} \sum_{i} (\mathbb{E} \sup_{|y_{1}-y_{2}|<(\delta/\bar{C})^{4}} |b_{i}(y_{1}) - b_{i}(y_{2})|^{4})^{1/2} \\ &+ C \frac{1}{N} \sum_{i} \mathbb{E} \left(\sup_{\rho(y_{1},y_{2})<\delta} \mathbb{E}||a_{i}(y_{1}) - a_{i}(y_{2})||^{2} \|\boldsymbol{w}_{i}\|^{2} \right) \sup_{y} \mathbb{E}||b_{i}(y)||^{2} \\ &+ C \frac{1}{N} \sum_{i} \mathbb{E} \left(\sup_{\rho(y_{1},y_{2})<\delta} \mathbb{E}||b_{i}(y_{1}) - b_{i}(y_{2})||^{2} \|\boldsymbol{w}_{i}\|^{2} \right) \sup_{y} \mathbb{E}||a_{i}(y)||^{2} \\ &\leq (C/\bar{C})\delta^{2} + C[\frac{1}{N} \sum_{i} \mathbb{E} \sup_{|y_{1}-y_{2}|<(\delta/\bar{C})^{4}} |b_{i}(y_{1}) - b_{i}(y_{2})|^{4})^{1/2} \\ &+ C \sup_{\boldsymbol{w}_{i}} \sup_{|y_{1}-y_{2}|<(\delta/\bar{C})^{4}} |b_{i}(y_{1}) - c_{i}(y_{2})||^{2} + ||b_{i}(y_{1}) - b_{i}(y_{2})||^{2}] \leq \delta^{2}. \end{split}$$

The proof of $\frac{1}{N} \sum_{i} \bar{R}_{i,d} \boldsymbol{w}'_{i}$ is the same.

Lemma E.2. $\inf_{y} \lambda_{\min}(V_{\psi}(y)) > c > 0$.

Proof. We first define some notation. For matrices we write $A \ge 0$ if A is semipositive definite, and write $A \ge B$ if $A - B \ge 0$. Let $G_i(y) := \mathbb{A}_{1i}(y) \mathsf{Var}(\frac{1}{\sqrt{T}} \sum_{t \le T} \psi_{it}(y)) \mathbb{A}_{1i}(y)$.

Let $S_i = S'_{wz} \boldsymbol{w}_i \boldsymbol{w}_i' S_{wz}$ and $S_{\psi,i}(y) = \mathsf{Var}(\frac{1}{\sqrt{T}} \sum_{t < T} \psi_{it}(y) | \boldsymbol{w}_i)$. Then almost surely

$$\inf_{Y_M} \min_{i} \lambda_{\min}(G_i(y)) \ge \inf_{Y_M} \min_{i} \lambda_{\min}^2(\mathbb{A}_{i,y1}) \min_{i} \lambda_{\min}(S_{\psi,i}(y)) > c.$$

So $S_i \otimes [G_i(y) - cI] \geq 0$, which implies $S_i \otimes G_i(y) \geq S_i \otimes (cI)$. Let v_y be the eigenvector of $V_{\psi}(y)$ corresponding to its smallest eigenvalue,

$$\inf_{Y_M} \lambda_{\min}(V_{\psi}(y)) = \inf_{Y_M} v_y' \mathbb{E}[S_i \otimes G_i(y)] v_y \ge \inf_{Y_M} v_y' [\mathbb{E}S_i \otimes (cI)] v_y
= \inf_{Y_M} v_y' [(\mathbb{E}S_i) \otimes (cI)] v_y \ge \lambda_{\min} [(\mathbb{E}S_i) \otimes (cI)]
= c \lambda_{\min}(\mathbb{E}S_i) = c \lambda_{\min}(S_{wz}' \mathbb{E} \boldsymbol{w}_i \boldsymbol{w}_i' S_{wz}) > c.$$

Lemma E.3. Let $X_i(y_1, y_2)$ be a random variable so that there are C, c > 0, for all $\epsilon > 0$ $\frac{1}{N} \sum_i \mathbb{E} \sup_{|y_1 - y_2| \le \epsilon} ||X_i(y_1, y_2)|| < C\epsilon^c$. Then for all $y_1 \ne y_2$,

$$\frac{1}{N} \sum_{i} \mathbb{E} ||X(y_1, y_2)|| < C|y_1 - y_2|^c.$$

Proof.

$$\frac{1}{N} \sum_{i} \mathbb{E}|X(y_1, y_2)| \le \sup_{\epsilon > 0} \frac{1}{\epsilon^c} \frac{1}{N} \sum_{i} \mathbb{E} \sup_{|y_1 - y_2| = \epsilon} ||X(y_1, y_2)|| |y_1 - y_2|^c \le C|y_1 - y_2|^c.$$

APPENDIX F. PROOF OF THEOREM 5.2

We present the proof for a general case where, consider functionals taking the form

$$\vartheta^g(y) = \mathbb{E}_t f(\boldsymbol{\beta}_i(y), \boldsymbol{\theta}(y), D_{it})$$

for some known function f and "data" D_{it} . This admits both the actual distribution $f(\boldsymbol{\beta}_i(y), \boldsymbol{\theta}(y), D_{it}) = \Lambda(-\boldsymbol{x}'_{it}\boldsymbol{\beta}_i(y))$, and the counterfactual distribution $f(\boldsymbol{\beta}_i(y), \boldsymbol{\theta}(y), D_{it}) = \Lambda(-h_{it}(\boldsymbol{x}_{it})'\boldsymbol{\beta}_i^g(y))$, where $\boldsymbol{\beta}_i^g(y) = \boldsymbol{\theta}(y)[g(\boldsymbol{z}_i) - \boldsymbol{z}_i] + \boldsymbol{\beta}_i(y)$, as special cases.

We apply Proposition E.1 by verifying Assumption E.1. For any random variable x_{it} , let

$$\mathbb{Z}_t(oldsymbol{x}_{it}) := rac{oldsymbol{x}_{it} - \mathbb{E}_t oldsymbol{x}_{it}}{\sqrt{\mathsf{Var}_t(oldsymbol{x}_{it})}}$$

where \mathbb{E}_t and Var_t are the expectation and variance operators with respect to the cross-sectional distribution of \boldsymbol{x}_{it} given t.

F.1. The functional $\vartheta^g(y) = \mathbb{E}_t f(\boldsymbol{\beta}_i(y), \boldsymbol{\theta}(y), D_{it})$. We estimate it by the debiased estimator

$$\widehat{\vartheta}^g(y) = \frac{1}{N} \sum_i f(\widehat{\boldsymbol{\beta}}_i(y), \widehat{\boldsymbol{\theta}}(y), D_{it}) - \frac{1}{2NT} \sum_i \operatorname{tr} \left[\partial_{\beta}^2 f(\widehat{\boldsymbol{\beta}}_i(y), \widehat{\boldsymbol{\theta}}(y), D_{it}) \widehat{\boldsymbol{\Sigma}}_i(y)^{-1} \right]$$

where $\widehat{\Sigma}_i(y) = -\nabla^2 Q_{y,i}(\widehat{\boldsymbol{\beta}}_i(y)).$

Let $\partial_{\beta} f_i(y) = \partial_{\beta} f_i(\beta_i(y), \boldsymbol{\theta}(y), y)$, $\ddot{f}_{i,\beta} := \partial_{\beta}^2 f(\beta_i(y), \boldsymbol{\theta}(y), D_{it})$, $\ddot{f}_{i,\theta} := \partial_{\theta}^2 f(\beta_i(y), \boldsymbol{\theta}(y), D_{it})$, and $\ddot{f}_{i,\beta\theta} := \partial_{\beta\theta}^2 f(\beta_i(y), \boldsymbol{\theta}(y), D_{it})$. In addition, let $\bar{G}(y) = \mathbb{E}_t \partial_{\theta} f(\beta_i(y), \boldsymbol{\theta}(y), D_{it})'$, where ∂_{θ} is taken with respect to the coordinates of $\operatorname{vec}(\theta)$.

Assumption F.1. (i) $\max_i \mathbb{E} \sup_y \|\nabla f_i\|^8 + \max_i \mathbb{E} \sup_y \|\nabla^2 f_i\|^4 < C$.

(ii) There is C > 0, for all y_1, y_2 , and i,

$$\mathbb{E}|\partial_{\beta}f_{i}(y_{1}) - \partial_{\beta}f_{i}(y_{2})|^{4} + \mathbb{E}|\ddot{f}_{i,\beta}(y_{1}) - \ddot{f}_{i,\beta}(y_{2})|^{4} \le C|y_{1} - y_{2}|^{4}.$$

- (iii) $\mathbb{E}[\psi_{it}(y_k)|\beta_i(y_l), D_{it}] = 0$ and $Var_t(d_{\psi,i}(y)) > c > 0$.
- (iv) $\mathbb{E}\sup_{y} \left[\mathbb{Z}_{t}(\boldsymbol{w}_{i}'S_{wz}\bar{G}(y)\gamma_{i}(y) + f(\boldsymbol{\beta}_{i}(y),\boldsymbol{\theta}(y),D_{it})) \right]^{4} < C.$
- (v) Write $f(y) = f(\beta_i(y), \theta(y), D_{it})$ for simplicity.

$$\mathbb{E} \sup_{\rho(y_1, y_2) < \delta} \frac{|f(y_1) - \mathbb{E}f(y_1) - (f(y_2) - \mathbb{E}f(y_2))|^2}{\sqrt{\bar{V}_{\gamma}(y_1)\bar{V}_{\gamma}(y_2)}} \le \delta^2$$

$$\mathbb{E} \sup_{\rho(y_1, y_2) < \delta} \frac{||\gamma_i(y_1)w' - \gamma_i(y_2)w'||^2}{\sqrt{\bar{V}_{\gamma}(y_1)\bar{V}_{\gamma}(y_2)}} \le \delta^2, \quad \sup_{\rho(y_1, y_2) < \delta} \frac{|\bar{V}_{\gamma}(y_1) - \bar{V}_{\gamma}(y_2)|^2}{\bar{V}_{\gamma}(y_1)\bar{V}_{\gamma}(y_2)} \le \delta^2.$$

(vi) $\sup_{y} \|\bar{G}(y)\| < C$, and $\|\bar{G}(y_1) - \bar{G}(y_2)\| < C|y_1 - y_2|$.

Define

$$\bar{V}_{\psi}(y_k, y_l) = \mathbb{E}_t[\partial_{\beta} f_i(y_k)' \mathbb{A}_{1i}(y_k) \frac{1}{T} \sum_{sl} \psi_{is}(y_k) \psi_{il}(y_l)' \mathbb{A}_{1i}(y_l) \partial_{\beta} f_i(y_l)],$$

$$\bar{V}_{\gamma}(y_k, y_l) = \operatorname{Cov}_t[f(\beta_i(y_k), \boldsymbol{\theta}(y_k), D_{it}), f(\beta_i(y_l), \boldsymbol{\theta}(y_l), D_{it})]$$

$$\sigma_T^2(y_k, y_l) = \frac{1}{T} \bar{V}_{\psi}(y_k, y_l) + \bar{V}_{\gamma}(y_k, y_l)$$

$$\sigma_T^2(y) = \sigma_T^2(y, y), \quad s_{NT}^2(y) = \frac{1}{N} \sigma_T^2(y)$$

$$H = \lim_T (\frac{\sigma_T^2(y_k, y_l)}{\sigma_T(y_k) \sigma_T(y_l)})_{M \times M}$$

Proposition F.1. Suppose Assumption F.1 holds. Also, $N = o(T^2)$ and $NL^2 = o(T^3)$. Then

$$\frac{\widehat{\vartheta}^g(\cdot) - \vartheta^g(\cdot)}{s_{NT}(\cdot)} \Rightarrow \mathbb{G}(\cdot)$$

28

where $\mathbb{G}(\cdot)$ is a centered Gaussian process with covariance kernel

$$H(y_k, y_l) = \lim_{T} \frac{\sigma_T^2(y_k, y_l)}{\sigma_T(y_k)\sigma_T(y_l)}.$$

Proof. Lemma F.1 shows uniformly in y,

$$\widehat{\vartheta}^g(y) - \vartheta^g(y) = \frac{1}{N} \sum_{i=1}^N \left[\frac{1}{\sqrt{T}} d_{\psi,i}(y) + d_{\gamma,i}(y) \right] + o_P(\zeta_{NT}(y)),$$

where $\partial_{\beta} f_i(y) := \partial_{\beta} f(\boldsymbol{\beta}_i(y), \boldsymbol{\theta}(y), D_{it}), \, \zeta_{NT} = \frac{1}{\sqrt{NT}} + \bar{V}_{\gamma}(y),$

$$d_{\psi,i}(y) = \frac{1}{\sqrt{T}} \sum_{t=1}^{T} (\boldsymbol{w}_{i}' S_{wz} \bar{G}(y) - \partial_{\beta} f_{i}(y)') \mathbb{A}_{1i}(y) \psi_{it}(y)$$

$$d_{\gamma,i}(y) = \boldsymbol{w}_{i}' S_{wz} \bar{G}(y) \gamma_{i}(y) + f(\boldsymbol{\beta}_{i}(y), \boldsymbol{\theta}(y), D_{it}) - \mathbb{E}_{t} f(\boldsymbol{\beta}_{i}(y), \boldsymbol{\theta}(y), D_{it}).$$

We now verify the three conditions in Assumption E.1.

Assumption E.1 (i). This follows from $\mathbb{E}[\psi_{it}(y_k)|\gamma_i(y_l), \boldsymbol{w}_i, \beta_i(y_l), D_{it}] = 0.$ Assumption E.1 (ii).

$$\mathbb{E}\sup_{y}|d_{\psi,i}(y)|^{2+a} \leq C\mathbb{E}\sup_{y}\left\|\frac{1}{\sqrt{T}}\sum_{t=1}^{T}\psi_{it}(y)\boldsymbol{w}_{i}'\right\|^{2+a} + C\mathbb{E}\sup_{y}\left\|\frac{1}{\sqrt{T}}\sum_{t=1}^{T}\psi_{it}(y)\partial_{\beta}f_{i}(y)'\right\|^{2+a}$$

$$< C$$

$$\mathbb{E}\sup_{y}\left|\frac{d_{\gamma,i}(y)^{2}}{\bar{V}_{\gamma}(y)}\right|^{a} \leq C\mathbb{E}\sup_{y}\left[\mathbb{Z}_{t}(\boldsymbol{w}_{i}'S_{wz}\bar{G}(y)\gamma_{i}(y) + f(\boldsymbol{\beta}_{i}(y),\boldsymbol{\theta}(y),D_{it}))\right]^{2a} < C.$$

Assumption E.1 (iii). This condition is verified using the triangular inequality and the primitive inequalities in Assumption F.1.

Hence Assumption E.1 is verified. We then have the weak convergence, following from Proposition E.1. \Box

Lemma F.1. Uniformly in y,

$$\widehat{\vartheta}^{g}(y) - \vartheta^{g}(y) = o_{P}(\zeta_{NT}(y)) + \frac{1}{NT} \sum_{it} (\boldsymbol{w}_{i}' S_{wz} \bar{G}(y) - \partial_{\beta} f_{i}(y)') \mathbb{A}_{1i}(y) \psi_{it}(y)
+ \frac{1}{N} \sum_{i=1}^{N} (\boldsymbol{w}_{i}' S_{wz} \bar{G}(y) \gamma_{i}(y) + [f(\boldsymbol{\beta}_{i}(y), \boldsymbol{\theta}(y), D_{it}) - \mathbb{E}_{t} f(\boldsymbol{\beta}_{i}(y), \boldsymbol{\theta}(y), D_{it})] \right).$$

Proof. Write $\partial_{\beta} f_i(y) := \partial_{\beta} f(\beta_i(y), \boldsymbol{\theta}(y), D_{it})$. Let $G_N(y) := \frac{1}{N} \sum_i \partial_{\theta} f(\beta_i(y), \boldsymbol{\theta}(y), D_{it})$, where ∂_{θ} is taken with respect to the coordinates of $\operatorname{vec}(\theta)$. By the Taylor expansion up to the second order, (for the first term involving $\widehat{\theta} - \theta$, use the identity $\operatorname{tr}(A'B) =$

vec(A)'vec(B):

$$\begin{split} \frac{1}{N} \sum_{i} f(\widehat{\boldsymbol{\beta}}_{i}(y), \widehat{\boldsymbol{\theta}}(y), D_{it}) - f(\boldsymbol{\beta}_{i}(y), \boldsymbol{\theta}(y), D_{it}) &= D_{0} + \ldots + D_{3} + R_{1} \\ D_{0} &:= \frac{1}{N} \sum_{i} \partial_{\beta} f_{i}(y)'(\widehat{\boldsymbol{\beta}}_{i}(y) - \boldsymbol{\beta}_{i}(y)) \\ D_{1} &:= \frac{1}{2N} \sum_{i} \operatorname{tr} \left[\ddot{f}_{i,\beta}(\widehat{\boldsymbol{\beta}}_{i}(y) - \boldsymbol{\beta}_{i}(y))(\widehat{\boldsymbol{\beta}}_{i}(y) - \boldsymbol{\beta}_{i}(y))' \right] \\ D_{2} &:= \operatorname{tr} [G_{N}(y)(\widehat{\boldsymbol{\theta}}(y) - \boldsymbol{\theta}(y))], \\ &= \operatorname{tr} \left[\frac{1}{NT} \sum_{it} G_{N}(y) \mathbb{A}_{1i}(y) \psi_{it}(y) \boldsymbol{w}_{i}' S_{wz} \right] + \operatorname{tr} \left[\frac{1}{N} \sum_{i=1}^{N} G_{N}(y) \gamma_{i}(y) \boldsymbol{w}_{i}' S_{wz} \right] + o_{P}(\zeta_{NT}(y)) \\ &= \frac{1}{NT} \sum_{it} \boldsymbol{w}_{i}' S_{wz} G(y) \mathbb{A}_{1i}(y) \psi_{it}(y) + \frac{1}{N} \sum_{i=1}^{N} \boldsymbol{w}_{i}' S_{wz} G(y) \gamma_{i}(y) + o_{P}(\zeta_{NT}(y)) \\ D_{3} &:= \frac{1}{N} \sum_{i} (\widehat{\boldsymbol{\beta}}_{i}(y) - \widehat{\boldsymbol{\beta}}_{i}(y))' \ddot{f}_{i,\beta\theta}(\widehat{\boldsymbol{\theta}} - \boldsymbol{\theta}) + (\widehat{\boldsymbol{\theta}} - \boldsymbol{\theta})' \frac{1}{2N} \sum_{i} \ddot{f}_{i,\theta}(\widehat{\boldsymbol{\theta}} - \boldsymbol{\theta}) = o_{P}(\zeta_{NT}(y)) \\ &(\text{F.1}) \end{split}$$

where for some a_i ,

$$R_1 = \frac{1}{6N} \sum_i \partial_{\beta}^3 f(a_i, D_{it}) (\widehat{\boldsymbol{\beta}}_i(y) - \boldsymbol{\beta}_i(y)) \otimes (\widehat{\boldsymbol{\beta}}_i(y) - \boldsymbol{\beta}_i(y)) \otimes (\widehat{\boldsymbol{\beta}}_i(y) - \boldsymbol{\beta}_i(y)).$$

We have

$$\sup_{y} R_{1} \leq \sup_{y} \frac{C}{N} \sum_{i} \|\widehat{\beta}_{i} - \beta_{i}\|^{3} = O_{P}(\frac{1}{T^{3/2}}) = o_{P}(\frac{1}{\sqrt{NT}}).$$

In the above, D_2 is analyzed by using (E.7). Also all o_P terms are uniform in y. To analyze $D_0 + D_1$, by Lemma D.2, $\widehat{\beta}_i - \beta_i = -\mathbb{A}_{1i} \frac{1}{T} \sum_t \psi_{it}(y) + R_{i,4} + R_{i,5} + \widetilde{\Delta}_i$ where $\sup_y \frac{1}{N} \sum_i \|\widetilde{\Delta}_i\|^2 = O_P(L^2T^{-3})$. Substitute to the above expression,

$$\begin{split} &D_0 + D_1 \\ &= -\frac{1}{N} \sum_i \partial_\beta f_i(y)' \mathbb{A}_{1i} \frac{1}{T} \sum_t \psi_{it}(y) + \frac{1}{2NT} \sum_i \operatorname{tr} \left[\ddot{f}_{i,\beta} \mathbb{E} v_i(y) \right] + \sum_{d=1}^3 H_d \\ H_1 &:= \frac{1}{2NT} \sum_i \operatorname{tr} \left[\ddot{f}_{i,\beta}(v_i(y) - \mathbb{E} v_i(y)) \right] \\ H_2 &:= \frac{1}{N} \sum_i \partial_\beta f_i(y)' (R_{i,4} + R_{i,5}) \\ H_3 &:= \frac{1}{N} \sum_i \partial_\beta f_i(y)' \widetilde{\Delta}_i - \frac{1}{2N} \sum_i \operatorname{tr} \left[\ddot{f}_{i,\beta} \mathbb{A}_{1i} \frac{1}{T} \sum_t \psi_{it}(y) (R_{i,4} + R_{i,5})' \right] \\ &- \frac{1}{2N} \sum_i \operatorname{tr} \left[\ddot{f}_{i,\beta} \mathbb{A}_{1i} \frac{1}{T} \sum_t \psi_{it}(y) \widetilde{\Delta}_i' \right] \end{split}$$

$$\begin{split} & + \frac{1}{2N} \sum_{i} \operatorname{tr} \left[\ddot{f}_{i,\beta} (R_{i,4} + R_{i,5}) (\widehat{\boldsymbol{\beta}}_i(y) - \boldsymbol{\beta}_i(y))' \right] + \frac{1}{2N} \sum_{i} \operatorname{tr} \left[\ddot{f}_{i,\beta} \widetilde{\Delta}_i (\widehat{\boldsymbol{\beta}}_i(y) - \boldsymbol{\beta}_i(y))' \right] \\ v_i(y) & := & \mathbb{A}_{1i} \frac{1}{\sqrt{T}} \sum_{t} \psi_{it}(y) \frac{1}{\sqrt{T}} \sum_{s} \psi_{is}(y)' \mathbb{A}_{1i}. \end{split}$$

We proceed as following steps. Step 1, show $\sum_{d=1}^{3} H_d$ is negligible. Step 2, estimate the bias $\mathbb{E}v_i(y)$ by $\widehat{\Sigma}_i(y)^{-1}$ and compute the debiased estimator, and show that the bias estimation is negligible.

step 1. Write $F_i(y) = \frac{1}{2\sqrt{N}} \text{tr} \left[\ddot{f}_{i,\beta}(v_i(y) - \mathbb{E}v_i(y)) \right]$. Then $H_1 = \frac{1}{T\sqrt{N}} \sum_i F_i(y)$. We now show $\sum_i F_i(y) = O_P(1)$ uniformly in y by showing it is asymptotically tight. For notational simplicity, we focus on an arbitrary element of $\ddot{f}_{i,\beta}B_i(y)$ and continue using $\ddot{f}_{i,\beta}B_i(y)$ to denote this element with abuse of notation. Since the dimension of $\boldsymbol{\beta}_i(y)$ is fixed, this does not affect the asymptotic behavior. For any $\eta > 0$, and a > 0,

$$\begin{split} & \sum_{i} \mathbb{E} \sup_{y} |F_{i}(y)| 1\{\sup_{y} |F_{i}(y)| > \eta\} \leq \frac{1}{\eta} \sum_{i} \mathbb{E} \sup_{y} |F_{i}(y)|^{2} 1\{\sup_{y} |F_{i}(y)| > \eta\} \\ & = \frac{1}{4N\eta} \sum_{i} \mathbb{E} \sup_{y} \left[\ddot{F}_{i,\beta}(v_{i}(y) - \mathbb{E}v_{i}(y)) \right]^{2} 1\{\sup_{y} |\left[\ddot{F}_{i,\beta}(v_{i}(y) - \mathbb{E}v_{i}(y)) \right]| > 2\sqrt{N\eta} \} \\ & \leq \frac{1}{4N^{a/2}\eta^{1+a}} \frac{1}{N} \sum_{i} \mathbb{E} \sup_{y} \left[\ddot{F}_{i,\beta}(v_{i}(y) - \mathbb{E}v_{i}(y)) \right]^{2+a} \\ & \leq \frac{C}{N^{a/2}\eta^{1+a}} \frac{1}{N} \sum_{i} [\mathbb{E} \sup_{y} \left[v_{i}(y) - \mathbb{E}v_{i}(y) \right]^{4}]^{(2+a)/4} = o(1) \end{split}$$

provided that $\mathbb{E} \sup_y \left[v_i(y) - \mathbb{E}v_i(y)\right]^4 \leq C\mathbb{E} \sup_y v_i(y)^4$ and $\max_i \mathbb{E} \sup_y \|\ddot{f}\|^{4/3} < C$. We recall that $\ddot{f}_{i,\beta}$ depends on y through $\boldsymbol{\beta}_i(y)$. For every $y_1, y_2 \in \mathcal{Y}$, by Assumption 5.2 and Lemma E.3, $\frac{1}{N} \sum_i \mathbb{E}(v_i(y_1) - v_i(y_2))^4 \leq C|y_1 - y_2|$. Hence

$$\sum_{i} \mathbb{E}|F_{i}(y_{1}) - F_{i}(y_{2})|^{2} \leq \frac{C}{N} \sum_{i} (\mathbb{E}|\ddot{f}_{i,\beta}(y_{1}) - \ddot{f}_{i,\beta}(y_{2})|^{4})^{1/2} (\mathbb{E}v_{i}(y_{1})^{4})^{1/2}$$

$$+ \left[\frac{C}{N} \sum_{i} \mathbb{E}(v_{i}(y_{1}) - v_{i}(y_{2}))^{4}\right]^{1/2} \leq C|y_{1} - y_{2}|^{2} + C|y_{1} - y_{2}|^{1/2} \leq C|y_{1} - y_{2}|^{1/2}.$$

For every $\delta > 0$, and $\rho(y_1, y_2) = \bar{C}|y_1 - y_2|^{1/4}$, for sufficiently large \bar{C} ,

$$\sup_{\eta>0} \sum_{i} \eta^{2} P\left(\sup_{\rho(y_{1},y_{2})<\delta} |F_{i}(y_{1}) - F_{i}(y_{2})| > \eta\right) \leq \sum_{i} \mathbb{E}\left(\sup_{\rho(y_{1},y_{2})<\delta} |F_{i}(y_{1}) - F_{i}(y_{2})|^{2}\right) \\
\leq \frac{C}{N} \sum_{i} (\mathbb{E}\sup_{\rho(y_{1},y_{2})<\delta} |\ddot{f}_{i,\beta}(y_{1}) - \ddot{f}_{i,\beta}(y_{2})|^{4})^{1/2} (\mathbb{E}\sup_{y} v_{i}(y)^{4})^{1/2}$$

$$+\left[\frac{C}{N}\sum_{i}\mathbb{E}\sup_{\rho(y_{1},y_{2})<\delta}(v_{i}(y_{1})-v_{i}(y_{2}))^{4}\right]^{1/2}\leq\delta^{2}.$$

Hence all conditions of Theorem 2.11.11 in van der Vaart and Wellner (1996) are verified. Thus $\sum_i F_i(y) = O_P(1)$ uniformly in y. This implies $\sup_y H_1 = O_P(\frac{1}{T\sqrt{N}})$. In addition, it follows from the same argument of that of Lemma E.1 that $\sup_y H_2 = O_P(\frac{1}{T\sqrt{N}})$. Next, by Cauchy-Schwarz inequality, uniformly in y,

$$H_{3}^{2} \leq O_{P}(1)\frac{1}{N}\sum_{i}\|\widetilde{\Delta}_{i}\|^{2} + O_{P}(1)\left(\frac{1}{N}\sum_{i}\left[\frac{1}{T}\sum_{t}\psi_{it}(y)\right]^{4}\right)^{1/2}\frac{1}{N}\sum_{i}\left[\|R_{i,4} + R_{i,5}\|^{2} + \|\widetilde{\Delta}_{i}\|^{2}\right] + O_{P}(1)\left(\frac{1}{N}\sum_{i}\left[\widehat{\beta}_{i} - \beta_{i}\right]^{4}\right)^{1/2}\frac{1}{N}\sum_{i}\left[\|R_{i,4} + R_{i,5}\|^{2} + \|\widetilde{\Delta}_{i}\|^{2}\right] = O_{P}(\frac{1}{T^{3}} + \frac{L^{2}}{T^{4}}).$$

Together, provided that $N = o(T^2)$ and $NL^2 = o(T^3)$,

$$\sup_{y} |H_1 + H_2 + H_3| = O_P(\frac{1}{T\sqrt{N}} + \frac{1}{T^{3/2}} + \frac{L}{T^2}) = o_P(\frac{1}{\sqrt{NT}}).$$

Step 2. Bias correction. Because $\psi_{is}(y)$ is a martingale difference, and the loss function is the log-likelihood,

$$\mathbb{E}v_i(y) = \mathbb{A}_{1i} \frac{1}{T} \sum_{t} \mathbb{E}\psi_{it}(y) \psi_{it}(y) \mathcal{A}_{1i} = -\mathbb{A}_{1i}.$$

The effect of bias correction is: uniformly in y,

$$\begin{split} &\frac{1}{2NT}\sum_{i}\operatorname{tr}\left[\partial_{\beta}^{2}f(\widehat{\beta}_{i}(y),D_{it})\widehat{\Sigma}_{i}(y)^{-1}\right]-\frac{1}{2NT}\sum_{i}\operatorname{tr}\left[\partial_{\beta}^{2}f(\beta_{i}(y),D_{it})\mathbb{E}v_{i}(y)\right]\\ &\leq &\frac{1}{2NT}\sum_{i}\operatorname{tr}\left[\partial_{\beta}^{2}f(\widehat{\beta}_{i}(y),D_{it})-\partial_{\beta}^{2}f(\beta_{i}(y),D_{it})\right]\widehat{\Sigma}_{i}(y)^{-1}\\ &+\frac{1}{2NT}\sum_{i}\operatorname{tr}\partial_{\beta}^{2}f(\beta_{i}(y),D_{it})\left[\widehat{\Sigma}_{i}(y)^{-1}-\mathbb{E}v_{i}(y)\right]\\ &\leq &\frac{C}{T}(\frac{1}{N}\sum_{i}\|\widehat{\boldsymbol{\beta}}_{i}(y)-\boldsymbol{\beta}_{i}(y)\|^{2})^{1/2}(\frac{1}{N}\sum_{i}\|\widehat{\Sigma}_{i}(y)\|^{2})^{1/2}+\frac{C}{T}(\frac{1}{N}\sum_{i}\|\widehat{\Sigma}_{i}(y)^{-1}-\mathbb{E}v_{i}(y)\|^{2})^{1/2}\\ &=&O_{P}(\frac{1}{T^{3/2}})=o_{P}(\frac{1}{\sqrt{NT}}), \end{split}$$

where we used

$$\frac{1}{N} \sum_{i} \|\widehat{\Sigma}_{i}(y)^{-1} - \mathbb{E}v_{i}(y)\|^{2} \leq O_{P}(1) \frac{1}{N} \sum_{i} \|[\nabla^{2}Q_{i}(\widehat{\boldsymbol{\beta}}_{i}(y))]^{-1} - [\nabla^{2}\mathbb{E}Q_{i}(\boldsymbol{\beta}_{i}(y))]^{-1}\|^{2} = O_{P}(\frac{1}{T}).$$

So

$$\begin{split} &\frac{1}{N}\sum_{i}f(\widehat{\boldsymbol{\beta}}_{i}(y),\widehat{\boldsymbol{\theta}}(y),D_{it}) - \frac{1}{2NT}\sum_{i}\operatorname{tr}\left[\partial_{\beta}^{2}f(\widehat{\boldsymbol{\beta}}_{i}(y),\widehat{\boldsymbol{\theta}}(y),D_{it})\widehat{\boldsymbol{\Sigma}}_{i}(y)^{-1}\right] - f(\boldsymbol{\beta}_{i}(y),\boldsymbol{\theta}(y),D_{it})\\ &= &\frac{1}{NT}\sum_{it}[\boldsymbol{w}_{i}'S_{wz}G(y) - \partial_{\beta}f_{i}(y)']\mathbb{A}_{1i}(y)\psi_{it}(y) + \frac{1}{N}\sum_{i=1}^{N}\boldsymbol{w}_{i}'S_{wz}G(y)\gamma_{i}(y) + o_{P}(\zeta_{NT}(y)). \end{split}$$

F.2. Proof of Theorem 5.2.

Proof. We now apply Proposition F.1 to obtain the weak convergence of the cross-sectional distributions. This boils down to verifying Assumption F.1 for G_t .

For F_t . In this case $f(b, D_{it}) = \Lambda(-\boldsymbol{x}'_{it}b)$.

Verifying Assumption F.1(i). We have $\partial_{\beta} f_i = -\dot{\Lambda}(-\boldsymbol{x}'_{it}\boldsymbol{\beta}_i(y))\boldsymbol{x}_{it}$, and $\ddot{f}_i = \ddot{\Lambda}(-\boldsymbol{x}'_{it}\boldsymbol{\beta}_i(y))\boldsymbol{x}_{it}\boldsymbol{x}'_{it}$ Then

$$\max_{i} \mathbb{E} \sup_{y} \|\partial_{\beta} f_{i}\|^{8} + \max_{i} \mathbb{E} \sup_{y} \|\ddot{f}_{i,\beta}\|^{4} \leq C \max_{i} \mathbb{E} \|\boldsymbol{x}_{it}\|^{8} < C$$

Verifying Assumption F.1(ii). For $k \geq 4$,

$$\mathbb{E}\|\ddot{f}_{i,\beta}(y_1) - \ddot{f}_{i,\beta}(y_2)\|^4 \leq \mathbb{E}|\ddot{\Lambda}(-\boldsymbol{x}'_{it}\beta_i(y_1)) - \ddot{\Lambda}(-\boldsymbol{x}'_{it}\beta_i(y_2))|^4\|\boldsymbol{x}_{it}\|^8 \leq C|y_1 - y_2|^4$$

$$\mathbb{E}|\partial_{\beta}f_i(y_1) - \partial_{\beta}f_i(y_2)|^4 \leq \mathbb{E}|\dot{\Lambda}(-\boldsymbol{x}'_{it}\beta_i(y_1)) - \dot{\Lambda}(-\boldsymbol{x}'_{it}\beta_i(y_2))|^4\|\boldsymbol{x}_{it}\|^4 \leq C|y_1 - y_2|^4.$$

Verifying Assumption F.1(iii). This holds given $\mathbb{E}[\psi_{it}(y_k)|\beta_i(y_l), \boldsymbol{x}_{it}] = 0$ and

$$\begin{aligned} \mathsf{Var}_t(d_{\psi,i}(y)) &= & \mathbb{E}_t\dot{\Lambda}(-\boldsymbol{x}_{it}'\boldsymbol{\beta}_i(y))^2\boldsymbol{x}_{it}'\mathbb{A}_{1i}\mathsf{Var}_t(\frac{1}{\sqrt{T}}\sum_s\psi_{is}(y)|\boldsymbol{x}_{it},\boldsymbol{\beta}_i(y))\mathbb{A}_{1i}\boldsymbol{x}_{it} \\ &\geq & \lambda_{\min}(\mathsf{Var}_t(\frac{1}{\sqrt{T}}\sum_s\psi_{is}(y)|\boldsymbol{x}_{it},\boldsymbol{\beta}_i(y)))\lambda_{\min}(\mathbb{A}_{1i}(y)^2)\mathbb{E}_t\dot{\Lambda}(-\boldsymbol{x}_{it}'\boldsymbol{\beta}_i(y))^2\|\boldsymbol{x}_{it}\|^2 > c. \end{aligned}$$

Verifying Assumption F.1(iv). This holds since $\mathbb{E}\sup_{y} \left[\mathbb{Z}_{t}(\Lambda(-\boldsymbol{x}'_{it}\boldsymbol{\beta}_{i}(y)))\right]^{4} < C$. Verifying Assumption F.1(v). This holds for $f(\boldsymbol{\beta}_{i}(y), D_{it}) = \Lambda(-\boldsymbol{x}'_{it}\boldsymbol{\beta}_{i}(y))$. Therefore by Proposition F.1,

$$\frac{\widehat{F}_{t}(\cdot) - F_{t}(\cdot)}{s_{NT}(\cdot)} \Rightarrow \mathbb{G}(\cdot), \quad \frac{\widehat{F}_{t,I}(\cdot) - F_{t,I}(\cdot)}{s_{NT,I}(\cdot)} \Rightarrow \mathbb{G}_{I}(\cdot).$$

For G_t . In this case $f(\boldsymbol{\beta}_i(y), \boldsymbol{\theta}(y), D_{it}) = \Lambda(-h_{it}(\boldsymbol{x}_{it})'\boldsymbol{\beta}_i^g(y))$, where $\boldsymbol{\beta}_i^g(y) = \boldsymbol{\theta}(y)[g(\boldsymbol{z}_i) - \boldsymbol{z}_i] + \boldsymbol{\beta}_i(y)$.

Verifying Assumption F.1(i). We have $\partial_{\beta} f_i = -\dot{\Lambda}(-h_{it}(\boldsymbol{x}_{it})'\boldsymbol{\beta}_i^g(y))h_{it}(\boldsymbol{x}_{it})$, and $\ddot{f}_{i,\beta} = \ddot{\Lambda}(-h_{it}(\boldsymbol{x}_{it})'\boldsymbol{\beta}_i^g(y))h_{it}(\boldsymbol{x}_{it})h_{it}(\boldsymbol{x}_{it})'$.

$$\max_{i} \mathbb{E}_{t} \sup_{y} \|\partial_{\beta} f_{i}\|^{8} + \max_{i} \mathbb{E}_{t} \sup_{y} \|\partial_{\theta} f_{i}\|^{8} \leq C \mathbb{E}_{t} \|h_{it}(\boldsymbol{x}_{it})\|^{8} + C \mathbb{E} \|h_{it}(\boldsymbol{x}_{it})\|^{8} \|g(\boldsymbol{z}_{i}) - \boldsymbol{z}_{i}\|^{8} < C \mathbb{E} \|h_{it}(\boldsymbol{x}_{it})\|^{8} \|g(\boldsymbol{z}_{i}) - \boldsymbol{z}_{i}\|^{8}$$

$$\max_{i} \mathbb{E}_{t} \sup_{y} \|\ddot{f}_{i,\beta}\|^{4} + \max_{i} \mathbb{E}_{t} \sup_{y} \|\ddot{f}_{i,\theta}\|^{4} \leq C \mathbb{E}_{t} \|h_{it}(\boldsymbol{x}_{it})\|^{8} + C \mathbb{E} \|h_{it}(\boldsymbol{x}_{it})\|^{8} \|g(\boldsymbol{z}_{i}) - \boldsymbol{z}_{i}\|^{8} < C$$

$$\max_{i} \mathbb{E}_{t} \sup_{y} \|\ddot{f}_{i,\beta\theta}\|^{4} \leq C \mathbb{E} \|h_{it}(\boldsymbol{x}_{it})\|^{8} \|g(\boldsymbol{z}_{i}) - \boldsymbol{z}_{i}\|^{4} < C.$$

Verifying Assumption F.1(ii). This holds by the assumption that for $k \geq 4$,

$$\mathbb{E}_{t} | \dot{\Lambda}(-h_{it}(\boldsymbol{x}_{it})'\boldsymbol{\beta}_{i}^{g}(y_{1})) - \dot{\Lambda}(-h_{it}(\boldsymbol{x}_{it})'\boldsymbol{\beta}_{i}^{g}(y_{2})) |^{k} ||h_{it}(\boldsymbol{x}_{it})||^{2k} \leq C|y_{1} - y_{2}|^{k} \\
\mathbb{E}_{t} | \dot{\Lambda}(-h_{it}(\boldsymbol{x}_{it})'\boldsymbol{\beta}_{i}^{g}(y_{1})) - \dot{\Lambda}(-h_{it}(\boldsymbol{x}_{it})'\boldsymbol{\beta}_{i}^{g}(y_{2})) |^{k} ||h_{it}(\boldsymbol{x}_{it})||^{k} \leq C|y_{1} - y_{2}|^{k}.$$

Verifying Assumption F.1(iii). This holds for $\mathbb{E}[\psi_{it}(y_k)|\beta_i(y_l), h_{it}(\boldsymbol{x}_{it}), \boldsymbol{z}_i, \boldsymbol{w}_i] = 0$ and

$$\begin{aligned} \mathsf{Var}_t(d_{\psi,i}(y)) & \geq & \lambda_{\min}(\mathsf{Var}_t(\frac{1}{\sqrt{T}}\sum_s \psi_{is}(y)|h_{it}(\boldsymbol{x}_{it}),\boldsymbol{z}_i,\boldsymbol{\beta}_i(y)))\lambda_{\min}(\mathbb{A}_{1i}(y)^2) \\ & \times \mathbb{E}_t\|\boldsymbol{w}_i'S_{wz}\bar{G}(y) + \dot{\Lambda}(-h_{it}(\boldsymbol{x}_{it})'\boldsymbol{\beta}_i^g(y))h_{it}(\boldsymbol{x}_{it})'\| > c. \end{aligned}$$

Verifying Assumption F.1(iv). This holds since

$$\mathbb{E} \sup_{y} \left[\mathbb{Z}_{t}(\boldsymbol{w}_{i}' S_{wz} \bar{G}(y) \gamma_{i}(y) + \Lambda(-h_{it}(\boldsymbol{x}_{it})' \boldsymbol{\beta}_{i}^{g}(y))) \right]^{4} < C.$$

Verifying Assumption F.1(v). This holds for $f(\boldsymbol{\beta}_i(y), \boldsymbol{\theta}(y), D_{it}) = \Lambda(-h_{it}(\boldsymbol{x}_{it})'\boldsymbol{\beta}_i^g(y))$. Verifying Assumption F.1(vi). Note that

$$ar{G}(y) = -\mathbb{E}_t \dot{\Lambda}(-h_{it}(oldsymbol{x}_{it})'oldsymbol{eta}_i^g(y)) ext{vec}(h_{it}(oldsymbol{x}_{it})(g(oldsymbol{z}_i) - oldsymbol{z}_i)').$$

Hence $\sup_{y} \|\bar{G}(y)\| \leq C\mathbb{E}_{t} \|h_{it}(\boldsymbol{x}_{it})\| \|g(\boldsymbol{z}_{i}) - \boldsymbol{z}_{i}\| < C$, and

$$\|\bar{G}(y_1) - \bar{G}(y_2)\| \leq C \mathbb{E}_t |\dot{\Lambda}(-h_{it}(\boldsymbol{x}_{it})'\boldsymbol{\beta}_i^g(y_1)) - \dot{\Lambda}(-h_{it}(\boldsymbol{x}_{it})'\boldsymbol{\beta}_i^g(y_2))| \|h_{it}(\boldsymbol{x}_{it})[g(\boldsymbol{z}_i) - \boldsymbol{z}_i]'\| \leq C|y_1 - y_2|.$$

Therefore by Proposition F.1, for $F \in \{F_t, G_t\}$ and $\widehat{F} \in \{\widehat{F}_t, \widehat{G}_t\}$

$$\frac{\widehat{F}(\cdot) - F(\cdot)}{s_{NT}(\cdot)} \Rightarrow \mathbb{G}(\cdot).$$

Appendix G. Proof of Theorem 5.3: the Counterfactual QE

Consider a generic $F \in \{F_t, G_t\}$. Let $\widehat{F} \in \{\widehat{F}_t, \widehat{G}_t\}$ be its estimator. The goal is to obtain an expansion for $\phi(\widehat{F}, \tau) - \phi(F, \tau)$ uniformly in τ . The novelty of our analysis is that $\widehat{F} - F$ does not weakly converge due to the issue of unknown rate of convergence we discussed earlier. Hence the usual functional delta-method is not directly applicable. Instead, we obtain an expansion for the standardized $\phi(\widehat{F}, \tau) - \phi(F, \tau)$.

Proof. Lemma G.1 below shows the uniform expansions of $\phi(\widehat{F}, \tau) - \phi(F, \tau)$ for $F \in \{F_t, G_t\}$ and $\widehat{F} \in \{\widehat{F}_t, \widehat{G}_t\}$. This implies

$$\widehat{\mathsf{QE}}(\tau) - \mathsf{QE}(\tau) \ = \ \frac{1}{N} \sum_{i=1}^N \left[\frac{1}{\sqrt{T}} p_{\psi,i}^{II}(\tau) + p_{\gamma,i}^{II}(\tau) \right] + o_P(\frac{1}{\sqrt{NT}} + \mathsf{Var}_t(p_{\gamma,i}^{II}(\tau))),$$

where for $q_0(\tau) = \phi(F_t, \tau), q_{II}(\tau) = \phi(G_t, \tau),$

$$p_{\psi,i}^{II}(\tau) = \frac{-d_{\psi,i}^{II}(q_{II}(\tau))}{\dot{G}_t(q_I(\tau))} + \frac{d_{\psi,i}^0(q_0(\tau))}{\dot{F}_t(q_0(\tau))}, \quad p_{\gamma,i}^{II}(\tau) = \frac{-d_{\gamma,i}^{II}(q_{II}(\tau))}{\dot{G}_t(q_{II}(\tau))} + \frac{d_{\gamma,i}^0(q_0(\tau))}{\dot{F}_t(q_0(\tau))}.$$
(G.1)

We also used the assumption that $\operatorname{\sf Var}_t(d^0_{\gamma,i}) + \operatorname{\sf Var}_t(d^{II}_{\gamma,i}) = O(\operatorname{\sf Var}_t(p^{II}_{\gamma,i}))$. From here, establishing the weak convergence can be done via applying Proposition E.1. We now verify the three conditions in Assumption E.1.

Assumption E.1 (i). This follows from the assumption.

Assumption E.1 (ii).

$$\begin{split} \mathbb{E} \sup_{y} |p_{\psi,i}^{II}(y)|^{2+a} & \leq & C \mathbb{E} \sup_{y} [|d_{\psi,i}^{0}(y)| + |d_{\psi,i}^{II}(y)|]^{2+a} < C \\ \mathbb{E} \sup_{y} |\frac{p_{\gamma,i}^{II}(y)^{2}}{\mathsf{Var}_{t}(p_{\gamma,i}^{II}(y))}|^{a} & \leq & \mathbb{E} \sup_{y} |\frac{d_{\gamma,i}^{0}(y)^{2}}{\mathsf{Var}_{t}(p_{\gamma,i}^{II}(y))}|^{a} + \mathbb{E} \sup_{y} |\frac{d_{\gamma,i}^{I}(y)^{2}}{\mathsf{Var}_{t}(p_{\gamma,i}^{II}(y))}|^{a} \\ & \leq & \mathbb{E} \sup_{y} |\frac{d_{\gamma,i}^{0}(y)^{2}}{\mathsf{Var}_{t}(d_{\gamma,i}^{0}(y))}|^{a} + \mathbb{E} \sup_{y} |\frac{d_{\gamma,i}^{II}(y)^{2}}{\mathsf{Var}_{t}(d_{\gamma,i}^{II}(y))}|^{a} \leq C \end{split}$$

where we also used the assumption $\mathsf{Var}_t(d^0_{\gamma,i}) + \mathsf{Var}_t(d^I_{\gamma,i}) = O(\mathsf{Var}_t(p^I_{\gamma,i})).$

Assumption E.1 (iii). This condition is verified using the triangular inequality and the primitive inequalities in Assumption F.1.

Hence Assumption E.1 is verified. We then have the weak convergence, following from Proposition E.1. \Box

Lemma G.1. Let \dot{F} be the density of $F \in \{F_t, G_t\}$. Let $q(\tau) = \phi(F, \tau)$, $z(y) = (NT)^{-1/2} + N^{-1/2} \mathsf{Var}_t(d_{\gamma,i}(y))^{1/2}$. Uniformly in τ , we have

$$\phi(\widehat{F},\tau) - \phi(F,\tau) = \frac{-1}{\dot{F}(q(\tau))} \frac{1}{N} \sum_{i} \left[\frac{1}{\sqrt{T}} d_{\psi,i}(q(\tau)) + d_{\gamma,i}(q(\tau)) \right] + o_P(z(q(\tau))),$$

where $(d_{\psi,i}, d_{\gamma,i}) \in \{(d_{\psi,i}^0, d_{\gamma,i}^0), (d_{\psi,i}^{II}, d_{\gamma,i}^{II})\}, \text{ corresponding to } F \in \{F_t, G_t\}.$

Proof. Consider a generic $F \in \{F_t, G_t\}$. Let $\widehat{F} \in \{\widehat{F}_t, \widehat{G}_t\}$ be its estimator. Note that $F(\phi(F, \tau)) = \widehat{F}(\phi(\widehat{F}, \tau)) = \tau$, we have

$$F(\phi(\widehat{F},\tau)) - F(\phi(F,\tau)) = -[\widehat{F}(\phi(\widehat{F},\tau)) - F(\phi(\widehat{F},\tau))]. \tag{G.2}$$

Applying the mean value theorem to the left hand side, there is \widetilde{q}_{τ} so that

$$\phi(\widehat{F},\tau) - \phi(F,\tau) = \frac{-1}{\dot{F}(\widetilde{q}_{\tau})} [\widehat{F}(\phi(\widehat{F},\tau)) - F(\phi(\widehat{F},\tau))].$$

We have proved that $\sup_y |\widehat{F} - F| = o_P(1)$, e.g., Lemma F.1. By the continuous mapping theorem $\sup_\tau |\phi(F,\tau) - \phi(F,\tau)| = o_P(1)$. Hence $1/\dot{F}(\widetilde{q}_\tau) < C$ uniformly in τ . This implies $|\phi(\widehat{F},\tau) - \phi(F,\tau)| \le C|\Delta_F(\phi(\widehat{F},\tau))|$ where

$$\Delta_F(y) := \widehat{F}(y) - F(y).$$

Applying the second-order mean value theorem to the left hand side of (G.2), there is c_{τ} so that, for $q(\tau) := \phi(F, \tau)$,

$$\dot{F}(q(\tau))(\phi(\widehat{F},\tau) - q(\tau)) + \frac{1}{2} \frac{d^2 F(c_\tau)}{dy} (\phi(\widehat{F},\tau) - q(\tau))^2 = -[\widehat{F}(\phi(\widehat{F},\tau)) - F(\phi(\widehat{F},\tau))].$$

Rearranging and applying $|\phi(\widehat{F},\tau) - \phi(F,\tau)| \leq C|\Delta_F(\phi(\widehat{F},\tau))|$, we have

$$\phi(\widehat{F},\tau) - q(\tau) = \frac{-1}{\dot{F}(q(\tau))} \Delta_F(\phi(\widehat{F},\tau)) + M_1(\tau)$$

$$= \frac{-1}{\dot{F}(q(\tau))} \Delta_F(q(\tau)) + M_1(\tau) + M_2(\tau)$$

$$M_1(\tau) \leq C\Delta_F(\phi(\widehat{F},\tau))^2 \leq C|\Delta_F(\phi(\widehat{F},\tau)) - \Delta_F(q(\tau))|^2 + C\Delta_F(q(\tau))^2$$

$$M_2(\tau) = -\frac{\Delta_F(\phi(\widehat{F},\tau)) - \Delta_F(q(\tau))}{\dot{F}(q(\tau))} \leq C|\Delta_F(\phi(\widehat{F},\tau)) - \Delta_F(q(\tau))|.$$
(G.3)

Apply Lemma F.1, with $\vartheta^g(y) = \mathbb{E}_t \Lambda(h_{it}(\boldsymbol{x}_{it})'\boldsymbol{\beta}_i^g(y))$. We have, for all $F \in \{F_t, G_t\}$,

$$\Delta_F(y) = \frac{1}{N} \sum_{i} \left[\frac{1}{\sqrt{T}} d_{\psi,i}(y) + d_{\gamma,i}(y) \right] + o_P(z(y))$$

where $z(y) = \frac{1}{\sqrt{NT}} + \frac{1}{\sqrt{N}} \mathsf{Var}_t(d_{\gamma,i}(y))^{1/2}$. By Lemma G.2, $\frac{1}{\sqrt{N}} \sum_i d_{\psi,i}(y)$ and $\mathsf{Var}_t(d_{\gamma,i}(y))^{-1/2} \frac{1}{\sqrt{N}} \sum_i d_{\gamma,i}(y)$ are stochastically equicontinuous in $\ell^{\infty}(\mathcal{Y})$. Then for $q(\tau) = \phi(F, \tau)$, $\widehat{q}(\tau) = \phi(\widehat{F}, \tau)$, $V_F(y) := \mathsf{Var}_t(d_{\gamma,i}(y))$,

$$|\Delta_{F}(\phi(\widehat{F},\tau)) - \Delta_{F}(q(\tau))| \leq \frac{1}{\sqrt{NT}} \left| \frac{1}{\sqrt{N}} \sum_{i} d_{\psi,i}(\widehat{q}(\tau)) - d_{\psi,i}(q(\tau)) \right|$$

$$+ \frac{1}{\sqrt{N}} \left| \frac{1}{\sqrt{N}} \sum_{i} d_{\gamma,i}(\widehat{q}(\tau)) - d_{\gamma,i}(q(\tau)) \right| + o_{P}(z(q(\tau)))$$

$$= \frac{V_{F}(\widehat{q}(\tau))^{1/2}}{\sqrt{N}} \left| V_{F}(\widehat{q}(\tau))^{-1/2} \frac{1}{\sqrt{N}} \sum_{i} d_{\gamma,i}(\widehat{q}(\tau)) - V_{F}(q(\tau))^{-1/2} \frac{1}{\sqrt{N}} \sum_{i} d_{\gamma,i}(q(\tau)) \right|$$

$$+ \frac{1}{\sqrt{N}} \left| V_F(\widehat{q}(\tau))^{1/2} V_F(q(\tau))^{-1/2} - 1 \right| \left| \frac{1}{\sqrt{N}} \sum_i d_{\gamma,i}(q(\tau)) \right|$$

$$= o_P(z(q(\tau)))$$

$$M_1(\tau) + M_2(\tau) = o_P(z(q(\tau))).$$

The desired expansion then follows from (G.3).

Lemma G.2. $\frac{1}{\sqrt{N}} \sum_i d_{\psi,i}(y)$, and $\operatorname{Var}_t(d_{\gamma,i}(y))^{-1/2} \frac{1}{\sqrt{N}} \sum_i d_{\gamma,i}(y)$ are asymptotically stochastically equicontinuous (ASE).

Proof. We show respectively that both $\frac{1}{\sqrt{N}} \sum_i d_{\psi,i}(y)$, and $\mathsf{Var}_t(d_{\gamma,i}(y))^{-1/2} \frac{1}{\sqrt{N}} \sum_i d_{\gamma,i}(y)$ are asymptotically tight under the metric $\rho(y_1, y_2) = \bar{C}|y_1 - y_2|^{1/4}$ for some large \bar{C} .

(i) For any $\eta, \delta > 0$, by Assumption E.1,

$$\sum_{i} \mathbb{E} \sup_{y} |N^{-1/2} d_{\psi,i}(y)| 1\{ \sup_{y} |N^{-1/2} d_{\psi,i}(y)| > \eta \}$$

$$\leq \frac{1}{N\eta} \sum_{i} \mathbb{E} \sup_{y} |d_{\psi,i}(y)|^{2} 1\{ \sup_{y} |d_{\psi,i}(y)| > \sqrt{N\eta} \}$$

$$\leq C \sqrt{P(\sup_{y} |d_{\psi,i}(y)|^{2} > N\eta^{2})} \leq \frac{C}{N} \sqrt{\mathbb{E} \sup_{y} |d_{\psi,i}(y)|^{2}} = o(1).$$

$$\frac{1}{N} \sum_{i} \mathbb{E} |d_{\psi,i}(y_{1}) - d_{\psi,i}(y_{2})|^{2} \leq C |y_{1} - y_{2}|^{1/2}.$$

$$\sup_{\eta > 0} \sum_{i} \eta^{2} P\left(\sup_{\rho(y_{1}, y_{2}) < \delta} |d_{\psi,i}(y_{1}) - d_{\psi,i}(y_{2})| > \sqrt{N\eta} \right) \leq \mathbb{E} \left(\sup_{\rho(y_{1}, y_{2}) < \delta} |d_{\psi,i}(y_{1}) - d_{\psi,i}(y_{2})|^{2} \right)$$

$$\leq \delta^{2}.$$

Hence all conditions of Theorem 2.11.11 in van der Vaart and Wellner (1996) are verified. This implies the ASE of $\frac{1}{\sqrt{N}} \sum_i d_{\psi,i}(y)$. (ii) Write $v(y) = \mathsf{Var}_t(d_{\gamma,i}(y))^{1/2}$. Suppose $v(y_1) \geq v(y_2)$. Still by Assumption E.1,

$$\begin{split} & \sum_{i} \mathbb{E} \sup_{y} |N^{-1/2}v(y)^{-1} d_{\gamma,i}(y)| 1 \{ \sup_{y} |N^{-1/2}v(y)^{-1} d_{\gamma,i}(y)| > \eta \} \\ & \leq & \frac{1}{N\eta} \sum_{i} \mathbb{E} \sup_{y} [\frac{|d_{\gamma,i}(y)|}{v(y)}]^{2} 1 \{ \sup_{y} v(y)^{-1} |d_{\gamma,i}(y)| > \sqrt{N} \eta \} \\ & \leq & \frac{C}{N} \sqrt{\mathbb{E} \sup_{y} [\frac{|d_{\gamma,i}(y)|}{v(y)}]^{2}} = o(1). \\ & \frac{1}{N} \sum_{i} \mathbb{E} |v(y_{1})^{-1} d_{\psi,i}(y_{1}) - v(y_{2})^{-1} d_{\psi,i}(y_{2})|^{2} \leq \mathbb{E} \frac{|d_{\gamma,i}(y_{1}) - d_{\gamma,i}(y_{2})|^{2}}{v(y_{1})v(y_{2})} \end{split}$$

$$+ \sqrt{\mathbb{E} \frac{|d_{\gamma,i}(y_2)|^4}{v^4(y_2)}} \sqrt{\mathbb{E} \frac{|v(y_1)^2 - v(y_2)^2|^2}{v(y_1)^2 v(y_2)^2}} \le C|y_1 - y_2|^{1/2}.$$

$$\sup_{\eta > 0} \sum_{i} \eta^2 P \left(\sup_{\rho(y_1, y_2) < \delta} |v(y_1)^{-1} d_{\gamma,i}(y_1) - v(y_2)^{-1} d_{\gamma,i}(y_2)| > \sqrt{N} \eta \right)$$

$$\le \mathbb{E} \left(\sup_{\rho(y_1, y_2) < \delta} |v(y_1)^{-1} d_{\gamma,i}(y_1) - v(y_2)^{-1} d_{\gamma,i}(y_2)|^2 \right)$$

$$\le \mathbb{E} \sup_{\rho(y_1, y_2) < \delta} \frac{|d_{\gamma,i}(y_1) - d_{\gamma,i}(y_2)|^2}{v(y_1)v(y_2)} + \sqrt{\mathbb{E} \sup_{\rho(y_1, y_2) < \delta} \frac{|d_{\gamma,i}(y_2)|^4}{v^4(y_2)}} \sqrt{\mathbb{E} \sup_{\rho(y_1, y_2) < \delta} \frac{|v(y_1)^2 - v(y_2)^2|^2}{v(y_1)^2 v(y_2)^2}}$$

$$\le \delta^2.$$

Hence all conditions of Theorem 2.11.11 in van der Vaart and Wellner (1996) are verified. This implies the ASE of $\operatorname{Var}_t(d_{\gamma,i}(y))^{-1/2} \frac{1}{\sqrt{N}} \sum_i d_{\gamma,i}(y)$.

$$\mathbb{E} \sup_{\rho(y_1, y_2) < \delta} |d_{\psi,i}(y_1) - d_{\psi,i}(y_2)|^2 + \mathbb{E} \sup_{\rho(y_1, y_2) < \delta} \frac{|d_{\gamma,i}(y_1) - d_{\gamma,i}(y_2)|^2}{\sqrt{\bar{V}_{\gamma}(y_1)\bar{V}_{\gamma}(y_2)}} \leq \delta^2$$

$$\sup_{\rho(y_1, y_2) < \delta} |\bar{V}_{\psi}(y_1) - \bar{V}_{\psi}(y_2)|^2 + \sup_{\rho(y_1, y_2) < \delta} \frac{|\bar{V}_{\gamma}(y_1) - \bar{V}_{\gamma}(y_2)|^2}{\bar{V}_{\gamma}(y_1)\bar{V}_{\gamma}(y_2)} \leq \delta^2.$$

Appendix H. Proof of Theorem 5.4: Bootstrap Validity

H.1. **Boostrap weak convergence.** Suppose a functional estimator, whose bootstrap version also has the following expansion:

$$\widehat{\vartheta}^*(y) - \vartheta(y) = \frac{1}{N} \sum_{i=1}^N \left[\frac{1}{\sqrt{T}} d_{\psi,i}^*(y) + d_{\gamma,i}^*(y) \right] + o_{P^*}(\zeta_{NT}(y))$$
(H.1)

where $(d_{\psi,i}^*(y), d_{\gamma,i}^*(y))$ is an SRS with replacement from $(d_{\psi,i}(y), d_{\gamma,i}(y))$.

Proposition H.1. Suppose $\widehat{\vartheta}$ satisfies conditions in Proposition E.1. We have (i)

$$\frac{\widehat{\vartheta}^*(\cdot) - \widehat{\vartheta}(\cdot)}{s_{NT}(\cdot)} \Rightarrow^* \mathbb{G}(\cdot),$$

where $s_{NT}^2(y) = \frac{1}{NT} \mathsf{Var}_t(d_{\psi,i}) + \frac{1}{N} \mathsf{Var}_t(d_{\gamma,i})$, and $\mathbb{G}(\cdot)$ is a centered Gaussian process with covariance kernel

$$H(y_k, y_l) = \lim_{T} \frac{\sigma_T^2(y_k, y_l)}{\sigma_T(y_k)\sigma_T(y_l)}.$$

38

(ii) For the same \mathbb{G} ,

$$\frac{\widehat{\vartheta}^*(\cdot) - \widehat{\vartheta}(\cdot)}{\widetilde{s}^*(\cdot)} \Rightarrow^* \mathbb{G}(\cdot)$$

where \widetilde{s}^* is the interquartile range of $\widehat{\vartheta}^*(\cdot) - \widehat{\vartheta}(\cdot)$, defined as

$$\widetilde{s}^*(y) = \frac{q_{.75}^*(y) - q_{.25}^*(y)}{z_{.75} - z_{.25}};$$

here $q_p^*(y)$ is the p th bootstrap quantile of $\widehat{\vartheta}^*(y) - \widehat{\vartheta}(y)$ and z_p is the p th quantile of standard normal distribution.

(iii) Let q_{τ} be the bootstrap quantile of $\sup_{y} |\widehat{\vartheta}^{*}(y) - \widehat{\vartheta}(y)| / \widetilde{s}^{*}(y)$. Uniformly for $P \in \mathcal{P}$,

$$P(|\widehat{\vartheta}(y) - \vartheta(y)| \le q_{\tau} \widetilde{s}^*(y), \quad \forall y \in \mathcal{Y}) \to 1 - \tau.$$

Proof. (i) Comparing the expansions of $\widehat{\vartheta}^*$ with $\widehat{\vartheta}$, we have

$$\widehat{\vartheta}^*(y) - \widehat{\vartheta}(y) = \sum_{i=1}^N [\alpha_i^*(y) - \mathbb{E}^* \alpha_i^*(y)] + o_{P^*}(\zeta_{NT}(y))$$

where $\alpha_i^*(y) = \frac{1}{N} \frac{1}{\sqrt{T}} d_{\psi,i}^*(y) + \frac{1}{N} d_{\gamma,i}^*(y)$. Below we prove the weak convergence of $\sum_i [\alpha_i^* - \mathbb{E}^* \alpha_i^*] / s_{NT}$, where $s_{NT} = \frac{1}{NT} \mathsf{Var}_t(d_{\psi,i}) + \frac{1}{N} \mathsf{Var}_t(d_{\gamma,i})$.

(i) show the fidi. For any finite integer M>0, and any $y_1,...,y_M$. Let $A_i^*=((\alpha_i^*(y_1)-\mathbb{E}^*\alpha_i^*(y_1))/s_{NT}(y_1),...,((\alpha_i^*(y_M)-\mathbb{E}^*\alpha_i^*(y_M))/s_{NT}(y_M))'$. We shall show

$$\frac{g'\sum_{i}A_{i}^{*}}{\sqrt{g'Hg}} \to^{d} \mathcal{N}(0,1),$$

for any $g \neq 0$ as an M-dimensional fixed vector. Note that $\operatorname{\sf Var}^*(A_i^*) \to^P H$. This implies $\operatorname{\sf Var}^*(g'\sum_i A_i^*) - g'Hg = o_P(g'Hg)$, given that $\lambda_{\min}(H) > c > 0$. Hence by the central limit theorem for i.i.d. data (the bootstrap data is i.i.d. since they are SRS draws with replacement),

$$\frac{g'\sum_{i}A_{i}^{*}}{\sqrt{g'Hg}} = \frac{g'\sum_{i}A_{i}^{*}}{\sqrt{\mathsf{Var}^{*}(g'\sum_{i}A_{i}^{*})}} + o_{P}(1) \to^{d^{*}} \mathcal{N}(0,1).$$

(ii) Let $\ell^{\infty}(\mathcal{Y})$ be the set of all uniformly bounded real functions on \mathcal{Y} . We show the asymptotic tightness in $\ell^{\infty}(\mathcal{Y})$, by verifying the three conditions of Theorem 2.11.11 in van der Vaart and Wellner (1996). Let

$$b_{i}^{*}(y) = \frac{\frac{1}{\sqrt{T}}d_{\psi,i}^{*}(y)}{\sigma_{T}(y)}, \quad c_{i}(y) = \frac{d_{\gamma,i}^{*}(y)}{\sigma_{T}(y)}.$$

$$\bar{b}_{i}(y) = \frac{\frac{1}{\sqrt{T}}d_{\psi,i}^{*}(y)}{\left[\frac{1}{T}\bar{V}_{\psi}(y)\right]^{1/2}}, \quad \bar{c}_{i}(y) = \frac{d_{\gamma,i}^{*}(y)}{\bar{V}_{\gamma}(y)^{1/2}}.$$
(H.2)

Let $F_i^*(y) = \frac{\alpha_i^*}{s_{NT}} = \frac{1}{\sqrt{N}}(b_i^*(y) + c_i^*(y))$. Define $\rho(y_1, y_2) = C|y_1 - y_2|^{1/4}/\sqrt{\epsilon}$ for some C > 0 and an arbitrarily small $\epsilon > 0$. Also recall the definition of $b_i, c_i, \bar{b}_i, \bar{c}_i$ in (E.3). Condition (1). For every $\eta > 0$, and an arbitrarily small a > 0,

$$\begin{split} & \sum_{i} \mathbb{E}^{*} \sup_{y} |F_{i}^{*}(y)| 1 \{ \sup_{y} |F_{i}^{*}(y)| > \eta \} \\ & \leq \eta^{-1} \frac{1}{N} \sum_{i} \sup_{y} |b_{i}(y) + c_{i}(y)|^{2} 1 \{ \sup_{y} |b_{i}(y) + c_{i}(y)| > \sqrt{N} \eta \} \\ & \leq \frac{C}{\eta^{a+1} N^{a/2}} \frac{1}{N} \sum_{i} \sup_{y} |\bar{b}_{i}(y)|^{2+a} + \frac{1}{\eta^{a+1} N^{a/2}} \frac{1}{N} \sum_{i} \sup_{y} |\bar{c}_{i}(y)|^{2+a} \\ & = O_{P}(1) \frac{C}{\eta^{a+1} N^{a/2}} \mathbb{E} \sup_{y} |\bar{b}_{i}(y)|^{2+a} + O_{P}(1) \frac{1}{\eta^{a+1} N^{a/2}} \mathbb{E} \sup_{y} |\bar{c}_{i}(y)|^{2+a} = o_{P}(1). \end{split}$$

Condition (2): For every $y_1, y_2 \in \mathcal{Y}$, and every $\epsilon > 0$, with probability at least $1 - \epsilon$, $\frac{1}{N} \sum_i |F_i(y_1) - F_i(y_2)|^2 \le \frac{1}{N} \sum_i \mathbb{E}|F_i(y_1) - F_i(y_2)|^2/\epsilon$. On this event,

$$\begin{split} & \sum_{i} \mathbb{E}^{*} |F_{i}^{*}(y_{1}) - F_{i}^{*}(y_{2})|^{2} = \sum_{i} |F_{i}(y_{1}) - F_{i}(y_{2})|^{2} \\ \leq & \sum_{i} \mathbb{E} |F_{i}(y_{1}) - F_{i}(y_{2})|^{2} / \epsilon \leq C \mathbb{E} |b_{i}(y_{1}) - b_{i}(y_{2})|^{2} / \epsilon + C \mathbb{E} |c_{i}(y_{1}) - c_{i}(y_{2})|^{2} / \epsilon \\ \leq & C \mathbb{E} [d_{\psi,i}(y_{1}) - d_{\psi,i}(y_{2})]^{2} / \epsilon + C |\bar{V}_{\psi}(y_{1}) - \bar{V}_{\psi}(y_{2})|^{2} / \epsilon + C \frac{|\bar{V}_{\gamma}(y_{1}) - \bar{V}_{\gamma}(y_{2})|^{2}}{\bar{V}_{\gamma}(y_{1})\bar{V}_{\gamma}(y_{2})} / \epsilon \\ & + \frac{\mathbb{E} |d_{\gamma,i}(y_{1}) - d_{\gamma,i}(y_{2})|^{2}}{\sqrt{\bar{V}_{\gamma}(y_{1})\bar{V}_{\gamma}(y_{2})}} / \epsilon \leq C |y_{1} - y_{2}|^{1/2} / \epsilon \leq \rho(y_{1}, y_{2})^{2}. \end{split}$$

Condition (3): For every $\delta > 0$, on the event $\sum_{i} \left(\sup_{\rho(y_1, y_2) < \delta} |F_i(y_1) - F_i(y_2)|^2 \right) \le \sum_{i} \mathbb{E} \left(\sup_{\rho(y_1, y_2) < \delta} |F_i(y_1) - F_i(y_2)|^2 \right) / \epsilon$,

$$\sup_{\eta>0} \sum_{i} \eta^{2} P^{*} \left(\sup_{\rho(y_{1},y_{2})<\delta} |F_{i}(y_{1}) - F_{i}(y_{2})| > \eta \right) \leq \sum_{i} \mathbb{E}^{*} \left(\sup_{\rho(y_{1},y_{2})<\delta} |F_{i}(y_{1}) - F_{i}(y_{2})|^{2} \right) \\
= \sum_{i} \left(\sup_{\rho(y_{1},y_{2})<\delta} |F_{i}(y_{1}) - F_{i}(y_{2})|^{2} \right) \leq \sum_{i} \mathbb{E} \left(\sup_{\rho(y_{1},y_{2})<\delta} |F_{i}(y_{1}) - F_{i}(y_{2})|^{2} \right) / \epsilon \\
\leq \frac{1}{N} \sum_{i} \mathbb{E} \left(\sup_{\rho(y_{1},y_{2})<\delta} |b_{i}(y_{1}) - b_{i}(y_{2})|^{2} \right) / \epsilon + \frac{1}{N} \sum_{i} \mathbb{E} \left(\sup_{\rho(y_{1},y_{2})<\delta} |c_{i}(y_{1}) - c_{i}(y_{2})|^{2} \right) / \epsilon \\
\leq \delta^{2}. \tag{H.3}$$

Thus all conditions are satisfied. Together, the process $\sum_{i} [\alpha_{i}^{*}(.) - \mathbb{E}^{*}\alpha_{i}^{*}(.)]/s_{NT}(.)$ weakly converges to a centered Gaussian process, with covariance kernel

$$H(y_k, y_l) = \lim_{T} \frac{\sigma_T^2(y_k, y_l)}{\sigma_T(y_k)\sigma_T(y_l)}.$$

Hence uniformly in y,

$$\mathbb{Z}_{NT}^*(y) := \frac{\widehat{\vartheta}^*(y) - \widehat{\vartheta}(y)}{s_{NT}(y)} = \frac{\sum_i [\alpha_i^*(y) - \mathbb{E}^* \alpha_i^*(y)]}{s_{NT}(y)} + o_{P^*}(1) \Rightarrow \mathbb{G}$$

This implies the weak convergence.

(ii) The interquartile range is defined as

$$\widetilde{s}^*(y) = \frac{q_{.75}^*(y) - q_{.25}^*(y)}{z_{.75} - z_{.25}},$$

where $q_p^*(y)$ is the p th bootstrap quantile of $\widehat{\vartheta}^*(y) - \widehat{\vartheta}(y)$ and z_p is the p th quantile of standard normal distribution. It suffices to prove

$$\sup_{y} \left| \frac{s_{NT}}{\widetilde{s}^*} - 1 \right| = o_P(1). \tag{H.4}$$

To see this, note that $P^*(\mathbb{Z}_{NT}^*(y) < v) \to^P P(\mathbb{G}(y) < v)$ uniformly in $(y, v) \in \mathcal{Y} \times \mathbb{R}$. Let $\kappa_p(y)$ be the p th bootstrap quantile of $\mathbb{Z}_{NT}^*(y)$. Note that the covariance kernel of $\mathbb{G}(y)$ satisfies H(y,y)=1, so $\mathbb{G}(y)$ is standard normal for any give y. Thus $\kappa_p(y) \to^P z_p$ uniformly in y. Recall that $q_p^*(y)$ is the p th bootstrap quantile of $\widehat{\vartheta}^*(y) - \widehat{\vartheta}(y) = s_{NT}(y)\mathbb{Z}_{NT}^*(y)$, we have $q_p^*(y) = s_{NT}(y)\kappa_p(y)$. Let $\Delta q^*(y) = q_{.75}^*(y) - q_{.25}^*(y)$; similarly define $\Delta \kappa(y)$ and Δz . We have $\Delta q^*(y) = s_{NT}(y)\Delta \kappa(y)$. Therefore

$$\frac{\tilde{s}^*(y)}{s_{NT}(y)} - 1 = \frac{\Delta q^*(y)/\Delta z - s_{NT}(y)}{s_{NT}(y)} = \frac{\Delta \kappa(y)}{\Delta z} - 1 = \frac{\kappa_{.75} - z_{.75}}{\Delta z} - \frac{\kappa_{.25} - z_{.25}}{\Delta z},$$

which converges to zero in probability uniformly in y. This also implies (H.4).

(iii) Let

$$\begin{array}{rcl} A & := & \sup_{y} \left| \frac{\widehat{\vartheta}(y) - \vartheta(y)}{s_{NT}(y)} \right|, \quad B := \sup_{y} \left| \frac{\widehat{\vartheta}(y) - \vartheta(y)}{\widetilde{s}^{*}(y)} \right| \\ \mathrm{CI}(y) & := & \left\{ a : |\widehat{\vartheta}(y) - a| \leq q_{\tau} \widetilde{s}^{*}(y) \right\}. \end{array}$$

By Proposition E.1 and the continuous mapping theorem, $A \to^d \sup_y |\mathbb{G}(y)|$. In addition, by (H.4)

$$|B - A| \le A \sup_{y} \left| \frac{s_{NT}}{\widetilde{s}^*} \left(1 - \frac{\widetilde{s}^*}{s_{NT}} \right) \right| = o_P(1),$$

implying $B \to^d \sup_y |\mathbb{G}(y)|$. Next, by part (ii) of the proposition,

$$C := \sup_{y} \left| \frac{\widehat{\vartheta}^{*}(y) - \widehat{\vartheta}(y)}{\widetilde{s}^{*}} \right| \to^{d^{*}} \sup_{y} |\mathbb{G}(y)|.$$

Therefore for the event: $E := \{\vartheta(y) \in \mathsf{CI}_\tau(y), \forall y\}$, we have

$$P(E) = P(B \le q_{\tau}) \to P^*(C \le q_{\tau}) = 1 - \tau.$$

Now consider a DGP sequence $\{P_T : T \ge 1\} \subset \mathcal{P}$ and its subsequence $\{P_{T_k} : k \ge 1\}$ so that

$$\limsup_{T} \sup_{P \in \mathcal{P}} |P(E) - (1 - \tau)| = \limsup_{T} |P_T(E) - (1 - \tau)| = \lim_{k} |P_{T_k}(E) - (1 - \tau)|.$$

Note that $\{P_{T_k}: k \geq 1\} \subset \mathcal{P}$ so the probability measure P_{T_k} satisfies the conditions of this proposition. It implies $\lim_k P_{T_k}(E) \to 1 - \tau$. Hence

$$\limsup_{T} \sup_{P \in \mathcal{P}} |P(E) - (1 - \tau)| = 0.$$

H.2. Proof of Theorem 5.4 (i): coverage of $\theta(y)$.

Proof. The expansion of Lemma D.3 still holds:

$$\widehat{\boldsymbol{\beta}}_{i}^{*} - \boldsymbol{\beta}_{i}^{*} = -\mathbb{A}_{1i}^{*} \frac{1}{T} \sum_{t} \psi_{it}(y)^{*} + R_{i,9}^{*} + 2R_{i,4}^{*} + 2R_{i,5}^{*} - \bar{R}_{i,4}^{*} - \bar{R}_{i,5}^{*}$$

where the * variables are defined as a cross-sectional random sample with replacement. Define, for $P_W^* = W^*(W^{*'}W^*)^{-1}W^{*'}$,

$$\widehat{\theta}^*(y) = \frac{1}{N} \sum_{i=1}^N \widehat{\boldsymbol{\beta}}_i^*(y) \boldsymbol{w}_i^{*'} S_{wz,N}^*, \quad S_{wz,N}^* := (\frac{1}{N} W^{*'} W^*)^{-1} W^{*'} Z^* (Z^{*'} P_W^* Z^*)^{-1}.$$

Also note that $\boldsymbol{\beta}_i^* = \theta \boldsymbol{w}_i^* + \gamma_i^*$. Then similar to (E.7), by Lemmas H.1 and H.2,

$$\widehat{\theta}^{*}(y) - \theta(y) = \frac{1}{NT} \sum_{i=1}^{N} \sum_{t=1}^{T} \mathbb{A}_{1i}^{*}(y) \psi_{y,it}^{*} \boldsymbol{w}_{i}^{*'} S_{wz,N}^{*} + \frac{1}{N} \sum_{i=1}^{N} \gamma_{i}^{*}(y) \boldsymbol{w}_{i}^{*'} S_{wz,N}^{*}
+ \frac{1}{N} \sum_{i=1}^{N} R_{i,9}^{*} \boldsymbol{w}_{i}^{*'} S_{wz,N}^{*} + \frac{1}{N} \sum_{i=1}^{N} [2R_{i,4}^{*} + 2R_{i,5}^{*} - \bar{R}_{i,4}^{*} - \bar{R}_{i,5}^{*}] \boldsymbol{w}_{i}^{*'} S_{wz,N}^{*}
= \frac{1}{NT} \sum_{i=1}^{N} \sum_{t=1}^{T} \mathbb{A}_{1i}^{*}(y) \psi_{it}(y)^{*} \boldsymbol{w}_{i}^{*'} S_{wz,N}^{*} + \frac{1}{N} \sum_{i=1}^{N} \gamma_{i}^{*}(y) \boldsymbol{w}_{i}^{*'} S_{wz,N}^{*} + o_{P^{*}}(\frac{1}{\sqrt{NT}})
= \frac{1}{NT} \sum_{i=1}^{N} \sum_{t=1}^{T} \mathbb{A}_{1i}^{*}(y) \psi_{it}(y)^{*} \boldsymbol{w}_{i}^{*'} S_{wz} + \frac{1}{N} \sum_{i=1}^{N} \gamma_{i}^{*}(y) \boldsymbol{w}_{i}^{*'} S_{wz} + o_{P^{*}}(\zeta_{NT}(y))
= \frac{1}{NT} \sum_{i=1}^{N} \left[\frac{1}{\sqrt{T}} d_{\psi,i}^{*}(y) + d_{\gamma,i}^{*}(y) \right] + o_{P^{*}}(\zeta_{NT}(y)). \tag{H.5}$$

Hence expansion (H.1) holds. This leads to the desired result, following from Proposition H.1.

Lemma H.1. For the cross sectional bootstrap, uniformly in $y \in \mathcal{Y}$, $\frac{1}{N} \sum_{i} \|R_{i8}^*\|^2 = O_{P^*}(T^{-3})$, $\frac{1}{N} \sum_{i} R_{i,4}^* \boldsymbol{w}_{i}^{*'} = O_{P^*}(\frac{1}{T\sqrt{N}})$, and $\frac{1}{N} \sum_{i} \bar{R}_{i,4}^* \boldsymbol{w}_{i}^{*'} = O_{P^*}(\frac{1}{T\sqrt{N}})$.

Also, $\frac{1}{N} \sum_{i} R_{i,5}^* \boldsymbol{w}_{i}^{*'} = O_{P^*}(\frac{1}{T\sqrt{N}})$, and $\frac{1}{N} \sum_{i} \bar{R}_{i,5}^* \boldsymbol{w}_{i}^{*'} = O_{P^*}(\frac{1}{T\sqrt{N}})$.

Proof. First of all, the same proof of Lemma D.4, D.3 in the bootstrap world still holds. So it is easy to claim $\frac{1}{N} \sum_i ||R_{i8}^*||^2 = O_{P^*}(T^{-3})$. The proof is similar to that of Lemma E.1, with a slight modification.

(i) For
$$\frac{1}{N} \sum_{i} R_{i,4}^* \boldsymbol{w}_i^{*'}$$
, we define $b_i^*(y) = \frac{1}{2} \mathbb{A}_{1i}^* \mathbb{A}_{2i}^* (\mathbb{A}_{1i}^* \otimes \mathbb{A}_{1i}^*)$ and $a_i^*(y) = T \nabla Q_i^*(\beta_i) \otimes \nabla Q_i^*(\beta_i) - T (\mathbb{E}[\nabla Q_i(\beta_i) \otimes \nabla Q_i(\beta_i)])^*$.

Again, the star variable means a cross-sectional random sample from i=1,...,N. Also, let $F_i^*(y)=-\frac{1}{\sqrt{N}}a_i^*(y)b_i^*(y)w_i^*$. Now $\mathbb{E}^*F_i^*(y)=\sum_i F_i(y)$. Hence

$$\frac{T\sqrt{N}}{N} \sum_{i} R_{i,4}^* \boldsymbol{w}_i^* = \sum_{i} F_i^*(y) = \sum_{i} [F_i^*(y) - \mathbb{E}^* F_i^*(y)] + \sum_{i} F_i(y).$$

The proof of Lemma E.1 shows $\sup_y \|\sum_i F_i(y)\| = O_P(1)$. It remains to prove $\sum_i [F_i^*(y) - \mathbb{E}^* F_i^*(y)]$ is asymptotically tight. The proof is mimicking that of Lemma E.1 in the bootstrap world, so we are briefly outlying it here.

For Condition (1) of Theorem 2.11.11 in van der Vaart and Wellner (1996),

$$\sum_{i} \mathbb{E}^{*} \sup_{y} |F_{i}^{*}(y)| 1\{\sup_{y} |F_{i}^{*}(y)| > \eta\} \leq \frac{1}{\eta^{a+1} N^{a/2}} \mathbb{E}^{*} \sup_{y} |a_{i}^{*}(y)b_{i}^{*}(y)\boldsymbol{w}_{i}^{*}|^{2+a}$$

$$\leq O_{P}(\frac{1}{\eta^{a+1} N^{a/2}}) \frac{1}{N} \sum_{i} \mathbb{E} \sup_{y} |a_{i}(y)b_{i}(y)\boldsymbol{w}_{i}|^{2+a} \leq O_{P}(1).$$

The bound $\frac{1}{N} \sum_{i} \mathbb{E} \sup_{y} |a_{i}(y)|^{m} < C$ follows from the proof of Lemma E.1.

Condition (2): Take $y_1, y_2 \in \mathcal{Y}$. For an arbitrarily small $\epsilon > 0$, with probability at least $1 - \epsilon$, $\sum_i |F_i(y_1) - F_i(y_2)|^2 \le \sum_i \mathbb{E}|F_i(y_1) - F_i(y_2)|^2/\epsilon$. On this event,

$$\sum_{i} \mathbb{E}^{*} |F_{i}^{*}(y_{1}) - F_{i}^{*}(y_{2})|^{2} = \sum_{i} |F_{i}(y_{1}) - F_{i}(y_{2})|^{2} \leq \sum_{i} \mathbb{E}|F_{i}(y_{1}) - F_{i}(y_{2})|^{2}/\epsilon$$

$$\leq C \frac{1}{N} \sum_{i} (\mathbb{E}|a_{i}(y_{1}) - a_{i}(y_{2})|^{4})^{1/2}/\epsilon + C \frac{1}{N} \sum_{i} |b_{i}(y_{1}) - b_{i}(y_{2})|^{2}/\epsilon$$

$$\leq C|y_{1} - y_{2}|^{1/2}/\epsilon \leq \rho(y_{1}, y_{2})^{2},$$

where $\rho(y_1, y_2) = \bar{C}|y_1 - y_2|^{1/4}/\sqrt{\epsilon}$ for sufficiently large \bar{C} .

Condition (3): For every $\epsilon > 0$, with probability at least $1 - \epsilon$, $\sum_{i} \left(\sup_{\rho(y_1, y_2) < \delta} |F_i(y_1) - F_i(y_2)|^2 \right) \le \sum_{i} \mathbb{E} \left(\sup_{\rho(y_1, y_2) < \delta} |F_i(y_1) - F_i(y_2)|^2 \right) / \epsilon.$ On this event, for every $\delta > 0$,

$$\sup_{\eta>0} \sum_{i} \eta^{2} P^{*} \left(\sup_{\rho(y_{1},y_{2})<\delta} |F_{i}^{*}(y_{1}) - F_{i}^{*}(y_{2})| > \eta \right) \\
\leq \sum_{i} \mathbb{E}^{*} \left(\sup_{\rho(y_{1},y_{2})<\delta} |F_{i}^{*}(y_{1}) - F_{i}^{*}(y_{2})|^{2} \right) = \sum_{i} \left(\sup_{\rho(y_{1},y_{2})<\delta} |F_{i}(y_{1}) - F_{i}(y_{2})|^{2} \right) \\
\leq \frac{1}{N} \sum_{i} \mathbb{E} \left(\sup_{\rho(y_{1},y_{2})<\delta} |a_{i}(y_{1})b_{i}(y_{1}) - a_{i}(y_{2})b_{i}(y_{2})|^{2} ||\boldsymbol{w}_{i}||^{2} \right) / \epsilon \\
\leq C \frac{1}{N} \sum_{i} (\mathbb{E} \sup_{|y_{1}-y_{2}|<(\delta/\bar{C})^{4}\epsilon^{2}} |a_{i}(y_{1}) - a_{i}(y_{2})|^{4})^{1/2} / \epsilon + C \frac{1}{N} \sum_{i} \sup_{|y_{1}-y_{2}|<(\delta/\bar{C})^{4}\epsilon^{2}} |b_{i}(y_{1}) - b_{i}(y_{2})|^{2} / \epsilon \\
\leq \delta^{2} \frac{C\epsilon}{\bar{C}^{2}\epsilon} < \delta^{2}$$

by choosing a sufficiently large \bar{C} in the definition of ρ . Hence all sufficient conditions of Theorem 2.11.11 in van der Vaart and Wellner (1996) are verified. Thus $\sum_i [F_i^*(y) - \mathbb{E}^* F_i^*(y)]$ is asymptotically tight.

(ii) For $\frac{1}{N} \sum_i R_{i,5}^* \boldsymbol{w}_i^{*'}$, similar to Lemma E.1, we show $\sup_y \|\sum_i F_i^*(y)\| = O_{P^*}(1)$ where

$$F_i^*(y) = \frac{T}{\sqrt{N}} \mathbb{A}_{1i}^* [A_{1i}^{*-1} - \mathbb{A}_{1i}^{*-1}] \mathbb{A}_{1i}^* \nabla Q_i^*(\beta_i^*) \boldsymbol{w}_i^* - \frac{T}{\sqrt{N}} (\mathbb{E} \mathbb{A}_{1i} [A_{1i}^{-1} - \mathbb{A}_{1i}^{-1}] \mathbb{A}_{1i} \nabla Q_i(\beta_i) \boldsymbol{w}_i)^*.$$

By Lemma E.1,

$$\mathbb{E}^* \sum_{i} F_i^*(y) = \frac{T}{\sqrt{N}} \sum_{i} \mathbb{A}_{1i} [A_{1i}^{-1} - \mathbb{A}_{1i}^{-1}] \mathbb{A}_{1i} \nabla Q_i(\beta_i) \boldsymbol{w}_i - \mathbb{E} (\mathbb{A}_{1i} [A_{1i}^{-1} - \mathbb{A}_{1i}^{-1}] \mathbb{A}_{1i} \nabla Q_i(\beta_i) \boldsymbol{w}_i)$$

is asymptotically tight. Hence it remains to show $\sum_{i}(\boldsymbol{z}_{i}^{*}(y) - \mathbb{E}^{*}\boldsymbol{z}_{i}^{*}(y))$ is asymptotically tight by verifying the conditions of Theorem 2.11.11 in van der Vaart and Wellner (1996).

Condition (1): for every $\eta > 0$, fix 0 < a < 2,

$$\sum_{i} \mathbb{E}^{*} \sup_{y} |F_{i}^{*}(y)| 1\{\sup_{y} |F_{i}^{*}(y)| > \eta\} = \sum_{i} \sup_{y} |F_{i}(y)| 1\{\sup_{y} |F_{i}(y)| > \eta\}$$

$$\leq O_{P}(\frac{C}{\eta^{a+1}N^{a/2}}) \frac{1}{N} \sum_{i} [\mathbb{E} \sup_{y} |\sqrt{T}(\mathbb{A}_{1i}^{-1} - A_{1i}^{-1})|^{4+2a}]^{1/2} |[\mathbb{E} \sup_{y} |\sqrt{T}\nabla Q_{i}(\beta_{i})|^{8+4a}]^{1/4}$$

$$\leq o_{P}(1).$$

Condition (2). Define $a_i(y) = \sqrt{T} \mathbb{A}_{1i} [A_{1i}^{-1} - \mathbb{A}_{1i}^{-1}] \mathbb{A}_{1i}$, $b_i(y) = \sqrt{T} \nabla Q_i(\beta_i)$ and $c_i(y) = \sqrt{T} [A_{1i}^{-1}(y) - \mathbb{A}_{1i}^{-1}(y)]$. With probability at least $1 - \epsilon$,

44 IVÁN FERNÁNDEZ-VAL, WAYNE YUAN GAO, YUAN LIAO, AND FRANCIS VELLA

$$\sum_{i} |F_{i}(y_{1}) - F_{i}(y_{2})|^{2} \leq \mathbb{E} \sum_{i} |F_{i}(y_{1}) - F_{i}(y_{2})|^{2} / \epsilon. \text{ On this event,}$$

$$\sum_{i} \mathbb{E}^{*} |F_{i}^{*}(y_{1}) - F_{i}^{*}(y_{2})|^{2}$$

$$= \sum_{i} |F_{i}(y_{1}) - F_{i}(y_{2})|^{2} \leq \sum_{i} \mathbb{E} |F_{i}(y_{1}) - F_{i}(y_{2})|^{2} / \epsilon$$

$$\leq C \frac{1}{N} \sum_{i} [\mathbb{E} ||a_{i}(y_{1}) - a_{i}(y_{2})||^{4}]^{1/2} / \epsilon + C \frac{1}{N} \sum_{i} [\mathbb{E} ||b_{i}(y_{1}) - b_{i}(y_{2})||^{4}]^{1/2} / \epsilon$$

$$\leq C |y_{1} - y_{2}|^{2} / \epsilon + [\frac{1}{N} \sum_{i} \mathbb{E} ||c_{i}(y_{1}) - c_{i}(y_{2})||^{4}]^{1/2} / \epsilon + C |y_{1} - y_{2}|^{1/2} / \epsilon$$

$$\leq C |y_{1} - y_{2}|^{1/2} / \epsilon \leq \rho(y_{1}, y_{2})^{2}.$$

Condition (3): Define

$$M := \frac{1}{N} \sum_{i} \left(\sup_{\rho(y_1, y_2) < \delta} |a_i(y_1)b_i(y_1) - a_i(y_2)b_i(y_2)|^2 \|\boldsymbol{w}_i\|^2 \right).$$

For every $\epsilon > 0$, with probability at least $1 - \epsilon$, $M \leq \mathbb{E}M/\epsilon$. On this event, for every $\delta > 0$, and sufficiently large \bar{C} , recall $\rho(y_1, y_2) = \bar{C}|y_1 - y_2|^{1/4}/\sqrt{\epsilon}$.

$$\begin{split} \sup_{\eta>0} \sum_{i} \eta^{2} P^{*} \left(\sup_{\rho(y_{1},y_{2})<\delta} |F_{i}^{*}(y_{1}) - F_{i}^{*}(y_{2})| > \eta \right) \\ &\leq \frac{1}{N} \sum_{i} \mathbb{E}^{*} \left(\sup_{\rho(y_{1},y_{2})<\delta} |a_{i}^{*}(y_{1})b_{i}^{*}(y_{1}) - a_{i}^{*}(y_{2})b_{i}^{*}(y_{2})|^{2} \|w_{i}^{*}\|^{2} \right) \\ &+ \frac{1}{N} \sum_{i} \mathbb{E}^{*} \left(\sup_{\rho(y_{1},y_{2})<\delta} |(\mathbb{E}a_{i}(y_{1})b_{i}(y_{1}))^{*} - (\mathbb{E}a_{i}(y_{2})b_{i}(y_{2}))^{*}|^{2} \|w_{i}^{*}\|^{2} \right) \\ &= M + \frac{1}{N} \sum_{i} \mathbb{E} \left(\sup_{\rho(y_{1},y_{2})<\delta} |\mathbb{E}a_{i}(y_{1})b_{i}(y_{1}) - \mathbb{E}a_{i}(y_{2})b_{i}(y_{2})|^{2} \|w_{i}\|^{2} \right) \\ &\leq \mathbb{E}M/\epsilon + \frac{1}{N} \sum_{i} \mathbb{E} \left(\sup_{\rho(y_{1},y_{2})<\delta} \mathbb{E}\|a_{i}(y_{1}) - a_{i}(y_{2})\|^{2} \|w_{i}\|^{2} \right) \sup_{y} \mathbb{E}\|b_{i}(y)\|^{2} \\ &+ \frac{1}{N} \sum_{i} \mathbb{E} \left(\sup_{|y_{1}-y_{2}|<(\delta/\bar{C})^{4}\epsilon^{2}} \mathbb{E}\|b_{i}(y_{1}) - a_{i}(y_{2})\|^{4} \right) \|y_{i}\|^{2} \right) \sup_{y} \mathbb{E}\|a_{i}(y)\|^{2} \\ &\leq C \frac{1}{N} \sum_{i} (\mathbb{E} \sup_{|y_{1}-y_{2}|<(\delta/\bar{C})^{4}\epsilon^{2}} |a_{i}(y_{1}) - a_{i}(y_{2})|^{4} \right)^{1/2}/\epsilon \\ &+ C \sup_{w_{i}} \sup_{|y_{1}-y_{2}|<(\delta/\bar{C})^{4}\epsilon^{2}} |b_{i}(y_{1}) - b_{i}(y_{2})\|^{2} + \|b_{i}(y_{1}) - b_{i}(y_{2})\|^{2}] \leq \delta^{2}. \end{split}$$

The proof of $\frac{1}{N} \sum_{i} \bar{R}_{i,5}^* w_i^*$ is the same.

Lemma H.2. Let $\bar{V}_{\gamma}(y) = \mathbb{E}(\boldsymbol{w}_{i}\boldsymbol{w}'_{i}) \otimes \mathbb{E}(\gamma_{i}(y)\gamma_{i}(y)'|\boldsymbol{w}_{i})$. Then

(i)
$$\sup_{y} \|\frac{1}{NT} \sum_{i=1}^{N} \sum_{t=1}^{T} \mathbb{A}_{1i}(y) \psi_{it}(y) w'_{i} \| = O_{P}(\frac{1}{\sqrt{NT}}),$$

(ii)
$$\sup_{y} \|\overline{V}_{\gamma}(y)^{-1/2} \operatorname{vec}(\frac{1}{N} \sum_{i} \gamma_{i}(y) \boldsymbol{w}_{i}')\| = o_{P}(1),$$

(iii)
$$\frac{1}{N} \sum_{i=1}^{N} \frac{1}{T} \sum_{t=1}^{T} \mathbb{A}_{1i}^{*}(y) \psi_{it}(y)^{*} \boldsymbol{w}_{i}^{*'}(S_{wz,N}^{*} - S_{wz}) = o_{P^{*}}(\frac{1}{\sqrt{NT}}),$$

(iv)
$$\frac{1}{N} \sum_{i=1}^{N} \gamma_i^*(y) \boldsymbol{w}_i^{*'}(S_{wz,N}^* - S_{wz}) = o_{P^*}(\frac{1}{\sqrt{N}} \|\bar{V}_{\gamma}(y)\|^{1/2}).$$

Proof. Let $b_i(y) = \frac{1}{\sqrt{N}} \frac{1}{\sqrt{T}} \sum_{t=1}^T \mathbb{A}_{1i}(y) \psi_{it}(y) \boldsymbol{w}_i'; \ b_i^*(y) = \frac{1}{\sqrt{N}} \frac{1}{\sqrt{T}} \sum_{t=1}^T \mathbb{A}_{1y,i}^* \psi_{it}^*(y) \boldsymbol{w}_i^{*'}.$ Also let $c_i(y)$ be any component of $\bar{V}_{\gamma}(y)^{-1/2} \text{vec}(\frac{1}{\sqrt{N}} \sum_i \gamma_i(y) \boldsymbol{w}_i')$, and $c_i^*(y)$ be any component of $\bar{V}_{\gamma}(y)^{-1/2} \text{vec}(\frac{1}{\sqrt{N}} \sum_i \gamma_i^*(y) \boldsymbol{w}_i^{*'})$. In addition, let $F_{i,1}(y) = \frac{1}{\sqrt{N}} b_i(y)$, $F_{i,1}^*(y) = \frac{1}{\sqrt{N}} c_i(y)$, and $F_{i,2}^*(y) = \frac{1}{\sqrt{N}} c_i^*(y)$.

Then, the same argument in part (ii) of the proof for Theorem 5.1 can be applied, to show that both $\sum_i F_{i,1}(y)$ and $\sum_i F_{i,2}(y)$ are asymptotically tight in $\ell^{\infty}(\mathcal{Y})$. This leads to (i) and (ii).

In addition, the same argument can be applied to show that both $\sum_i F_{i,1}^*(y)$ and $\sum_i F_{i,2}^*(y)$ are asymptotically tight. Hence $\sup_y \|\frac{1}{NT}\sum_{i=1}^N \sum_{t=1}^T \mathbb{A}_{1y,i}^* \psi_{it}^*(y) \boldsymbol{w}_i^{s'}\| = O_{P^*}(\frac{1}{\sqrt{NT}})$, and $\sup_y \|\bar{V}_{\gamma}(y)^{-1/2} \text{vec}(\frac{1}{N}\sum_i \gamma_i^*(y) \boldsymbol{w}_i^{s'})\| = o_{P^*}(1)$. Finally, $\|S_{wz,N}^* - S_{wz}\| = o_{P^*}(1)$. This leads to (iii)(iv).

H.3. Proof of Theorem 5.4 (ii): coverage of cross-section distributions.

Proof. We first prove the expansion of \widehat{G}_t . By (H.5),

$$\widehat{\theta}^*(y) - \theta(y) = \frac{1}{NT} \sum_{i=1}^{N} \sum_{t=1}^{T} \mathbb{A}_{1i}^*(y) \psi_{it}(y)^* \boldsymbol{w}_i^{*'} S_{wz} + \frac{1}{N} \sum_{i=1}^{N} \gamma_i^*(y) \boldsymbol{w}_i^{*'} S_{wz} + o_{P^*}(\zeta_{NT}(y)).$$

Recall that $\widehat{\boldsymbol{\beta}}_{i}^{g*}(y) = \widehat{\boldsymbol{\beta}}_{i}^{*}(y) + \widehat{\boldsymbol{\theta}}^{*}(y)[g^{*}(\boldsymbol{z}_{i}) - \boldsymbol{z}_{i}^{*}]$. Similar to (F.1),

$$\begin{split} \frac{1}{N} \sum_{i} \Lambda(-\boldsymbol{x}_{it}^{*'} \widehat{\boldsymbol{\beta}}_{i}^{g*}(y)) - \frac{1}{N} \sum_{i} \Lambda(-h_{it}(\boldsymbol{x}_{it})^{*'} \boldsymbol{\beta}_{i}^{g*}(y)) &= D_{0}^{*} + \dots + D_{3} + o_{P^{*}}(\zeta_{NT}) \\ D_{0}^{*} &:= -\frac{1}{N} \sum_{i} \dot{\Lambda}(-h_{it}(\boldsymbol{x}_{it})^{*'} \boldsymbol{\beta}_{i}^{g*}(y)) \boldsymbol{x}_{it}^{*'} (\widehat{\boldsymbol{\beta}}_{i}^{*}(y) - \boldsymbol{\beta}_{i}^{*}(y)) \\ &= -\frac{1}{NT} \sum_{i} \dot{\Lambda}(-h_{it}(\boldsymbol{x}_{it})^{*'} \boldsymbol{\beta}_{i}^{g*}(y)) \boldsymbol{x}_{it}^{*'} \boldsymbol{\Lambda}_{1i}^{*} \psi_{it}^{*}(y) + o_{P^{*}}(\zeta_{NT}(y)) \\ D_{1}^{*} &:= \frac{1}{2N} \sum_{i} \operatorname{tr} \left[\ddot{\Lambda}(-h_{it}(\boldsymbol{x}_{it})^{*'} \boldsymbol{\beta}_{i}^{g*}(y)) \boldsymbol{x}_{it}^{*} \boldsymbol{x}_{it}^{*'} (\widehat{\boldsymbol{\beta}}_{i}^{*}(y) - \boldsymbol{\beta}_{i}^{*}(y)) (\widehat{\boldsymbol{\beta}}_{i}^{*}(y) - \boldsymbol{\beta}_{i}^{*}(y))' \right] \\ &= \frac{1}{2NT} \sum_{i} \operatorname{tr} \left[\ddot{\Lambda}(-h_{it}(\boldsymbol{x}_{it})^{*'} \boldsymbol{\beta}_{i}^{g*}(y)) \boldsymbol{x}_{it}^{*} \boldsymbol{x}_{it}^{*'} \widehat{\boldsymbol{\beta}}_{i}^{*}(y)^{-1} \right] + o_{P^{*}}(\zeta_{NT}(y)) \end{split}$$

46 IVÁN FERNÁNDEZ-VAL, WAYNE YUAN GAO, YUAN LIAO, AND FRANCIS VELLA

$$\begin{split} D_2^* &:= & \operatorname{tr}[\bar{G}(y)(\widehat{\theta}^*(y) - \pmb{\theta}(y))] \\ &= & \frac{1}{NT} \sum_{it} \pmb{w}_i^{*'} S_{wz} \bar{G}(y) \mathbb{A}_{1i}^*(y) \psi_{it}^*(y) + \frac{1}{N} \sum_{i=1}^N \pmb{w}_i^{*'} S_{wz} \bar{G}(y) \gamma_i^*(y) + o_{P^*}(\zeta_{NT}(y)) \\ D_3^* &:= & \frac{1}{N} \sum_{i} (\widehat{\boldsymbol{\beta}}_i^*(y) - \boldsymbol{\beta}_i^*(y))' \ddot{\Lambda}(-h_{it}(\pmb{x}_{it})^{*'} \boldsymbol{\beta}_i^{g*}(y)) \pmb{x}_{it}^* \pmb{x}_{it}^{*'}(\widehat{\theta}^* - \theta) [g^*(\pmb{z}_i) - \pmb{z}_i^*] \\ &+ \frac{1}{2N} \sum_{i} \ddot{\Lambda}(-h_{it}(\pmb{x}_{it})^{*'} \boldsymbol{\beta}_i^{g*}(y)) [\pmb{x}_{it}^{*'}(\widehat{\theta}^* - \theta)(g^*(\pmb{z}_i) - \pmb{z}_i^*)]^2 = o_{P^*}(\zeta_{NT}(y)). \end{split}$$

Recall that $\Psi_{i,II}^*(y; \widehat{\boldsymbol{\beta}}_i^{g*}(y)) = \Lambda(-\boldsymbol{x}_{it}^*'\widehat{\boldsymbol{\beta}}_i^{g*}(y)) - \frac{1}{2T} \operatorname{tr} \left(\ddot{\Lambda}(-h_{it}(\boldsymbol{x}_{it})^{*'}\boldsymbol{\beta}_i^{g*}(y)) \boldsymbol{x}_{it}^* \boldsymbol{x}_{it}^{*'} \widehat{B}_i^*(y)^{-1} \right)$. Hence

$$\widehat{G}_{t}^{*}(y) := \frac{1}{N} \sum_{i} \Psi_{i,II}^{*}(y; \widehat{\boldsymbol{\beta}}_{i}^{g*}(y)) = \frac{1}{N} \sum_{i} \Lambda(-h_{it}(\boldsymbol{x}_{it})^{*'} \boldsymbol{\beta}_{i}^{g*}(y)) + \frac{1}{N} \sum_{i=1}^{N} \boldsymbol{w}_{i}^{*'} S_{wz} \bar{G}(y) \gamma_{i}^{*}(y)
+ \frac{1}{NT} \sum_{it} [\boldsymbol{w}_{i}^{*'} S_{wz} \bar{G}(y) - \dot{\Lambda}(-h_{it}(\boldsymbol{x}_{it})^{*'} \boldsymbol{\beta}_{i}^{g*}(y)) \boldsymbol{x}_{it}^{*'}] \mathbb{A}_{1i}^{*}(y) \psi_{it}^{*}(y) + o_{P^{*}}(\zeta_{NT}(y))
= \frac{1}{N} \sum_{i} \frac{1}{\sqrt{T}} d_{\psi,i}^{II*}(y) + \frac{1}{N} \sum_{i} d_{\gamma,i}^{II*}(y) + G_{t}(y) + o_{P^{*}}(\zeta_{NT}(y))$$
(H.6)

This shows

$$\widehat{G}_{t}^{*}(y) - G_{t}(y) = \frac{1}{N} \sum_{i=1}^{N} \left[\frac{1}{\sqrt{T}} d_{\psi,i}^{II*}(y) + d_{\gamma,i}^{II*}(y) \right] + o_{P^{*}}(\zeta_{NT}(y)).$$

Hence expansion (H.1) holds for G_t . The same proof also carries over to obtaining expansions for F_t and $F_{t,I}$, so we omit the proof for brevity. This leads to the desired coverage for following from Proposition H.1.

H.4. Proof of Theorem 5.4 (iii): coverage of QE.

Proof. For a generic and $\widehat{F}^* \in \{\widehat{F}_t^*, \widehat{G}_t^*\}$, and $F \in \{F_t, G_t\}$, we have

$$\widehat{F}^*(\phi(\widehat{F}^*,\tau)) = F(\phi(F,\tau)) = \tau.$$

Thus similar to the proof of Lemma G.1, for $q_{\tau} := \phi(F, \tau)$,

$$\phi(\widehat{F}^*, \tau) - \phi(F, \tau) = \frac{-1}{\dot{F}_t(q_\tau)} \Delta_F(q_\tau) + M_1(\tau) + M_2(\tau)
\Delta_F(y) := \widehat{F}^*(y) - F(y)
M_1(\tau) \leq C|\Delta_F(\phi(\widehat{F}^*, \tau)) - \Delta_F(q_\tau)|^2 + C\Delta_F(q_\tau)^2
M_2(\tau) \leq C|\Delta_F(\phi(\widehat{F}^*, \tau)) - \Delta_F(q_\tau)|.$$
(H.7)

Expansion (H.6) can be proved very similarly for \widehat{F}_t^* . Hence in general,

$$\Delta_F(y) = \frac{1}{N} \sum_{i} \frac{1}{\sqrt{T}} d_{\psi,i}^*(y) + \frac{1}{N} \sum_{i} d_{\gamma,i}^*(y) + o_{P^*}(\zeta_{NT}(y)). \tag{H.8}$$

By Lemma H.3, $\frac{1}{\sqrt{N}}\sum_i d_{\psi,i}^*(y)$, and $\operatorname{Var}_t(d_{\gamma,i}(y))^{-1/2}\frac{1}{\sqrt{N}}\sum_i d_{\gamma,i}^*(y)$ are asymptotically stochastically equicontinuous. Then $M_1+M_2=o_{P^*}(\zeta_{NT}(y))$. Combine (H.8) and (H.7),

$$\phi(\widehat{F}^*, \tau) - \phi(F, \tau) = \frac{-1}{\dot{F}_t(q_\tau)} \left[\frac{1}{N} \sum_i \frac{1}{\sqrt{T}} d_{\psi,i}^*(q_\tau) + \frac{1}{N} \sum_i d_{\gamma,i}^*(q_\tau) \right] + o_{P^*}(\zeta_{NT}(q_\tau)).$$

Thus

$$\widehat{\mathsf{QE}}_t^*(\tau) - \mathsf{QE}_t(\tau) \ = \ \frac{1}{N} \sum_{i=1}^N \left[\frac{1}{\sqrt{T}} p_{\psi,i}^{II*}(\tau) + p_{\gamma,i}^{II*}(\tau) \right] + o_{P^*}(\frac{1}{\sqrt{NT}} + \mathsf{Var}_t(p_{\gamma,i}^{II}(\tau))),$$

where p^{II*} is SRS with replacement from p^{II} ; the latter is defined in (G.1). Hence expansion (H.1) holds for $\widehat{\mathsf{QE}}_t^*(\tau) - \mathsf{QE}_t(\tau)$. This leads to the desired coverage result, following from Proposition H.1.

Lemma H.3. $\frac{1}{\sqrt{N}} \sum_i d_{\psi,i}^*(y)$, and $\operatorname{Var}_t(d_{\gamma,i}(y))^{-1/2} \frac{1}{\sqrt{N}} \sum_i d_{\gamma,i}^*(y)$ are asymptotically stochastically equicontinuous.

Proof. The proof is the mimick of that of Lemma G.2 in the bootstrap world. As it is almost the same, we omit the proof for brevity.

APPENDIX I. PROOFS FOR THE STATIONARY DISTRIBUTION

I.1. The asymptotic distribution.

Proposition I.1. We have

$$\frac{\widehat{F}_{\infty}(\cdot) - F_{\infty}(\cdot)}{s_{NT}(\cdot)} \Rightarrow \mathbb{G}(\cdot)$$

where $\mathbb{G}(\cdot)$ is a centered Gaussian process with covariance kernel

$$H(y_k, y_l) = \lim_{T} \frac{\sigma_T^2(y_k, y_l)}{\sigma_T(y_k)\sigma_T(y_l)}.$$

Proof. For notational simplicity, we write $d_{\psi,i} = d_{\psi,i}^{\infty}$ and $d_{\gamma,i} = d_{\gamma,i}^{\infty}$. Lemma I.1 shows uniformly in y, $\zeta_{NT} = \frac{1}{\sqrt{NT}} + \bar{V}_{\gamma}(y)$,

$$\widehat{F}_{\infty}(y) - F_{\infty}(y) = \frac{1}{N} \sum_{i=1}^{N} \left[\frac{1}{\sqrt{T}} d_{\psi,i}(y) + d_{\gamma,i}(y) \right] + o_{P}(\zeta_{NT}(y)).$$

We now verify the three conditions in Assumption E.1.

Assumption E.1 (i). This follows from $\mathbb{E}[\psi_{it}(y_k)|\gamma_i(y_l), \boldsymbol{w}_i, \beta_i(y_l), D_{it}] = 0.$ Assumption E.1 (ii).

$$\mathbb{E} \sup_{y} |d_{\psi,i}(y)|^{2+a} \leq C \mathbb{E} \sup_{y} \left\| \frac{1}{\sqrt{T}} \sum_{t=1}^{T} \partial_{\beta} f_{i}(\boldsymbol{\beta}_{i}, y)' \boldsymbol{Z}_{it} \right\|^{2+a} \leq C$$

$$\mathbb{E} \sup_{y} \left| \frac{d_{\gamma,i}(y)^{2}}{\bar{V}_{\gamma}(y)} \right|^{a} \leq C \mathbb{E} \sup_{y} \left[\mathbb{Z}_{t}(f(\boldsymbol{\beta}_{i}, y)) \right]^{2a} < C.$$

Assumption E.1 (iii). For any $\delta \in (0,1)$, and $\rho(y_1, y_2) = \bar{C}^{1/4} |y_1 - y_2|^{1/4}$

$$\mathbb{E} \sup_{\rho(y_1, y_2) < \delta} |d_{\psi,i}(y_1) - d_{\psi,i}(y_2)|^2$$

$$\leq \mathbb{E} \sup_{\rho(y_1, y_2) < \delta} \|\partial_{\beta} f_i(\boldsymbol{\beta}_i, y_1)' - \partial_{\beta} f_i(\boldsymbol{\beta}_i, y_2)'\|^2 \|\frac{1}{\sqrt{T}} \sum_{t=1}^{T} \boldsymbol{Z}_{it}\|^2$$

$$\leq C \left(\mathbb{E} \sup_{|y_1 - y_2| \leq \bar{C}\delta^4} \|\partial_{\beta} f_i(\boldsymbol{\beta}_i, y_1)' - \partial_{\beta} f_i(\boldsymbol{\beta}_i, y_2)'\|^4 \right)^{1/2} \leq C\bar{C}\delta^4 \leq \delta^2.$$

Let $V = \text{Var}(\frac{1}{\sqrt{T}} \sum_{t=1}^{T} \mathbf{Z}_{it} | \boldsymbol{\beta}_i)$ and $r(y) = \partial_{\beta} f_i(\beta_i, y)$. Then $\bar{V}_{\psi}(y) = \mathbb{E}r(y)' V r(y)$. Hence

$$\sup_{\substack{\rho(y_1,y_2)<\delta\\ \rho(y_1,y_2)<\delta}} |\bar{V}_{\psi}(y_1) - \bar{V}_{\psi}(y_2)|^2$$

$$\leq \sup_{\substack{\rho(y_1,y_2)<\delta\\ |y_1-y_2|<\bar{C}\delta^4}} |\mathbb{E}(r(y_1) - r(y_2))'Vr(y_1)|^2 + |\mathbb{E}(r(y_1) - r(y_2))'Vr(y_2)|^2$$

$$\leq C \sup_{\substack{|y_1-y_2|<\bar{C}\delta^4\\ |y_1-y_2|<\bar{C}\delta^4}} \mathbb{E}||r(y_1) - r(y_2)||^2 \sup_{y} \mathbb{E}||r(y)||^2 \leq C \sup_{|y_1-y_2|<\bar{C}\delta^4} \mathbb{E}||r(y_1) - r(y_2)||^2$$

$$\leq C\bar{C}\delta^8 \leq \delta^2.$$

Also, it is our assumption that

$$\begin{split} & \mathbb{E} \sup_{\rho(y_1,y_2) < \delta} \frac{|f_i(\boldsymbol{\beta}_i,y_1) - \mathbb{E} f_i(\boldsymbol{\beta}_i,y_1) - (f_i(\boldsymbol{\beta}_i,y_2) - \mathbb{E} f_i(\boldsymbol{\beta}_i,y_2))|^2}{\sqrt{\mathsf{Var}(f_i(\boldsymbol{\beta}_i,y_1))\mathsf{Var}(f_i(\boldsymbol{\beta}_i,y_2))}} \leq \delta^2 \\ & \sup_{\rho(y_1,y_2) < \delta} \frac{|\mathsf{Var}(f_i(\boldsymbol{\beta}_i,y_1)) - \mathsf{Var}(f_i(\boldsymbol{\beta}_i,y_2))|^2}{\mathsf{Var}(f_i(\boldsymbol{\beta}_i,y_1))\mathsf{Var}(f_i(\boldsymbol{\beta}_i,y_2))} \leq \delta^2. \end{split}$$

Hence Assumption E.1 is verified. We then have the weak convergence, following from Proposition E.1. \Box

Lemma I.1. Suppose Assumption F.1 holds. Uniformly in y,

$$\widehat{F}_{\infty}(y) - F_{\infty}(y) = -\frac{1}{NT} \sum_{it} \partial_{\beta} f_{i}(\boldsymbol{\beta}_{i}, y)' \boldsymbol{Z}_{it} + \frac{1}{N} \sum_{i} \left[f_{i}(\boldsymbol{\beta}_{i}, y) - \mathbb{E} f_{i}(\boldsymbol{\beta}_{i}, y) \right] + o_{P}(\frac{1}{\sqrt{NT}}).$$
 (I.1)

Proof. By Lemma D.2,

$$\widehat{oldsymbol{eta}}_i - oldsymbol{eta}_i = -rac{1}{T}\sum_t oldsymbol{Z}_{it} + oldsymbol{R}_{i,4} + oldsymbol{R}_{i,5} + \widetilde{\Delta}_i$$

where $\sup_{y} \frac{1}{N} \sum_{i} \|\widetilde{\Delta}_{i}\|^{2} = O_{P}(L^{2}T^{-3})$ and $\mathbf{R}_{i,d}$ is the vectorization of $(R_{i,d}(y): y = y_{i}^{1}, ..., y_{i}^{K})$. Hence

$$\begin{split} &\frac{1}{N}\sum_{i=1}^{N}f_{i}(\widehat{\boldsymbol{\beta}}_{i},y)-F_{\infty}(y)\\ &=\frac{1}{N}\sum_{i}\dot{f}_{i}(y)'(\widehat{\boldsymbol{\beta}}_{i}-\boldsymbol{\beta}_{i})+\frac{1}{2N}\sum_{i}\operatorname{tr}\left[\ddot{f}_{i,\beta}(y)(\widehat{\boldsymbol{\beta}}_{i}-\boldsymbol{\beta}_{i})(\widehat{\boldsymbol{\beta}}_{i}-\boldsymbol{\beta}_{i})'\right]\\ &+\frac{1}{N}\sum_{i}f_{i}(\boldsymbol{\beta}_{i},y)-\mathbb{E}f_{i}(\boldsymbol{\beta}_{i},y)+R_{1}\\ &=-\frac{1}{NT}\sum_{it}\dot{f}_{i}(y)'\boldsymbol{Z}_{it}+\frac{1}{2NT}\sum_{i}\operatorname{tr}\left[\ddot{f}_{i,\beta}(y)\mathbb{E}v_{i}\right]\\ &+\frac{1}{N}\sum_{i}\left[f_{i}(\boldsymbol{\beta}_{i},y)-\mathbb{E}f_{i}(\boldsymbol{\beta}_{i},y)\right]+\sum_{d=1}^{4}H_{d} \end{split}$$

where for some a_i ,

$$\begin{split} H_1 &:= \frac{1}{2NT} \sum_i \operatorname{tr} \left[\ddot{f}_{i,\beta}(y) (v_i - \mathbb{E}v_i) \right] \\ H_2 &:= \frac{1}{N} \sum_i \dot{f}_i(y)' (\boldsymbol{R}_{i,4} + \boldsymbol{R}_{i,5}) \\ H_3 &:= \frac{1}{N} \sum_i \dot{f}_i(y)' \widetilde{\Delta}_i - \frac{1}{2N} \sum_i \operatorname{tr} \left[\ddot{f}_{i,\beta}(y) \frac{1}{T} \sum_t \boldsymbol{Z}_{it} (\boldsymbol{R}_{i,4} + \boldsymbol{R}_{i,5})' \right] \\ &- \frac{1}{2N} \sum_i \operatorname{tr} \left[\ddot{f}_{i,\beta}(y) \frac{1}{T} \sum_t \boldsymbol{Z}_{it} \widetilde{\Delta}_i' \right] \\ &+ \frac{1}{2N} \sum_i \operatorname{tr} \left[\ddot{f}_{i,\beta}(y) (\boldsymbol{R}_{i,4} + \boldsymbol{R}_{i,5}) (\widehat{\boldsymbol{\beta}}_i - \boldsymbol{\beta}_i)' \right] + \frac{1}{2N} \sum_i \operatorname{tr} \left[\ddot{f}_{i,\beta}(y) \widetilde{\Delta}_i (\widehat{\boldsymbol{\beta}}_i - \boldsymbol{\beta}_i)' \right] \end{split}$$

$$H_{4} = \frac{1}{6N} \sum_{i} \partial_{\beta}^{3} f_{i}(a_{i}, y, D_{it}) (\widehat{\boldsymbol{\beta}}_{i} - \boldsymbol{\beta}_{i}) \otimes (\widehat{\boldsymbol{\beta}}_{i} - \boldsymbol{\beta}_{i}) \otimes (\widehat{\boldsymbol{\beta}}_{i} - \boldsymbol{\beta}_{i})$$

$$v_{i} := \frac{1}{\sqrt{T}} \sum_{t} \boldsymbol{Z}_{it} \frac{1}{\sqrt{T}} \sum_{s} \boldsymbol{Z}'_{is} \quad \dot{f}(y) = \partial_{\beta} f_{i}(\boldsymbol{\beta}, y), \quad \ddot{f}(y) = \partial_{\beta}^{2} f_{i}(\boldsymbol{\beta}, y)$$

We proceed as following steps. Step 1, show $\sum_{d=1}^{4} H_d$ is negligible. Step 2, estimate the bias $\mathbb{E}v_i$ and compute the debiased estimator, and show that the bias estimation is negligible.

step 1. Write $F_i(y) = \frac{1}{2\sqrt{N}} \text{tr}\left[\ddot{f}_{i,\beta}(y)(v_i - \mathbb{E}v_i)\right]$. Then $H_1 = \frac{1}{T\sqrt{N}} \sum_i F_i(y)$. We now show $\sum_i F_i(y) = O_P(1)$ uniformly in y by showing it is asymptotically tight. For any $\eta > 0$, and a > 0,

$$\sum_{i} \mathbb{E} \sup_{y} |F_{i}(y)| 1\{\sup_{y} |F_{i}(y)| > \eta\} \leq \frac{1}{\eta} \sum_{i} \mathbb{E} \sup_{y} |F_{i}(y)|^{2} 1\{\sup_{y} |F_{i}(y)| > \eta\}$$

$$\leq \frac{1}{4N^{a/2}\eta^{1+a}} \frac{1}{N} \sum_{i} \mathbb{E} \sup_{y} \left[\ddot{F}_{i,\beta}(y)(v_{i} - \mathbb{E}v_{i}) \right]^{2+a}$$

$$\leq \frac{C}{N^{a/2}\eta^{1+a}} \frac{1}{N} \sum_{i} [\mathbb{E} \left[v_{i} - \mathbb{E}v_{i} \right]^{4}]^{(2+a)/4} = o(1)$$

provided that $\mathbb{E}v_i^4$ and $\max_i \mathbb{E}\sup_y ||\ddot{f}(y)||^{4/3} < C$.

Next, for every $y_1, y_2 \in \mathcal{Y}$,

$$\sum_{i} \mathbb{E}|F_{i}(y_{1}) - F_{i}(y_{2})|^{2} \leq \frac{C}{N} \sum_{i} (\mathbb{E}||\ddot{f}_{i,\beta}(y_{1}) - \ddot{f}_{i,\beta}(y_{2})||^{4})^{1/2} (\mathbb{E}||v_{i}||^{4})^{1/2}$$

$$\leq C|y_{1} - y_{2}|^{2}.$$

For every $\delta > 0$, and $\rho(y_1, y_2) = \bar{C}|y_1 - y_2|$, for sufficiently large \bar{C} ,

$$\sup_{\eta>0} \sum_{i} \eta^{2} P\left(\sup_{\rho(y_{1},y_{2})<\delta} |F_{i}(y_{1}) - F_{i}(y_{2})| > \eta\right) \leq \sum_{i} \mathbb{E}\left(\sup_{\rho(y_{1},y_{2})<\delta} |F_{i}(y_{1}) - F_{i}(y_{2})|^{2}\right) \\
\leq \frac{C}{N} \sum_{i} (\mathbb{E}\sup_{\rho(y_{1},y_{2})<\delta} |\ddot{f}_{i,\beta}(y_{1}) - \ddot{f}_{i,\beta}(y_{2})|^{4})^{1/2} (\mathbb{E}||v_{i}||^{4})^{1/2} \leq \delta^{2}.$$

Hence all conditions of Theorem 2.11.11 in van der Vaart and Wellner (1996) are verified. Thus $\sum_i F_i(y) = O_P(1)$ uniformly in y. This implies $\sup_y H_1 = O_P(\frac{1}{T\sqrt{N}})$. In addition, it follows from the same argument that $\sup_y H_2 = O_P(\frac{1}{T\sqrt{N}})$. Next, by Cauchy-Schwarz inequality, uniformly in y,

$$H_3^2 \leq O_P(1) \frac{1}{N} \sum_i \|\widetilde{\Delta}_i\|^2 + O_P(1) \left(\frac{1}{N} \sum_i \left[\frac{1}{T} \sum_t \mathbf{Z}_{it} \right]^4 \right)^{1/2} \frac{1}{N} \sum_i \left[\|\mathbf{R}_{i,4} + \mathbf{R}_{i,5}\|^2 + \|\widetilde{\Delta}_i\|^2 \right]$$

$$+O_P(1)\left(\frac{1}{N}\sum_i \left[\widehat{\boldsymbol{\beta}}_i - \boldsymbol{\beta}_i\right]^4\right)^{1/2} \frac{1}{N}\sum_i \left[\|\boldsymbol{R}_{i,4} + \boldsymbol{R}_{i,5}\|^2 + \|\widetilde{\Delta}_i\|^2\right] = O_P(\frac{1}{T^3} + \frac{L^2}{T^4}).$$

Together, provided that $N = o(T^2)$ and $NL^2 = o(T^3)$,

$$\sup_{y} |H_{1} + H_{2} + H_{3}| = O_{P}(\frac{1}{T\sqrt{N}} + \frac{1}{T^{3/2}} + \frac{L}{T^{2}}) = o_{P}(\frac{1}{\sqrt{NT}})$$

$$\sup_{y} H_{4} \leq \sup_{y} \frac{C}{N} \sum_{i} \|\widehat{\boldsymbol{\beta}}_{i} - \boldsymbol{\beta}_{i}\|^{3} = O_{P}(\frac{1}{T^{3/2}}) = o_{P}(\frac{1}{\sqrt{NT}}).$$

Step 2. Bias correction. Because $\psi_{is}(y)$ is a martingale difference,

$$\mathbb{E}v_i = \frac{1}{T} \sum_{t} \mathbb{E} \boldsymbol{Z}_{it} \boldsymbol{Z}'_{it}.$$

The effect of bias correction is: uniformly in y,

$$\begin{split} &\frac{1}{2NT}\sum_{i}\operatorname{tr}\left[\partial_{\beta}^{2}f_{i}(\widehat{\boldsymbol{\beta}}_{i},y)\frac{1}{T}\sum_{t}\widehat{\boldsymbol{Z}}_{it}\widehat{\boldsymbol{Z}}_{it}'\right]-\frac{1}{2NT}\sum_{i}\operatorname{tr}\left[\partial_{\beta}^{2}f_{i}(\boldsymbol{\beta}_{i},y)\mathbb{E}v_{i}(y)\right]\\ &\leq &\frac{1}{2NT}\sum_{i}\operatorname{tr}\left[\partial_{\beta}^{2}f_{i}(\widehat{\boldsymbol{\beta}}_{i},y)-\partial_{\beta}^{2}f_{i}(\boldsymbol{\beta}_{i},y)\right]\frac{1}{T}\sum_{t}\widehat{\boldsymbol{Z}}_{it}\widehat{\boldsymbol{Z}}_{it}'\\ &+\frac{1}{2NT}\sum_{i}\operatorname{tr}\partial_{\beta}^{2}f_{i}(\boldsymbol{\beta}_{i},y)\left[\frac{1}{T}\sum_{t}\widehat{\boldsymbol{Z}}_{it}\widehat{\boldsymbol{Z}}_{it}'-\mathbb{E}v_{i}\right]\\ &\leq &\frac{1}{T}(\frac{1}{N}\sum_{i}\|\widehat{\boldsymbol{\beta}}_{i}-\boldsymbol{\beta}_{i}\|^{4})^{1/4}O_{P}(1)+\frac{C}{T}(\frac{1}{N}\sum_{i}\|\frac{1}{T}\sum_{t}\widehat{\boldsymbol{Z}}_{it}\widehat{\boldsymbol{Z}}_{it}'-\mathbb{E}v_{i}\|^{2})^{1/2}\\ &=&O_{P}(\frac{1}{T^{3/2}})=o_{P}(\frac{1}{\sqrt{NT}}). \end{split}$$

Proposition I.2. We have

$$\frac{\widehat{G}_{\infty}(\cdot) - G_{\infty}(\cdot)}{s_{NT}(\cdot)} \Rightarrow \mathbb{G}(\cdot)$$

where $\mathbb{G}(\cdot)$ is a centered Gaussian process with covariance kernel

$$H(y_k, y_l) = \lim_{T} \frac{\sigma_T^2(y_k, y_l)}{\sigma_T(y_k)\sigma_T(y_l)}.$$

Proof. For notational simplicity, we write $d_{\psi,i} = d_{\psi,i}^{\infty,II}$ and $d_{\gamma,i} = d_{\gamma,i}^{\infty,II}$. Write $\partial_{\beta} f_i(y) := \partial_{\beta} f_i(\boldsymbol{\beta}_i, \boldsymbol{\theta}_i, y)$. Then uniformly in $i \leq N$, (E.7) implies

$$\widehat{\boldsymbol{\theta}}_i - \boldsymbol{\theta}_i = \frac{1}{NT} \sum_{jt} \boldsymbol{Z}_{jt,i} \boldsymbol{w}_j' S_{wz} + \frac{1}{N} \sum_{j} \boldsymbol{\gamma}_{j,i} \boldsymbol{w}_j' S_{wz} + o_P(\zeta_{NT}(y)).$$

By the Taylor expansion up to the second order,

$$\begin{split} \frac{1}{N} \sum_{i} f_{i}(\widehat{\boldsymbol{\beta}}_{i}, \widehat{\boldsymbol{\theta}}_{i}, y) - \frac{1}{N} \sum_{i} f(\boldsymbol{\beta}_{i}, \boldsymbol{\theta}_{i}, y) &= D_{0} + \dots + D_{3} + R_{1} \\ D_{0} &:= \frac{1}{N} \sum_{i} \partial_{\beta} f_{i}(y)'(\widehat{\boldsymbol{\beta}}_{i} - \boldsymbol{\beta}_{i}) &= -\frac{1}{NT} \sum_{i} \partial_{\beta} f_{i}(y)' \boldsymbol{Z}_{it} + o_{P}(\zeta_{NT}(y)) \\ D_{1} &:= \frac{1}{2N} \sum_{i} \operatorname{tr} \left[\ddot{f}_{i,\beta}(\widehat{\boldsymbol{\beta}}_{i} - \boldsymbol{\beta}_{i})(\widehat{\boldsymbol{\beta}}_{i} - \boldsymbol{\beta}_{i})' \right] \\ &= \frac{1}{2NT} \sum_{i} \operatorname{tr} \left[\partial_{\beta}^{2} f_{i}(\widehat{\boldsymbol{\beta}}_{i}, \widehat{\boldsymbol{\theta}}_{i}, y) \frac{1}{T} \sum_{i} \widehat{\boldsymbol{Z}}_{it} \widehat{\boldsymbol{Z}}_{it}' \right] + o_{P}(\zeta_{NT}(y)) \\ D_{2} &:= \frac{1}{N} \sum_{i} \partial_{\theta} f_{i}(\boldsymbol{\beta}_{i}, \boldsymbol{\theta}_{i}, y)'(\widehat{\boldsymbol{\theta}}_{i} - \boldsymbol{\theta}_{i}) \\ &= \frac{1}{N^{2}T} \sum_{ijt} \partial_{\theta} f_{i}(\boldsymbol{\beta}_{i}, \boldsymbol{\theta}_{i}, y)' \boldsymbol{Z}_{jt,i} \boldsymbol{w}_{j}' S_{wz} + \frac{1}{N^{2}} \sum_{ij} \partial_{\theta} f_{i}(\boldsymbol{\beta}_{i}, \boldsymbol{\theta}_{i}, y)' \boldsymbol{\gamma}_{j,i} \boldsymbol{w}_{j}' S_{wz} + o_{P}(\zeta_{NT}(y)) \\ D_{3} &:= \frac{1}{N} \sum_{i} (\widehat{\boldsymbol{\beta}}_{i}(y) - \boldsymbol{\beta}_{i}(y))' \ddot{f}_{i,\beta\theta}(\widehat{\boldsymbol{\theta}}_{i} - \boldsymbol{\theta}_{i}) + \frac{1}{2N} \sum_{i} (\widehat{\boldsymbol{\theta}}_{i} - \boldsymbol{\theta}_{i})' \ddot{f}_{i,\theta}(\widehat{\boldsymbol{\theta}}_{i} - \boldsymbol{\theta}_{i}) = o_{P}(\zeta_{NT}(y)). \end{split}$$

This implies

$$\widehat{G}_{\infty}(y) - G_{\infty}(y) = \frac{1}{N} \sum_{j} \left[\frac{1}{\sqrt{T}} d_{\psi,j}(y) + d_{\gamma,j}(y) \right] + o_P(\zeta_{NT}(y)). \tag{I.2}$$

We now verify the three conditions in Assumption E.1.

Assumption E.1 (i)(ii) hold by the assumption.

Assumption E.1 (iii). Let $A := \frac{1}{N} \sum_{i} \mathbb{E} \| \boldsymbol{w}_{j}' S_{wz} \|^{4} \| \frac{1}{\sqrt{T}} \sum_{t} \boldsymbol{Z}_{jt,i} \|^{4}$. For any $\delta \in (0,1)$, and $\rho(y_{1},y_{2}) = \bar{C}^{1/4} |y_{1}-y_{2}|^{1/4}$

$$\mathbb{E} \sup_{\rho(y_{1},y_{2})<\delta} |d_{\psi,i}(y_{1}) - d_{\psi,i}(y_{2})|^{2} \\
\leq \mathbb{E} \sup_{\rho(y_{1},y_{2})<\delta} \|\partial_{\beta} f_{i}(\boldsymbol{\beta}_{i},\boldsymbol{\theta}_{i},y_{1})' - \partial_{\beta} f_{i}(\boldsymbol{\beta}_{i},\boldsymbol{\theta}_{i},y_{2})'\|^{2} \|\frac{1}{\sqrt{T}} \sum_{t=1}^{T} \boldsymbol{Z}_{it}\|^{2} \\
+ C \mathbb{E} \sup_{\rho(y_{1},y_{2})<\delta} \|\frac{1}{\sqrt{T}} \sum_{t} H_{it}(y_{1}) - H_{it}(y_{2})\|^{2} \|\boldsymbol{w}_{j}' S_{wz}\|^{2} \\
\leq C \bar{C} \delta^{4} + C \left[\mathbb{E} \sup_{\rho(y_{1},y_{2})<\delta} \|\partial_{\theta} f_{i}(y_{1}) - \partial_{\theta} f_{i}(y_{2})\|^{4} \right]^{1/2} \sqrt{A} \leq C \bar{C} \delta^{4} \leq \delta^{2}.$$

Next, $d_{\psi,j}(y)$ can be expressed in a more compact form. Let

$$\partial_{\theta} \boldsymbol{f}(y)' = (\partial_{\theta} f_1(y)', ..., \partial_{\theta} f_N(y)'), \quad \bar{\boldsymbol{Z}}_{jt} = \text{vec}(\boldsymbol{Z}_{jt,1}, ..., \boldsymbol{Z}_{jt,N}), \quad \bar{\boldsymbol{e}}_j = (\boldsymbol{0}, ..., \boldsymbol{0}, \underbrace{\boldsymbol{I}}_{j \text{ th block}}, \boldsymbol{0}...).$$

Then

$$d_{\psi,j}(y) = \left[\frac{1}{N} \boldsymbol{w}_j' S_{wz} \partial_{\theta} \boldsymbol{f}(y)' - \partial_{\beta} f_j(y)' \bar{\boldsymbol{e}}_j'\right] \frac{1}{\sqrt{T}} \sum_t \bar{\boldsymbol{Z}}_{jt}$$

Let $r_1(y)' = \frac{1}{N} \boldsymbol{w}_j' S_{wz} \partial_{\theta} \boldsymbol{f}(y)'$, $r_2(y)' = -\partial_{\beta} f_j(y)' \bar{\boldsymbol{e}}_j'$, $V = \text{Var}(\frac{1}{\sqrt{T}} \sum_t \bar{\boldsymbol{Z}}_{jt} | \boldsymbol{\beta}, \boldsymbol{w}_j)$. Also let V_{k_1,k_2} denote the (k_1,k_2) th block of V, which is a matrix collecting pairwise covariances between elements of \boldsymbol{Z}_{jt,k_1} and \boldsymbol{Z}_{jt,k_2} . Then we have $\bar{V}_{\psi}(y) = \mathbb{E}(r_1(y) + r_2(y))'V(r_1(y) + r_2(y))$. Hence

$$\sup_{\substack{\rho(y_1,y_2)<\delta}} |\bar{V}_{\psi}(y_1) - \bar{V}_{\psi}(y_2)|^2$$

$$\leq \max_{\substack{d=1,2\\ \rho(y_1,y_2)<\delta}} |\mathbb{E}(r_1(y_1) - r_1(y_2))'Vr_1(y_d)|^2 + \max_{\substack{d=1,2\\ \rho(y_1,y_2)<\delta}} |\mathbb{E}(r_1(y_1) - r_1(y_2))'Vr_2(y_d)|^2$$

$$+ \max_{\substack{d=1,2\\ \rho(y_1,y_2)<\delta}} |\mathbb{E}(r_2(y_1) - r_2(y_2))'Vr_1(y_d)|^2 + \max_{\substack{d=1,2\\ \rho(y_1,y_2)<\delta}} \sup_{\substack{|\mathcal{E}(r_2(y_1) - r_2(y_2))'Vr_2(y_d)|^2\\ d=1,2}} |\mathbb{E}(r_2(y_1) - r_2(y_2))'Vr_2(y_d)|^2$$

$$\leq a_1 + \ldots + a_4$$

$$a_{1} \leq \max_{d=1,2} \sup_{\rho(y_{1},y_{2})<\delta} \left[\frac{1}{N^{2}} \sum_{k_{1},k_{2} \leq N} \mathbb{E} \|\partial_{\theta} f_{k_{1}}(y_{1}) - \partial_{\theta} f_{k_{1}}(y_{2}) \| \|V_{k_{1},k_{2}} \| \|\partial_{\theta} f_{k_{2}}(y_{d}) \| \|\boldsymbol{w}_{j}\|^{2} \|S_{wz}\|^{2} \right]^{2}$$

$$\leq C \max_{d=1,2} \sup_{\rho(y_{1},y_{2})<\delta} \max_{k_{1},k_{2} \leq N} \left[\mathbb{E} \|\partial_{\theta} f_{k_{1}}(y_{1}) - \partial_{\theta} f_{k_{1}}(y_{2}) \|^{4} \right]^{1/2} \left[\mathbb{E} \|\partial_{\theta} f_{k_{2}}(y_{d}) \|^{4} \right]^{1/2} \mathbb{E} \|\boldsymbol{w}_{j}\|^{4}$$

$$\leq \delta^{2}$$

$$a_{2} \leq \max_{d=1,2} \sup_{\rho(y_{1},y_{2})<\delta} \left[\frac{1}{N} \sum_{k_{1}=1}^{N} \mathbb{E} \|\partial_{\theta} f_{k_{1}}(y_{1}) - \partial_{\theta} f_{k_{1}}(y_{2}) \| \|V_{k_{1},j}\| \|\boldsymbol{w}_{j}\| \|S_{wz}\| \|\partial_{\beta} f_{j}(y_{d})\| \right]^{2} \leq \delta^{2}$$

$$a_{3} \leq \max_{d=1,2} \sup_{\rho(y_{1},y_{2})<\delta} \left[\frac{1}{N} \sum_{k_{2}=N}^{N} \mathbb{E} \|\partial_{\beta} f_{j}(y_{1}) - \partial_{\beta} f_{j}(y_{2}) \| \|V_{j,k_{2}}\| \|\partial_{\theta} f_{k_{2}}(y_{d}) \| \|\boldsymbol{w}_{j}\| \|S_{wz}\| \right]^{2} \leq \delta^{2}$$

$$a_{4} \leq \max_{d=1,2} \sup_{\rho(y_{1},y_{2})<\delta} \left[\mathbb{E} \|\partial_{\beta} f_{j}(y_{1}) - \partial_{\beta} f_{j}(y_{2}) \| \|V_{j,j}\| \|\partial_{\beta} f_{j}(y_{d})\| \right]^{2} \leq \delta^{2}.$$

Also, it is our assumption that

$$\mathbb{E} \sup_{\rho(y_1, y_2) < \delta} \frac{|f_i(\boldsymbol{\beta}_i, y_1) - \mathbb{E} f_i(\boldsymbol{\beta}_i, y_1) - (f_i(\boldsymbol{\beta}_i, y_2) - \mathbb{E} f_i(\boldsymbol{\beta}_i, y_2))|^2}{\sqrt{\bar{V}_{\gamma}(y_1)\bar{V}_{\gamma}(y_2)}} \le \delta^2$$

$$\mathbb{E} \sup_{\rho(y_1, y_2) < \delta} \frac{\|\partial_{\theta} f_i(\boldsymbol{\beta}_i, \boldsymbol{\theta}_i, y_1) - \partial_{\theta} f_i(\boldsymbol{\beta}_i, \boldsymbol{\theta}_i, y_2)\|^2 \|\boldsymbol{\gamma}_{j,i} \boldsymbol{w}_j'\|^2}{\sqrt{\bar{V}_{\gamma}(y_1)\bar{V}_{\gamma}(y_2)}} \le \delta^2$$

$$\sup_{\rho(y_1, y_2) < \delta} \frac{|\bar{V}_{\gamma}(y_1) - \bar{V}_{\gamma}(y_2)|^2}{\bar{V}_{\gamma}(y_1)\bar{V}_{\gamma}(y_2)} \le \delta^2$$

Hence Assumption E.1 is verified. Then based on (I.2), we have the weak convergence, following from Proposition E.1.

Proposition I.3. For all $F \in \{F_{\infty}, G_{\infty}\}$, F is continuously differentiable, whose density \dot{F} satisfies: there are C, c > 0 so that $\inf_{\tau} \inf_{|y-\phi(F,\tau)| < C} \dot{F}(y) > c$.

Then

$$\frac{\widehat{\mathsf{QE}}_{\infty}(\cdot) - \mathsf{QE}_{\infty}(\cdot)}{J_{NT}(\cdot)} \Rightarrow \mathbb{G}_{\mathsf{QE},\infty}(\cdot),$$

and

$$\frac{\widehat{\operatorname{QE}}_{\infty,II}^*(\cdot) - \widehat{\operatorname{QE}}_{\infty}(\cdot)}{J_{NT}(\cdot)} \Rightarrow^* \mathbb{G}_{\operatorname{QE},\infty}(\cdot),$$

Proof. Similar to the proof of Lemma G.1, for $F \in \{F_{\infty}, G_{\infty}\}$ and $\widehat{F} \in \{\widehat{F}_{\infty}, \widehat{G}_{\infty}\}$,

$$\phi(\widehat{F},\tau) - \phi(F,\tau) = \frac{-1}{\dot{F}(q(\tau))} \frac{1}{N} \sum_{i} \left[\frac{1}{\sqrt{T}} d_{\psi,i}(q(\tau)) + d_{\gamma,i}(q(\tau)) \right] + o_P(z(q(\tau))),$$

where $q(\tau) = \phi(F, \tau), z(y) = (NT)^{-1/2} + N^{-1/2} \mathsf{Var}_t(d_{\gamma,i}(y))^{1/2}$. This implies

$$\widehat{\mathsf{QE}}_{\infty}(\tau) - \mathsf{QE}_{\infty}(\tau) \quad = \quad \frac{1}{N} \sum_{i=1}^{N} \left[\frac{1}{\sqrt{T}} p_{\psi,i}^{\infty,II}(\tau) + p_{\gamma,i}^{\infty,II}(\tau) \right] + o_{P}(\frac{1}{\sqrt{NT}} + \mathsf{Var}(p_{\gamma,i}^{\infty,II}(\tau))),$$

From here, establishing the weak convergence can be done via applying Proposition E.1, where all conditions in Assumption E.1 are straightforward to verify.

The bootstrap convergence for $\widehat{\mathsf{QE}}^*_\infty(\tau) - \widehat{\mathsf{QE}}_\infty(\tau)$ follows from the same argument.

References

- DHAENE, G. and JOCHMANS, K. (2015). Split-panel jackknife estimation of fixed-effect models. *The Review of Economic Studies* **82** 991–1030.
- Okui, R. and Yanagi, T. (2019). Panel data analysis with heterogeneous dynamics. Journal of Econometrics 212 451–475.
- RILSTONE, P., SRIVASTAVA, V. K. and Ullah, A. (1996). The second-order bias and mean squared error of nonlinear estimators. *Journal of Econometrics* **75** 369–395.
- VAN DER VAART, A. and WELLNER, J. (1996). Weak convergence and empirical processes. The first edition ed. Springer.

DEPARTMENT OF ECONOMICS, BOSTON UNIVERSITY, BOSTON, MA *Email address*: ivanf@bu.edu

DEPARTMENT OF ECONOMICS, UNIVERSITY OF PENNSYLVANIA, PHILADELPHIA, PA $Email\ address$: waynegao@upenn.edu

DEPARTMENT OF ECONOMICS, RUTGERS UNIVERSITY, NEW BRUNSWICK, NJ 08901 Email address: yuan.liao@rutgers.edu

DEPARTMENT OF ECONOMICS, GEORGETOWN UNIVERSITY, Email address: fgw@georgetown.edu